MEDICAID REDESIGN AND EXPANSION TECHNICAL ASSISTANCE INITIATIVE

Final Report Key Findings and Recommendations (Webinar 5 of 5)

January 26, 2016, noon to 1 p.m. presented by

Agnew::Beck Consulting
Health Management Associates
Milliman, Inc.

A Few Reminders for Participants


- There will be time for participants' questions at the end
- Send questions to presenters via the chat box at right ->
- Can't hear us through your computer speakers?
 Use the listen-only teleconference:
 1 (855) 257-8693, code 199 9402 #
- A webinar recording will be available later at http://dhss.alaska.gov/healthyalaska


Today's Agenda

- Project status update and overview
- Final report highlights and actuarial findings
 - Roadmap for reform
 - Recommended package of reform initiatives
 - Other initiatives analyzed but not recommended
 - Potential expansion coverage models and recommendation
- Next steps
- Questions from participants

Project Status Update Final Reports Released January 22nd!







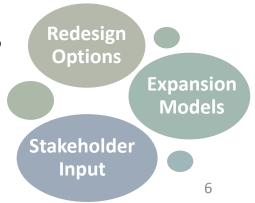
Healthy Alaska Plan • http://dhss.alaska.gov/healthyalaska

Project Overview: Deliverables

- 1. Environmental Assessment
- 2. Analysis of 5 to 10 Medicaid Reform Initiative Options
- 3. Analysis of 2 to 3 Alternative Models for the Expansion Population
- 4. Final Report with Recommended Package of Reforms

Broad Stakeholder Engagement

- Three Key Partner Meetings
 - Joint work sessions with DHSS and representatives from key partner organizations
- Six Sector Engagement Meetings
 - Alaska State Hospital & Nursing Home Association; Alaska Primary Care Association; Long Term Service & Supporters Providers; Alaska Behavioral Health Association; Physicians; Tribal Health Organizations; Change Agent Conference
- More than 30 public presentations
- Five Project Webinars



Key Partner Organizations

Redesign **Options Expansion Models**

Stakeholder Input

Alaska Association on Developmental Disabilities Alaska Primary Care Association

Alaska Behavioral Health Association

Alaska Commission on Aging

Alaska Dental Society

Alaska Geriatric Exchange Network (AGENet)

Alaska Legislature: House of Representatives

Alaska Legislature: State Senate

Alaska Mental Health Trust Authority

Alaska Native Health Board

Alaska Native Tribal Health Consortium

Alaska Nurse Practitioner Association

Alaska Nurses Association

Alaska Osteopathic Medical Association (invited)

Alaska PCA Association

Alaska Pharmacists Association

Alaska Psychological Association

Alaska State Hospital & Nursing Home Association

Alaska State Medical Association

American Academy of Family Physicians

American Academy of Pediatrics (invited)

American College of Physicians

American College of Emergency Physicians

Community Care Coalition

Governor's Office

Governor's Council on Disabilities and Special

Education

Lt. Governor's Office

Mat-Su Health Foundation

Statewide Independent Living Council of Alaska

Environmental Assessment: Models of Care

Current State

Primary Care Case Management

Patient Centered Medical Homes

Pealth Homes

Pre-paid Inpatient or Ambulatory Health Plans

Accountable Care Organizations

Full-risk Managed Care
Organizations

HIGH



Improvement Initiative

Iterative process for selecting reform initiatives, informed by stakeholders at each round.

Pilot Projects

C. Workgroups to

Support

Reform Efforts

5. Accountable Care Organizations Pilot: Shared

Medicaid Business Process Improvements

Define Appropriate Use of Telemedicine and Expand

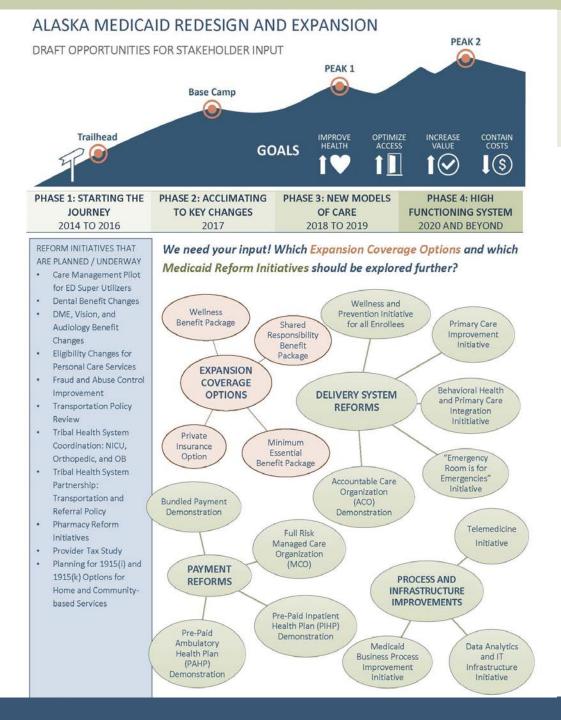
Ongoing Medicaid Redesign Key Partner Engagement

Savings/Losses Model

Utilization

Improvements

Building a
Roadmap
for Reform
through
Dialogue and
Analysis.



Alaska Medicaid Redesign: Approaches to Coordinated Care and Value-based Purchasing

MODELS OF CARE

FEATURES

Current State

· No performance- or

value-based payment

or quality metrics

Primary Care Case Management

· Primary care provider coordinates and monitors patient care

Patient Centered Medical Homes

 Provider teams deliver whole person, integrated **Health Homes**

 Serves patients with complex needs: behavioral health and chronic conditions Provider teams deliver whole person. integrated care and

coordinate community supports

Pre-paid Inpatient or **Ambulatory Health Plans**

 Risk-based contracts to provide a set of services to enrollees

Accountable Care Organizations

· Providers share accountability for care, health outcomes and costs for defined group of enrollees

Full-risk **Managed Care**

· State contracts with health plans for the delivery of services to Medicaid beneficiaries

PAYMENT MECHANISMS

Level of financial risk assumed by providers + quality monitoring and reporting LOW ·

HIGH

Fee For Service

Care Coordination (Per Member Per Month Fees)

Shared Savings

Shared Losses

Bundled Payments (Specific Episodes)

Partial or Global Capitated Payments





























ADDITIONAL PROGRAM FEATURES + **OPTIONS**

- · Private Coverage Option
- · Enrollee Contributions + Premiums
- · Waivers of Required Benefits
- · Wellness + Healthy Behavior Incentives

GOALS FOR ALASKA **MEDICAID REDESIGN**









Final Round of Analysis Included Actuarial Analysis by Milliman, Inc.

Actuarial analysis uses data analysis and statistical models based on national health care experience to make educated estimates about the impacts to health care costs that would result from program changes.

Final Report Outline

Executive Summary of Recommendations

- 1. Introduction + Roadmap for Reform
- Background (Environmental Assessment)
- 3. Recommended Reform Initiatives
 - A. Foundational Reforms
 - B. Pay for Value Pilots
 - C. Workgroups for Further Exploration
 - D. Reforms Explored but Not Recommended
- 4. Potential Expansion Coverage Models
- 5. Appendices: Reference Material

Final Report: Roadmap for Reform

Goals for Medicaid Redesign + Expansion

- 1. Improve enrollee health outcomes
- 2. Optimize access to care
- 3. Drive **increased value** (quality, efficiency, and effectiveness) in the delivery of services
- Provide cost containment in Alaska's Medicaid budget and general fund spending



Vision for Alaska Medicaid Redesign and Expansion

Preliminary Vision Statement

The Alaska Medicaid system provides whole person, quality care in a manner that is cost effective, culturally and regionally appropriate, and easy to navigate.

Vision for Alaska Medicaid Redesign and Expansion

Preliminary Guiding Principles

- Collaborate to transform the Medicaid system to deliver and pay for high value care
- Use Medicaid Expansion as a catalyst for change
- Deliver care through an integrated, well-designed system
- Promote self-care, healthy behaviors, and prevention
- Work with enrollees to improve their health and social conditions
- Connect providers and payers through technology and use data analytics to drive high value care
- Use telehealth to bring services to patients and allow flexibility for regions to meet needs in different ways

Alaska Medicaid Redesign: A Phased Journey to Peak Performance



Phase 1: Reforms
Underway
FY 2014-2016

Phase 2: Foundation for Transformation

FY 2017-2018

Phase 3: Towards
Paying for Value
FY 2019-2020

Phase 4: High
Functioning, High
Value System
Beyond FY 2020

Final Report: Recommended Package of Reforms

Final Report: Recommended Package of Reforms

A. Foundational System Reforms

- 1. Primary Care Improvement Initiative
- 2. Behavioral Health Access Initiative
- 3. Data Analytics + IT Infrastructure Initiative
- B. Paying for Value,Pilot Projects
- 4. Emergency Care Pilot Initiative
- 5. Accountable Care Organizations Pilot: Shared Savings/Losses Model

C. Workgroups to
Support
Reform Efforts

- Define Appropriate Use of Telemedicine and Expand Utilization
- 2. Medicaid Business Process Improvements
- 3. Ongoing Medicaid Redesign Key Partner Engagement

Reform Initiatives Considered but Not Recommended

Full Risk Managed Care Administered by a Managed Care Organization	Analyzed But Not Recommended
Dementia Care Access Initiative	Moved to Separate Project
Bundled Payment Demonstration	Not Prioritized for Analysis
Pre-Paid Ambulatory and Inpatient Health Plans	Not Prioritized for Analysis
Health Savings Accounts	Not Prioritized for Analysis

Summary of Actuarial Results for Reform Initiatives

MEDICAID REDESIGN INITIATIVES: NET PROGRAM INITIATIVE COSTS (SAVINGS) TO ALASKA * VALUES IN SMILLIONS

17(1010 Ht 9)(11121010)					
INITIATIVE	FY17	FY18	FY19	FY20	FY21
Baseline	\$490.2	\$521.2	\$549.3	\$589.6	\$626.3
Initiative 1: Primary Care Improvement	\$2.4	\$5.0	\$0.5	(\$0.8)	(\$2.4)
Initiative 2: Behavioral Health Access	\$0.0	\$1.7	\$3.6	\$5.3	\$7.2
Initiative 4: Emergency Room	(\$1.3)	(\$2.7)	(\$3.4)	(\$4.1)	(\$4.8)
Initiative 5: Accountable Care Organization	\$0.0	\$0.0	(\$1.0)	(\$2.0)	(\$4.2)
Workgroup 1: Telemedicine	\$0.0	(\$2.6)	(\$5.8)	(\$9.4)	(\$13.2)
Initiative 6: Full-Risk Managed Care Organization	\$0.0	\$0.0	\$0.0	\$7.2	\$7.6

^{*} Excludes pharmacy rebates and DHSS administrative expenses. Excludes savings from cost reductions in other state programs. Initiatives are not mutually exclusive; therefore, the fiscal implementation of all, or a subset, of the initiatives will not equal the sum of these estimates.

Analysis of Reform Initiatives

- Each initiative includes:
 - Description and key features of the initiative
 - Considerations for special populations, if any
 - Actuarial analysis of projected costs and savings
 - Experience of other states
 - Potential challenges for implementation
 - Proposed timeline and phases

Recommended Package of Reforms

- Initiative 1: Primary Care Improvement
 - Every enrollee assigned to a primary care or behavioral health provider who coordinates care.
 - Health Risk Assessments identify enrollees with higher health needs and risks.
 - Health Homes and other enhanced care management programs are provided to those with higher needs.
 - Contract with Administrative Services Organization to perform key support functions.

Actuarial Results: Primary Care Improvement Initiative

MEDICAID REDESIGN INITIATIVES: PRIMARY CARE IMPROVEMENT INITIATIVE (VALUES IN \$MILLIONS)*							
SERVICE CATEGORY	FY17	FY18	FY19	FY20	FY21		
Facility Inpatient	(\$0.4)	(\$1.6)	(\$9.8)	(\$10.8)	(\$11.8)		
Facility Outpatient	(\$0.9)	(\$3.4)	(\$10.0)	(\$12.4)	(\$15.2)		
Professional	(\$0.2)	(\$0.9)	(\$4.6)	(\$5.0)	(\$5.4)		
Pharmacy Drugs	(\$0.2)	(\$1.1)	(\$4.4)	(\$5.7)	(\$7.2)		
PCCM Fee	\$1.1	\$3.1	\$4.6	\$4.7	\$4.7		
Capitation	\$0.0	\$0.0	\$0.0	\$0.0	\$0.0		
Other	(\$0.0)	(\$0.1)	(\$0.5)	(\$0.6)	(\$0.7)		
TOTAL CHANGE IN MEDICAL COST	(\$0.7)	(\$4.0)	(\$24.6)	(\$29.8)	(\$35.5)		
ASO Fees	\$7.0	\$17.5	\$26.2	\$27.7	\$29.2		
TOTAL EXPENDITURE CHANGE	\$6.3	\$13.5	\$1.5	(\$2.2)	(\$6.3)		
After Shared Savings	\$6.3	\$13.5	\$1.5	(\$2.2)	(\$6.3)		
FMAP Share	\$3.9	\$8.4	\$1.0	(\$1.4)	(\$3.8)		
NET ALASKA COST (SAVINGS)	\$2.4	\$5.0	\$0.5	(\$0.8)	(\$2.4)		

^{*} Excludes pharmacy rebates and DHSS administrative expenses. Excludes savings from cost reductions in other state programs. Initiatives are not mutually exclusive; therefore, the fiscal implementation of all, or a subset, of the initiatives will not equal the sum of these estimates.

Recommended Package of Reforms

- Initiative 2: Behavioral Health Access
 - Establish new standards of care to support expanded delivery of substance use and mental health services.
 - Remove the grantee requirement to bill Medicaid.
 - Allow a broader range of licensed and credentialed behavioral health providers to bill Medicaid.
 - Seek a federal waiver of the IMD exclusion for residential substance use treatment services.
 - Address gaps in the crisis response system.
 - Contract with an Administrative Services Organization to perform key support functions.

Actuarial Results: Behavioral Health Access Initiative

MEDICAID REDESIGN INITIATIVES: BEHAVIORAL HEALTH ACCESS INITIATIVE VALUES IN \$MILLIONS*								
SERVICE CATEGORY	FY17	FY18	FY19	FY20	FY21			
Facility Inpatient	\$0.0	(\$0.2)	(\$0.5)	(\$0.9)	(\$1.5)			
Facility Outpatient	\$0.0	\$0.0	\$0.1	\$0.1	\$0.2			
Professional	\$0.0	\$1.2	\$5.0	\$9.4	\$14.3			
Pharmacy Drugs	\$0.0	\$0.0	\$0.1	\$0.1	\$0.2			
PCCM Fee	\$0.0	\$0.0	\$0.0	\$0.0	\$0.0			
Capitation	\$0.0	\$0.0	\$0.0	\$0.0	\$0.0			
Other	\$0.0	\$0.0	\$0.0	\$0.0	\$0.0			
TOTAL CHANGE IN MEDICAL COST	\$0.0	\$1.1	\$4.6	\$8.7	\$13.2			
ASO Fees	\$0.0	\$3.5	\$5.3	\$5.5	\$5.8			
TOTAL EXPENDITURE CHANGE	\$0.0	\$4.6	\$9.9	\$14.2	\$19.1			
After Shared Savings	\$0.0	\$4.6	\$9.9	\$14.2	\$19.1			
FMAP Share	\$0.0	\$2.9	\$6.3	\$8.9	\$11.8			
NET ALASKA COST (SAVINGS)	\$0.0	\$1.7	\$3.6	\$5.3	\$7.2			

^{*} Excludes pharmacy rebates and DHSS administrative expenses. Excludes savings from cost reductions in other state programs. Initiatives are not mutually exclusive; therefore, the fiscal implementation of all, or a subset, of the initiatives will not equal the sum of these estimates.

Recommended Package of Reforms

- Initiative 3: Data Analytics + IT Infrastructure
 - Securely collect and share health information among providers and analyze health data to improve outcomes and decrease costs.
 - Use Alaska's Health Information Exchange to connect hospitals, Emergency Departments and providers, and integrate the Prescription Drug Monitoring Program database.
 - Contract with an advanced data analytics firm to support value-based care.

Recommended Package of Reforms

- Initiative 4: Emergency Care
 - A private-public partnership.
 - Emergency Departments would use best practices and Alaska's Health Information Exchange to
 - Share necessary Medicaid enrollee patient data to improve patient care,
 - Reduce preventable Emergency Department use,
 - Facilitate follow up with primary care and behavioral health providers, and
 - Improve prescription monitoring to reduce opioid misuse.
 - Shared savings to incentivize value-based care.

Actuarial Results: Emergency Care Initiative

MEDICAID REDESIGN INITIATIVES: EMERGENCY CARE INITIATIVE VALUES IN \$MILLIONS*								
SERVICE CATEGORY	FY17	FY18	FY19	FY20	FY21			
Facility Inpatient	\$0.0	\$0.0	\$0.0	\$0.0	\$0.0			
Facility Outpatient	(\$4.6)	(\$9.7)	(\$12.4)	(\$14.6)	(\$17.1)			
Professional	(\$0.5)	(\$0.8)	(\$0.8)	(\$0.9)	(\$1.1)			
Pharmacy Drugs	\$0.0	\$0.0	\$0.0	\$0.0	\$0.0			
PCCM Fee	\$0.0	\$0.0	\$0.0	\$0.0	\$0.0			
Capitation	\$0.0	\$0.0	\$0.0	\$0.0	\$0.0			
Other	\$0.0	\$0.0	\$0.0	\$0.0	\$0.0			
TOTAL MEDICAL COST	(\$5.0)	(\$10.5)	(\$13.1)	(\$15.5)	(\$18.2)			
ASO Fees	\$0.0	\$0.0	\$0.0	\$0.0	\$0.0			
TOTAL EXPENDITURE CHANGE	(\$5.0)	(\$10.5)	(\$13.1)	(\$15.5)	(\$18.2)			
After Shared Savings	(\$3.5)	(\$7.3)	(\$9.2)	(\$10.9)	(\$12.7)			
FMAP Share	(\$2.2)	(\$4.7)	(\$5.8)	(\$6.8)	(\$7.9)			
NET ALASKA COST (SAVINGS)	(\$1.3)	(\$2.7)	(\$3.4)	(\$4.1)	(\$4.8)			

^{*} Excludes pharmacy rebates and DHSS administrative expenses. Excludes savings from cost reductions in other state programs. Initiatives are not mutually exclusive; therefore, the fiscal implementation of all, or a subset, of the initiatives will not equal the sum of these estimates.

Recommended Package of Reforms

- Initiative 5: Accountable Care Organizations
 Pilot
 - Pilot value-based payments in regions by contracting with groups of providers who form Accountable Care Organizations.
 - Use a shared savings approach, with shared losses in later years, to promote service delivery changes that incentivize high quality care and cost containment.

Actuarial Results: Accountable Care Organizations Pilot Initiative

MEDICAID REDESIGN INITIATIVES: ACCOUNTABLE CARE ORGANIZATIONS								
VALUES IN \$MILLIONS*								
SERVICE CATEGORY	FY17	FY18	FY19	FY20	FY21			
Facility Inpatient	\$0.0	\$0.0	(\$0.9)	(\$1.8)	(\$3.6)			
Facility Outpatient	\$0.0	\$0.0	(\$1.8)	(\$3.2)	(\$6.8)			
Professional	\$0.0	\$0.0	(\$0.9)	(\$2.2)	(\$4.5)			
Pharmacy Drugs	\$0.0	\$0.0	(\$0.7)	(\$1.6)	(\$3.4)			
PCCM Fee	\$0.0	\$0.0	\$0.0	\$0.0	\$0.0			
Capitation	\$0.0	\$0.0	\$0.0	\$0.0	\$0.0			
Other	\$0.0	\$0.0	(\$0.1)	(\$0.2)	(\$0.3)			
TOTAL MEDICAL COST	\$0.0	\$0.0	(\$4.5)	(\$8.9)	(\$18.6)			
ASO Fees	\$0.0	\$0.0	\$0.0	\$0.0	\$0.0			
TOTAL EXPENDITURE CHANGE	\$0.0	\$0.0	(\$4.5)	(\$8.9)	(\$18.6)			
After Shared Savings	\$0.0	\$0.0	(\$2.7)	(\$5.3)	(\$11.2)			
FMAP Share	\$0.0	\$0.0	(\$1.7)	(\$3.3)	(\$6.9)			
NET ALASKA COST (SAVINGS)	\$0.0	\$0.0	(\$1.0)	(\$2.0)	(\$4.2)			

^{*} Excludes pharmacy rebates and DHSS administrative expenses. Excludes savings from cost reductions in other state programs. Initiatives are not mutually exclusive; therefore, the fiscal implementation of all, or a subset, of the initiatives will not equal the sum of these estimates.

Recommended Package of Reforms

- Form workgroups to guide:
 - Expansion of Telemedicine,
 - Medicaid Business Process Improvements, and
 - Ongoing Medicaid Redesign

Actuarial Results: Potential Savings from a Telemedicine Initiative

MEDICAID REDESIGN INITIATIVES: TELEMEDICINE VALUES IN \$MILLIONS*							
SERVICE CATEGORY	FY17	FY18	FY19	FY20	FY21		
Facility Inpatient	\$0.0	(\$0.5)	(\$1.0)	(\$1.5)	(\$2.0)		
Facility Outpatient	\$0.0	(\$2.2)	(\$4.5)	(\$7.2)	(\$10.1)		
Professional	\$0.0	(\$8.7)	(\$18.1)	(\$28.2)	(\$37.5)		
Pharmacy Drugs	\$0.0	\$4.2	\$7.8	\$12.0	\$15.0		
PCCM Fee	\$0.0	\$0.0	\$0.0	\$0.0	\$0.0		
Capitation	\$0.0	\$0.0	\$0.0	\$0.0	\$0.0		
Other	\$0.0	(\$0.0)	(\$0.1)	(\$0.1)	(\$0.1)		
TOTAL MEDICAL COST	\$0.0	(\$7.1)	(\$15.9)	(\$25.0)	(\$34.8)		
ASO Fees	\$0.0	\$0.0	\$0.0	\$0.0	\$0.0		
TOTAL EXPENDITURE CHANGE	\$0.0	(\$7.1)	(\$15.9)	(\$25.0)	(\$34.8)		
After Shared Savings	\$0.0	(\$7.1)	(\$15.9)	(\$25.0)	(\$34.8)		
FMAP Share	\$0.0	(\$4.5)	(\$10.1)	(\$15.7)	(\$21.6)		
NET ALASKA COST (SAVINGS)	\$0.0	(\$2.6)	(\$5.8)	(\$9.4)	(\$13.2)		

^{*} Excludes pharmacy rebates and DHSS administrative expenses. Excludes savings from cost reductions in other state programs. Initiatives are not mutually exclusive; therefore, the fiscal implementation of all, or a subset, of the initiatives will not equal the sum of these estimates.

Alternative Coverage Models for Expansion Population

Option 1: Current Medicaid Benefit Package

Recommended

Option 2: Alternative Benefit Package based on Qualified Health Plan

Administered by Medicaid

Not Recommended

Option 3: Private Coverage Option based on Qualified Health Plan

Administered by private insurer

Not Recommended

Actuarial Results for Alternative Expansion Coverage Models

COMPARISON OF ALTERNATIVE EXPANSION COVERAGE OPTIONS*									
	FY17	FY18	FY19	FY20	FY21				
EXPANSION OPTION 1: CURRENT ALTERNATIVE BENEFIT PACKAGE									
Total Cost	\$184,161,000	\$219,234,000	\$229,743,000	\$240,876,000	\$252,634,000				
Federal Cost	\$179,294,000	\$207,471,000	\$215,331,000	\$221,394,000	\$228,761,000				
State Cost	\$4,867,000	\$11,763,000	\$14,412,000	\$19,482,000	\$23,873,000				
EXPANSION OPTION 2: ALTER	NATIVE BENEFIT	Γ PLAN BASED O	N A QUALIFIED I	HEALTH PLAN					
Change in Total Cost	(\$11,513,000)	(\$13,403,000)	(\$13,722,000)	(\$14,045,000)	(\$14,368,000)				
Change in Federal Cost	(\$11,595,000)	(\$13,077,000)	(\$13,255,000)	(\$13,279,000)	(\$13,365,000)				
Change in State Cost	\$82,000	(\$326,000)	(\$467,000)	(\$766,000)	(\$1,003,000)				
EXPANSION OPTION 3: PRIVATE OPTION BASED ON A QUALIFIED HEALTH PLAN									
Change in Total Cost	\$57,586,000	\$72,434,000	\$79,998,000	\$88,186,000	\$97,037,000				
Change in Federal Cost	\$0	\$0	\$0	\$0	\$0				
Change in State Cost	\$57,586,000	\$72,434,000	\$79,998,000	\$88,186,000	\$97,037,000				

^{*} Excludes impact of pharmacy rebates and third party recoveries. Excludes savings from Medicaid Reform Initiatives. Excludes savings from cost reductions in other state programs.

Actuarial Results: Expansion Option 1 Current Alternative Benefit Package

EXPANSION OPTION 1: CURRENT ALTERNATIVE BENEFIT PACKAGE*									
	FY17	FY18	FY19	FY20	FY21				
Newly Eligible Adults	41,980	42,050	42,120	42,190	42,260				
Take-Up Rate	55.4%	63.0%	63.0%	63.0%	63.0%				
New Enrollees	23,273	26,492	26,535	26,580	26,623				
COST PER ENROLLEE	\$7,913	\$8,275	\$8,658	\$9,062	\$9,489				
Medical	\$7,854	\$8,213	\$8,593	\$8,994	\$9,418				
Admin	\$59	\$62	\$65	\$68	\$71				
TOTAL COST	\$184,161,000	\$219,234,000	\$229,743,000	\$240,876,000	\$252,634,000				
Federal Cost	\$179,294,000	\$207,471,000	\$215,331,000	\$221,394,000	\$228,761,000				
STATE COST	\$4,867,000	\$11,763,000	\$14,412,000	\$19,482,000	\$23,873,000				

^{*} Excludes impact of pharmacy rebates and third party recoveries. Excludes savings from Medicaid Reform Initiatives. Excludes savings from cost reductions in other state programs.

Actuarial Results: Expansion Option 2 Qualified Health Plan Package

EXPANSION OPTION 2: ALTERNATIVE BENEFIT PLAN (ABP) BASED ON QUALIFIED HEALTH PLAN (QHP)**								
	FY17	FY18	FY19	FY20	FY21			
Newly Eligible Adults	41,980	42,050	42,120	42,190	42,260			
Take-Up Rate	55.4%	63.0%	63.0%	63.0%	63.0%			
New Enrollees	23,273	26,492	26,535	26,580	26,623			
COST PER ENROLLEE	\$7,418	\$7,770	\$8,141	\$8,534	\$8,950			
Medical	\$7,326	\$7,672	\$8,039	\$8,427	\$8,838			
Admin	\$93	\$97	\$102	\$107	\$112			
TOTAL COST	\$172,648,000	\$205,831,000	\$216,021,000	\$226,831,000	\$238,266,000			
Federal Cost	\$167,699,000	\$194,394,000	\$202,076,000	\$208,115,000	\$215,396,000			
STATE COST	\$4,949,000	\$11,437,000	\$13,945,000	\$18,716,000	\$22,870,000			
COMPARISON TO EXPAN	ISION OPTION 1							
CHANGE IN TOTAL COST	(\$11,513,000)	(\$13,403,000)	(\$13,722,000)	(\$14,045,000)	(\$14,368,000)			
Change in Federal Cost	(\$11,595,000)	(\$13,077,000)	(\$13,255,000)	(\$13,279,000)	(\$13,365,000)			
CHANGE IN STATE COST	\$82,000	(\$326,000)	(\$467,000)	(\$766,000)	(\$1,003,000)			

^{*} Excludes impact of pharmacy rebates and third party recoveries. Excludes savings from Medicaid Reform Initiatives. Excludes savings from cost reductions in other state programs.

Actuarial Results: Expansion Option 2 Private Coverage Option

EXPANSION OPTION 3: PRIVATE OPTION BASED ON A QUALIFIED HEALTH PLAN (QHP)***									
	FY17	FY18	FY19	FY20	FY21				
Newly Eligible Adults	41,980	42,050	42,120	42,190	42,260				
Take-Up Rate	55.4%	63.0%	63.0%	63.0%	63.0%				
New Enrollees	23,273	26,492	26,535	26,580	26,623				
COST PER ENROLLEE	\$10,387	\$11,010	\$11,673	\$12,380	\$13,134				
Medical	\$10,288	\$10,904	\$11,561	\$12,262	\$13,009				
Admin	\$99	\$105	\$112	\$118	\$126				
TOTAL COST	\$241,747,000	\$291,668,000	\$309,741,000	\$329,062,000	\$349,671,000				
Federal Cost	\$179,294,000	\$207,471,000	\$215,331,000	\$221,394,000	\$228,761,000				
STATE COST	\$62,453,000	\$84,197,000	\$94,410,000	\$107,668,000	\$120,910,000				
COMPARISON TO EXPANSION OPTION 1									
CHANGE IN TOTAL COST	\$57,586,000	\$72,434,000	\$79,998,000	\$88,186,000	\$97,037,000				
Change in Federal Cost	\$0	\$0	\$0	\$0	\$0				
CHANGE IN STATE COST	\$57,586,000	\$72,434,000	\$79,998,000	\$88,186,000	\$97,037,000				

^{*} Excludes impact of pharmacy rebates and third party recoveries. Excludes savings from Medicaid Reform Initiatives. Excludes savings from cost reductions in other state programs.

Caveats

Limitations

This analysis is intended for use by DHSS in support of Medicaid program evaluation. Any user of the data must possess a certain level of expertise in actuarial science and health care modeling so as not to misinterpret data presented.

Milliman makes no representations or warranties regarding the contents of this presentation to third parties. Similarly, third parties are instructed that they are to place no reliance upon this analysis prepared for DHSS by Milliman that would result in the creation of any duty or liability under any theory of law by Milliman or its employees to third parties. Other parties receiving this report must rely upon their own experts in drawing conclusions about the individual insurance market rates, assumptions and trends. It is the responsibility of any insurance carrier to establish required revenue levels appropriate for their risk, management and contractual obligations for the prospective population.

Caveats

Limitations (cont.d)

This analysis has relied extensively on data provided by the State of Alaska, including population surveys, and claims data of the Medicaid population. Errors in data reporting may flow through analysis, and as such would impact the results.

Actual results will vary from our projections for many reasons, including differences from assumptions regarding future enrollment within the Alaska Medicaid Program, the relative morbidity of the uninsured population, cost and utilization trends, as well as other random and non-random factors. Experience should continue to be monitored on a regular basis, with modifications to the program as necessary.

Actuarial Statement of Qualification

Guidelines issued by the American Academy of Actuaries require actuaries to include their professional qualifications in all actuarial communications. Susan Pantely is a member of the American Academy of Actuaries, and meet the qualification standards for performing this analysis. This presentation includes high level findings. A complete written report has been provided to the DHSS for Medicaid program evaluation.

Next Steps

- DHSS to review consultant team recommendations and actuarial analysis
- DHSS to release planned next steps on January 29th
- DHSS and consultant team to present to the legislature on February 11th and 12th

Participant Questions

Please type your question in the chat box. If you'd like a specific person to answer, please indicate their name or organization.

If we are not able to address your question in this session or need to find more information in order to answer it, we will prepare a written response and share it back with the webinar recording.

Ways to Stay Informed

DHSS Healthy Alaska Plan

http://dhss.alaska.gov/healthyalaska

E-mail <u>medicaid.redesign@alaska.gov</u>

Sign up for the DHSS Medicaid Redesign listserv

https://public.govdelivery.com/accounts/AKDHSS/subs
criber/new?topic_id=7

Thank You!

Please contact us at medicaid.redesign@alaska.gov with questions, feedback or a request for a presentation to your organization.

The consultant team's final report, presentations and other materials are available at http://dhss.alaska.gov/healthyalaska