# Alaska Arthritis and Osteoporosis Plan



A Public Health Approach

# Alaska Arthritis and Osteoporosis Plan

A Public Health Approach

Tony Knowles Governor State of Alaska

Jay Livey
Commissioner
Department of Health and Social Services

Karen Pearson
Director

Division of Public Health





## Prepared by:

Paige Lucas Arthritis Prevention and Control Program Section of Epidemiology Alaska Division of Public Health 3601 C Street, Ste 540 Anchorage, AK 99503

A copy of this plan is also available on our website at:

www.epi.hss.state.ak.us

The following organizations endorse the Alaska Arthritis and Osteoporosis Plan:

Alaska Health Fair, Inc.

http://www.healthfair.ak.org

**Alaska Physical Therapy Association** 

Alaska Occupational Therapy Association

http://www.akota.org

**Alaska Primary Care Association** 

http://www.alaskapca.org

Alaska State Hospital and Nursing Home Association

http://www.ashnha.com

Arthritis Foundation, Washington/Alaska Chapter

http://www.arthritis.org

Lupus Foundation of America Alaska Chapter, Inc.

http://www.lupus.org

Report finalized June 2002.

This publication was supported by Grant/Cooperative Agreement Number 99038 from The Centers for Disease Control and Prevention (CDC). Its contents are solely the responsibility of the authors and do not necessarily represent the official views of the CDC.

## Acknowledgments

Thanks to the following people for their contributions to this plan and for their dedication to reducing the impact of arthritis and osteoporosis in Alaska.

Marlene Adams\*

Committee Member

**Karen Atherton** 

PRO-West

Teresa Bower\*

Arthritis Foundation, WA/AK Chapter

**Phillis Brewton** 

AARP Alaska

**Joey Caterinichio** 

Merck

Cole Carson\*

Physical Therapist

Pamela Conrad-Michaels\*

Providence Pediatric Sub-Speciality

Clinic

**Jane Demmert** 

Alaska Commission on Aging

John Dittmann\*

AARP Alaska

Cathy Franciol\*

Fairbanks Memorial Hospital

Julie Feero

Section of Epidemiology

Richard Garner, MD\*

Anchorage Fracture and Orthopedic

Clinic

**Coleen Greenshields** 

Section of Epidemiology

Lisa Hall

Section of Epidemiology

Pam Helms\*

Access Alaska

Michelle Holloway\*

Pro-West

Paige Lucas\*

Section of Epidemiology

John McGilvray, PharmD.\*

Pharmacist

**Elaine McKenzie** 

Section of Nursing

Mary Miller\*

Alaska Commission on Aging

**Lon Hettich\*** 

Pharmacist

John Middaugh, MD\*

Section of Epidemiology

Gerald Morris, MD\*

Rheumatologist

Terri Olson\*

UAA School of Nursing

Patty Owen\*

Community Health &EMS

Diane Peck\*

Maternal, Child & Family Health

**Judy Sberna** 

Section of Epidemiology

Karen Smith\*

Arthritis Foundation, WA/AK Chapter

Dorothy Stella\*

Fairbanks Regional Public Health Center

David Templin, MD\*

Rheumatologist

Anna Tillman\*

Lupus Foundation of America, AK Chapter

Charles J. Utermohle

Section of Epidemiology

Barbara Wade\*

Arthritis Foundation, WA/AK Chapter

## Kay Lynn Walz

Wyeth-Ayerst Pharmaceuticals

## Janet Widmyer\*

KIC Tribal Health Clinic

## **Debbie Wiegele**

Section of Epidemiology

## Jay Wilcox

Pfizer Inc.

## **Bruce Yamamoto**

Wyeth-Ayerst Pharmaceuticals

	Table of Contents
Tables and Figures	vi
Executive Summary	vii
Introduction	1
What is Arthritis?	1
What is Osteoporosis?	2
Arthritis in the United States and Alaska Female/Male Age Ancestry/Race Weight/Physical Activity	2 3 4 5
Joint Injury	7
Osteoporosis in the United States and Alaska	8
Why Address Both Arthritis and Osteoporosis in this Plan?	9
Identified Needs and Existing Resources in Alaska Programs Data Partners Access for Rural Alaskans Provider Awareness/Education Public Awareness/Education Health Systems Community/Environment	9 9 11 11 12 12 12 13 14
Alaska Arthritis Program and Arthritis Advisory Group	15
Mission	15
Outcome Objectives	15
Goals and Strategies	17
Appendix A – Activity Timeline	21
Appendix B – Glossary of Key Words	33
References	37
Abbreviations	41

## Tables and Figures

Tables		
Table 1	Percentage of Alaskan adults reporting doctor-diagnosed arthritis by race/ethnicity, 2000 BRFSS	8
Table 2	Prevalence rate of rheumatoid arthritis among adults ≥20 in select Alaska Native populations	9
Table 3	Risk factors for osteoporotic fractures	11
Figures		
Figure 1	Percentage of Alaskan adults reporting doctor-diagnosed arthritis compared to 35 other states, by sex, 2000 Alaska BRFSS	7
Figure 2	Percentage of Alaskan adults reporting doctor-diagnosed arthritis by age group, 2000 Alaska BRFSS	7
Figure 3	Overweight and inactivity status reported among adult Alaskans with and	

10

without doctor-diagnosed arthritis, 2000 Alaska BRFSS

## **Impact of Arthritis and Osteoporosis**

Arthritis and osteoporosis are serious chronic conditions that deeply affect the lives of many people in Alaska. The prevalence of arthritis in Alaska's 1990 overall population was estimated to be 10% or 54,000 people. Of those, approximately 8,000 were estimated to have some sort of activity limitation because of arthritis. This estimate was the lowest of any state in the United States, because Alaska's population of people over the age of 65 was, and continues to be, smaller than other states. However, the results of a nationally standardized survey in the year 2000 showed similar percentages of people that reported having chronic joint symptoms or doctor-diagnosed arthritis in Alaska compared to the other 35 states.



Of the people in the 2000 Alaska Behavioral Risk Factor Surveillance System (BRFSS) who reported having a doctor's diagnosis of arthritis, there were an equal number of women and men affected (50.6% were women and 49.4% were men). This is vastly different than the 35 other states where 61.5% were women and 38.5% were men. Arthritis prevalence increases with age. While Alaska's population is younger than most other states, the proportion of Alaskans aged 65 and older has increased faster than in any other state, and this segment of the population will have pronounced growth in the coming decades.

The 2000 Alaska BRFSS telephone survey showed that the percentage of people who report doctor-diagnosed arthritis was similar between Alaska Natives and whites (the sample sizes of other racial categories were too small to provide reliable estimates). U.S. prevalence estimates show similar rates between African American, American Indian, Eskimo and Aleut, and white populations, with lower rates among Asian and Pacific Islander populations.

Being overweight or obese increases the likelihood that a person will develop osteoarthritis, especially in weight-bearing joints such as the hips and knees. According to 2000 Alaska BRFSS data, 59% of Alaskan adults reported being overweight or obese, an alarming increase since 1991 when 49% reported being overweight or obese. Regular physical activity maintains muscle strength and joint health, but 20% of the 2000 Alaska BRFSS respondents and 29% of respondents with doctor-diagnosed arthritis reported no leisure time physical activity.

Arthritis, particularly osteoarthritis, may develop in joints that have been injured. Joint injury can occur at work or at home, in physical labor, in sports, or in daily activities. Three of Alaska's important industries, logging, commercial fishing (both harvesting fish and fish processing), and transportation, are industries that have high incidences of occupational injury.



Osteoporosis affects an estimated 5 to 8 million people in the United States, affecting 13% to 18% of women over the age of 50 and 3% to 6% of men in the same age group. Applying these national estimates to Alaska's 2000 population, approximately 15,000 Alaskans aged 50 and older have osteoporosis. Osteoporosis is more prevalent among women, and prevalence also increases with age.

## **Mission**

The Alaska Arthritis Program was established in September 1999 by a Cooperative Agreement between the Centers for Disease Control and Prevention (CDC) and the State of Alaska. The Arthritis Program receives direction and support from the Alaska Arthritis Advisory Group. This group first met in September 2000 and helped develop this Alaska Arthritis and Osteoporosis Plan. This document outlines strategies to decrease the impact of arthritis and osteoporosis in Alaska.



The mission of the Alaska Arthritis Advisory Group is to improve the lives of Alaskans through partnerships in public education, prevention, early diagnosis, and management of arthritis and related diseases.

## **Goals and Strategies**

Goal 1 – Improve the quality of life for Alaskans living with arthritis and osteoporosis.

- Develop and maintain a registry of arthritis medication resources for health care providers and people with arthritis.
- Increase the number of Alaskans participating in exercise or self-management programs to reduce arthritis symptoms.
- Develop an Alaska arthritis and osteoporosis resource guide.
- Organize a support and education group for people with arthritis who lead physically active lifestyles in the Anchorage area.
- Develop a strategic plan for creating an "Arthritis and Osteoporosis Resource Center."
- Establish an Arthritis Medication Support Program.
- Distribute information about osteoporosis and fracture prevention to agencies and organizations that serve older Alaskans.
- Increase the number of risk assessments for osteoporosis and falls in assisted living facilities.

**Goal 2** – Promote collaboration among health providers, community organizations, government agencies, and professional organizations.

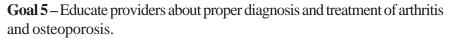
- Link all organizations represented in the Advisory Group on web pages.
- Share model programs throughout the state.
- Explore legislative approaches to improve the environment in Alaska for people with or at risk for arthritis and osteoporosis and develop priorities for local and state policy/legislation development.
- Establish an Arthritis Speakers Bureau.

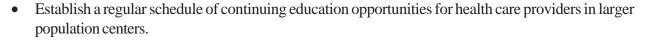
Goal 3 – Increase the public's awareness and knowledge of arthritis and osteoporosis and the importance of early diagnosis.

- Distribute education materials as widely as possible.
- Conduct a health communication campaign using appropriate channels to increase awareness.
- Promote use of newly developed arthritis and osteoporosis learning stations at health fairs.

**Goal 4** – Improve health care providers' communication with clients about self-management techniques and available resources.

 Increase health care providers' awareness of arthritis and osteoporosis resources.





• Explore other ways to deliver continuing education to providers, especially to those in rural settings.

**Goal 6** – Monitor the impact of arthritis and osteoporosis in Alaska over time using as many reliable data sources as possible.

- Ensure standard and consistent use of data terms.
- Monitor the quality of life for Alaskans with arthritis and osteoporosis.
- Monitor the prevalence of risk factors for arthritis and osteoporosis.
- Develop current and future estimates of arthritis and osteoporosis prevalence in Alaska.
- Estimate the costs associated with arthritis and osteoporosis.





## Introduction

The Alaska Arthritis Advisory Group and the Alaska Arthritis Program, Section of Epidemiology, Alaska Department of Health and Social Services, are proud to present the *Alaska Arthritis and Osteoporosis Plan: a Public Health Approach*. This document outlines strategies to decrease the impact of arthritis and osteoporosis in Alaska.

In 1999 the Arthritis Foundation, the Association of State and Territorial Health Officials, and the Centers for Disease Control and Prevention collaborated to develop a public health approach to arthritis. The resulting document, the *National Arthritis Action Plan*, provides nationwide goals and strategies to lessen the burden of arthritis. One outcome of the national plan was the availability of federal funds to create state arthritis programs. The Alaska Arthritis Program was established in September 1999 by a cooperative agreement between the Centers for Disease Control and Prevention (CDC) and the State of Alaska. In September of 2000, the Arthritis Advisory Group was formed to direct and support the state program, and this group developed the structure and content of the *Alaska Arthritis and Osteoporosis Plan*.

## What is Arthritis?

Arthritis is a term that is associated with over 100 different diseases or conditions that can cause swelling, pain, and loss of motion in or around joints.

Osteoarthritis, also known as degenerative joint disease, is by far the most common type of arthritis. Osteoarthritis is caused by damage to cartilage in the joint: the damage can be a result of an injury or repetitive use. Bony spurs may form on the bone ends around the joint. It most often affects the hands, feet, knees, and hips.<sup>1</sup>

## **Arthritis: the warning signs**

A person with the following symptoms in or around a joint for more than two weeks should see a doctor.

- Pain
- Stiffness
- Swelling (sometimes)
- Difficulty moving a joint

Source: Arthritis Foundation

Rheumatoid arthritis usually affects more than one joint,

causing inflammation (swelling) in the lining of joints, which can result in chronic pain and loss of movement. It often affects joints in the hands, wrists, shoulders, hips, knees, and feet. Rheumatoid arthritis can also cause inflammation in the linings of the body's internal organs. Rheumatoid arthritis is an autoimmune response in which the body's defense system attacks joint tissue, causing inflammation and joint damage. However, the cause of this autoimmune disease is unknown.<sup>2</sup>

**Fibromyalgia** is considered by many to be a type of arthritis. It affects muscles, ligaments and tendons (fibers that connect bones to bones, and muscles to bones, respectively). Fibromyalgia is a rheumatic disease but affects muscles and soft tissues instead of joints. Diagnosis of fibromylagia is difficult: currently there are no established criteria for making a diagnosis. The cause of fibromyalgia is unknown.<sup>3</sup>



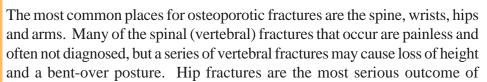
**Lupus** (systemic lupus erythematosus or SLE) is another autoimmune disease that affects joints, muscles and internal organs. It can affect different organs and systems, such as the central nervous system, the heart, lungs, kidneys, muscles, and joints. The disease ranges from mild to severe and is characterized by periods of "flares" with weight loss, fever, fatigue, aching, and weakness. The cause of lupus is unknown.<sup>4</sup>

**Ankylosing spondylitis** generally affects the joints of the spine but can affect other joints as well. It can cause the bones of the spine to fuse together as the condition progresses.<sup>5</sup>

Other types of arthritis include juvenile rheumatoid arthritis, gout, carpal tunnel syndrome, polymyalgia rheumatica, psoriatic arthritis, Marfan syndrome, and scleroderma to name a few. Additionally, other conditions or diseases can cause arthritis: examples of this are lyme disease, inflammatory bowel disease, and hemochromatosis. Even some medications can cause arthritis. Arthritis affects each individual differently in the type and severity of symptoms.

## What is Osteoporosis?

Osteoporosis is a condition characterized by decreased bone strength, which depends on two factors – bone density and bone quality. Bones in a person with osteoporosis are more susceptible to fractures (breaks). Osteoporosis is an underlying cause in most fractures among older people. The disease can progress undetected without pain or other symptoms for many years and is often undiagnosed until a bone breaks.





osteoporosis. In the United States about half the older people who are hospitalized with hip fracture never regain their former level of function, and in the year following the fracture, 20% will die.<sup>6</sup> Falls are the leading cause of injury deaths in older adults (65 years of age or older) in the United States and the most common type of injury disability.<sup>7</sup>

The development of most osteoporosis is related to three factors: how much bone mass is produced in childhood and early adulthood, maintenance of bone mass between the ages of 30 and 50, and the rate of bone loss at older ages. However, osteoporosis can also be an outcome of other diseases or a result of using certain medications. An example of medications that can cause osteoporosis is in the class of drugs called glucocorticoids, which are often used to treat the inflammation associated with some types of arthritis.<sup>8</sup>

## Arthritis in the United States and Alaska

In 1997, 16% of people in the United States, about 43 million people, had some form of arthritis. Arthritis limits the activities of more than eight million people in the U.S. <sup>9</sup> Arthritis is also the leading cause of disability and has a substantial impact on the U.S. economy in terms of health care costs and missed work. <sup>10</sup> In 1997, employers paid about \$9,693 per employee with rheumatoid arthritis for medical, pharmaceutical, and lost work costs in the U.S. <sup>11</sup>

The prevalence of arthritis in Alaska's 1990 overall population was estimated to be 10% or 54,000 people. Of those, an estimated 8,000 had some sort of activity limitation because of arthritis. <sup>12</sup> This estimate was the lowest of any state in the United States, because Alaska's population makeup was, and continues to be, younger than other states. However, the results of a nationally standardized survey in the year 2000 showed similar percentages of people that report having chronic joint symptoms or doctor-diagnosed arthritis between Alaska and the other 35 states that asked the same arthritis questions. This survey, the Behavioral Risk Factor Surveillance System (BRFSS), is a nationwide random-digit-dialed telephone survey that asks civilian, non-institutionalized people 18 years of age and older to answer questions about their health and health behaviors. The survey is a good tool to compare what different groups of people say about their health.

Activity limitation and pain caused by arthritis have a tremendous negative impact on a person's quality of life and the lives of family and friends. The effect of arthritis on the lives and livelihoods of many Alaskans cannot be underestimated, and is best described by those who live with it.



"I haven't been hunting in about 10 years or so, or fishing ..."

"I have arthritis in my hands to the extent that my handwriting is now quite shaky, and I have lost my dexterity - I can't pick up things and do fine work ..."

"[My wife and I] were in a condo [where] we had to go down seven stairs, and just watching her go up and down the stairs was sheer agony, and it got worse everyday."

"I can't get around like I used to — I used to go berry picking, walk around in the woods — I can't do that anymore.

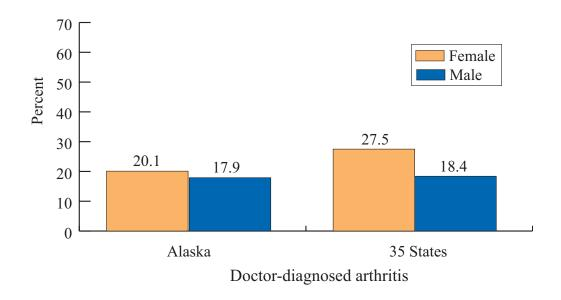
And I used to go down to the beach a lot, and I can't do that anymore either. I've got this arthritis on my spine too, and on my hand and on my ankle."

Some people are more likely to have arthritis than others. Generally, women have arthritis more often than men. Older people are more likely to have arthritis than younger people. Some differences in arthritis may be due to a person's genetic makeup. People who are overweight are more likely to develop osteoarthritis, and studies have shown that smoking may contribute to the development of, or increase disease severity in, rheumatoid arthritis in some people. <sup>13,14,15</sup> These are all called "risk factors." Age, sex and genetics are characteristics that a person cannot change, so they are called "non-modifiable" risk factors. Physical activity, weight and smoking are factors that people can manage, so they are called "modifiable" risk factors.

#### Female/Male

Generally, women are more likely than men to have arthritis. A CDC estimate of arthritis prevalence in the U.S. showed that females in all age groups had higher rates of arthritis than males. Of the people in the 2000 Alaska Behavioral Risk Factor Surveillance System (BRFSS), 20.1% of women and 17.9% of men reported having been told by a doctor that they have arthritis. Figure 1 shows that in this regard, Alaska differs from other states. Of the 35 other states that asked arthritis questions in the 2000 BRFSS, 27.5% were women and 18.4% were men.

Figure 1. Percentage of Alaskan adults reporting doctor-diagnosed arthritis compared to 35 other states, by sex, 2000 Alaska BRFSS



\* In the national 2000 BRFSS, Alaska and 35 other states included questions on arthritis. The 35 other states include Alabama, Arizona, California, Colorado, Connecticut, Florida, Georgia, Hawaii, Idaho, Illinois, Indiana, Iowa, Kansas, Kentucky, Maryland, Minnesota, Mississippi, Nebraska, New Hampshire, New Jersey, New Mexico, New York, North Carolina, North Dakota, Ohio, Oklahoma, Oregon, Rhode Island, South Carolina, Tennessee, Utah, Vermont, Virginia, Wisconsin, Wyoming.

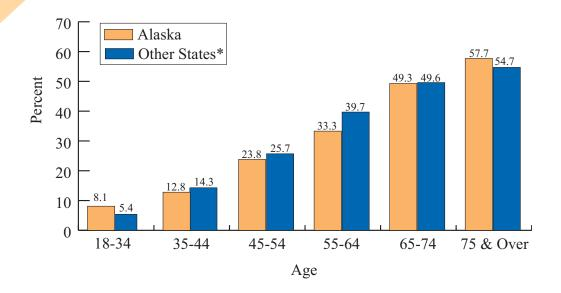
## Age

Increasing age is associated with an increased risk of arthritis. The prevalence of arthritis in Alaska's 1990 overall population was estimated to be 10%, the lowest of any state in the United States because Alaska's population of people over the age of 65 is smaller than other states. However, the number of Alaskans who are 65 years of age and older has increased rapidly in recent years, and this segment of the population will have the most pronounced growth in the coming decades. The 2000 census data showed that 5.7% of the population was 65 years of age and older (35,699 people), a 209% increase since 1980. By 2010, persons 65 years of age and older will comprise 8.1% of Alaska's total population, and by 2020 they will comprise 12.9%. This will result in an increase in the number of people affected by arthritis in the future, because nearly 50% of the people over the age of 65 years of age have arthritis. The increase in the number of action of the people over the age of 65 years of age have arthritis.

The 2000 Alaska BRFSS survey data showed that the percentage of respondents reporting a doctor's diagnosis of arthritis increases with age in Alaska, similar to trends in the overall United States population (Figure 2).

Arthritis affects young people as well. Juvenile rheumatoid arthritis is a common chronic illness in children, affecting an estimated 285,000 children in the United States. <sup>17</sup> As yet, there is no estimate for the number of children affected by arthritis in Alaska.

Figure 2. Percentage of Alaskan adults reporting doctor-diagnosed arthritis, by age group, 2000 Alaska BRFSS



<sup>\*</sup> In the national 2000 BRFSS, Alaska and 35 other states included questions on arthritis. The 35 other states include Alabama, Arizona, California, Colorado, Connecticut, Florida, Georgia, Hawaii, Idaho, Illinois, Indiana, Iowa, Kansas, Kentucky, Maryland, Minnesota, Mississippi, Nebraska, New Hampshire, New Jersey, New Mexico, New York, North Carolina, North Dakota, Ohio, Oklahoma, Oregon, Rhode Island, South Carolina, Tennessee, Utah, Vermont, Virginia, Wisconsin, Wyoming.

## Ancestory/Race

In the 2000 census Alaska ranked 48th in total population size with 626,932 people. Within the Alaska population 69.3% are white, 15.6% American Indian or Alaskan Native, 5.5% with two or more racial heritages, 4.0% Asian, 3.5% African American, 0.5% Native Hawaiian or other Pacific Islander, and 1.6% reported being some other race. A little over 4% of the population reported Hispanic or Latino ethnicity (independent of racial identity). The BRFSS telephone survey showed that the percentage of people who report doctor-diagnosed arthritis is similar between Alaska Natives and whites: the sample sizes of other racial categories were too small to provide reliable estimates (Table 1). U.S. prevalence estimates show similar rates between African American, American Indian Eskimo and Aleut, and white populations, with lower rates among Asian and Pacific Islander populations. <sup>19</sup>

Table 1. Percentage of Alaskan adults reporting doctor-diagnosed arthritis by race/ethnicity, 2000 Alaska BRFSS

Race/Ethnicity	Percent of persons reporting doctor-diagnosed arthritis
Alaska Native, American Indian	21.8%
White	19.4%

Note: the percentages for African American and Asian/Pacific Island populations and Hispanic ethnicity are not shown: because of the small number of respondents in these groups, the percentages are either not reliable or not statistically significant.

Although little is known about what types of arthritis occur in Alaskans generally, much more is known about arthritis in Alaska Native populations, because the Alaska Native Medical Center (ANMC) maintains a database for their clients with arthritis around the state. The ANMC serves people at its hub in Anchorage and conducts rheumatology clinics in 11 communities throughout the state twice a year. Currently there are close to 3,000 patients in the arthritis database; almost all are Alaska Natives.



Rheumatoid arthritis is more prevalent among the Inupiat of the North Slope area and the Tlingit of Southeast Alaska but not among other groups. The Yupik, who share common ancestry with the Inupiat, have prevalence rates within the same range as the general United States population (Table 2).<sup>20</sup>

Table 2. Prevalence rate of rheumatiod arthritis among adults ≥20 in select Alaska Native populations

Transfer populations	P	revalence Rate,	
	age-adjuste	d to 1980 U.S. popu	ılation
		(95% CI)	
Population			
(year of study)	Male	Female	Total
North Slope Borough Inupiat	0.68	2.78	1.78
1990	(0.22-1.6)	(1.74-4.4)	(1.13-2.67)
Bristol Bay Yupik	0.07	1.12	0.62
1990	(0.002 - 0.39)	(0.56-2.0)	(0.32-1.09)
Kotzebue Inupiat	0.39	2.33	1.41
1982	(0.14-0.85)	(1.13-3.8)	(0.88-2.13)
Yukon-Kuskokwim Yupik	0.41	1.27	0.86
1982	(0.22-0.69)	(0.86-1.8)	(0.62-1.15)
Tlingit	1.28	3.45	2.42
1984	(0.84-1.87)	(2.7-4.38)	(1.98-2.95)

Source: Boyer GS, Benevolenskaya LI, Templin DW, Erdsz S, Bowler A, Alexeeva LI, Goring WP, Krylov MY, Mylov NM. Prevalence of rheumatoid arthritis in circumpolar native populations. *J Rheumatol* 1998; 25:23-9.

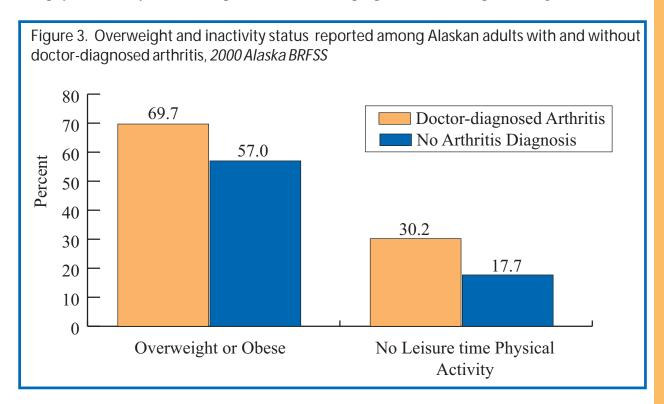
The prevalence of systemic lupus erythematosus is also elevated among the Tlingit.<sup>21</sup> Other types of arthritis, known as spondyloarthropathies (which are diseases of the joints within the spine), are also highly prevalent in Inupiat communities in both adults and children.<sup>22</sup>

## Weight/Physical Activity

Being overweight or obese increases the likelihood that a person will develop osteoarthritis, especially in weight-bearing joints such as the hips and knees. People with arthritis often become less active because they experience joint pain when they move, which might lead to weight gain and even more stress on the weight-bearing joints. For people with osteoarthritis, being overweight makes it more likely that joint damage will occur.<sup>13</sup>

"I don't move as fast and I have more of a tendency - it may be just me, but I fall - I don't know if it's arthritis or if it's just my clumsiness" According to 2000 Alaska BRFSS data, 59% of Alaskan adults reported being overweight or obese, up from 49% in 1991. Twenty percent of Alaskans reported engaging in no leisure time physical activity, and only 19% reported regular and vigorous physical activity.

People with arthritis are more likely to be overweight or obese, and they are less likely to engage in physical activity. Figure 3 below shows that more people reporting doctor-diagnosed arthritis in the 2000 Alaska BRFSS survey were overweight or obese (69.7 % compared to 57.0 %) and reported no leisure time physical activity (30.2% compared to 17.7%) than people who did not report having arthritis.



The good news is that people can lower their risk for arthritis by maintaining a healthy weight and engaging in regular physical activity. Maintaining or working toward a healthy weight and participating in physical activity are also important for persons who have already developed arthritis. For people with arthritis who are overweight, losing weight can decrease arthritis pain. An appropriate exercise program for anyone with arthritis will strengthen muscles around the joint, increase joint mobility, lessen arthritis pain, and improve overall health. Before beginning a weight control or exercise program it is important for the person with arthritis to discuss options with a health care provider.



## **Joint Injury**

Arthritis, particularly osteoarthritis, may develop in joints that have been injured. Joint injury can occur at work or at home, in physical labor, in sports, or in daily activities.

Three of Alaska's important industries, logging, commercial fishing (both harvesting fish and fish processing), and transportation are industries that have high incidences of occupational illness and injury. They all require heavy lifting and/or repetitive movements, which may cause joint injury.<sup>13</sup>

In 1998, manufacturing, composed mostly of the seafood processing and wood products industries, had a lost workday rate more than twice that of the overall private sector. The second most hazardous industry category was construction, and the third was the category of transportation, communications, and public utilities. Mining, which includes oil and gas extraction, posted the lowest lost workday rate.<sup>23</sup>



Of occupational illnesses in Alaska, 65.4% were related to repeated trauma in 1998, and many of these types of illnesses occurred in the seafood processing industry. Alaska 1999 labor statistics show that in these occupations, sprains/strains are the most common

type of non-fatal injury that caused days away from work. In the production of fresh or frozen prepared fish, worker motion or position caused nearly 23% of the injuries.<sup>24</sup>

Worksite wellness programs and programs promoting safety in sports need to address the risks for joint injury and improve joint protection.

## Osteoporosis in the United States and Alaska

Osteoporosis affects an estimated 10 million people in the United States, and another 18 million people have low bone mass, which puts them at an increased risk for the disease. Osteoporosis affects an estimated 5 to 8 million people in the United States, affecting 13% to 18% of women over the age of 50 and 3% to 6% of men in the same age group. Applying these national estimates to Alaska's 2000 population, between 11,000 and 12,000 Alaskans 50 years of age and older have osteoporosis.

The prevalence of osteoporosis increases with age among both men and women. However, 80% of those affected by osteoporosis are women. <sup>26</sup> Osteoporosis is more common among women than among men because: women do not build as much total bone mass as men; with age, women lose bone mass faster than men due to declining estrogen levels after menopause; and women have a longer life span than men. <sup>27</sup> Women make up 80% of the hospital admissions for hip fractures, one of the most serious outcomes of osteoporosis. <sup>7</sup>

The prevalence of osteoporosis increases with increasing age. Of those 85 years of age and older, 90% of women and 54% of men had reduced bone mineral density. While the prevalence of osteoporosis is estimated to be twice as high among non-Hispanic white people over the age of 65, significant risk has been reported in people of all ethnic backgrounds. <sup>28</sup>

Other risk factors that lead to low bone mass include: low weight and low body mass index (BMI), smoking, and a history of prior fractures.<sup>29</sup> A more complete list of factors that increase the likelihood of having an osteoporotic fracture is in Table 3.

## Table 3. Risk factors for osteoporotic fractures

- History of fracture as an adult
- Caucasian or Asian race
- Female sex
- Poor health/frailty
- Low body weight (< 127 lbs.)
- Estrogen deficiency
- Use of certain medications
- Alcoholism
- Recurrent falls

- History of fracture in a 1st degree relative
- Advanced age
- Dementia
- Current cigarette smoking
- Anorexia nervosa or bulimia
- Low testosterone levels in men
- Low calcium intake (lifelong)
- Impaired eyesight despite adequate correction
- Inadequate physical activity

Source: National Osteoporosis Foundation

Falls are the leading cause of injury deaths for people 65 years of age and older. One in three older adults falls at least once a year, and 20%-30% sustain moderate to severe injuries.<sup>7</sup> Osteoporosis plays a major role in injury from falls. The number of people in the U.S. at increased risk for fracture because of low bone mass is estimated to be 25 million.<sup>30</sup> One-half of all women and one in eight men over 50 will have an osteoporosis-related fracture in her or his lifetime.<sup>31</sup> The medical care costs of fractures in older adults were estimated to be \$13.8 billion dollars in 1995.<sup>32</sup>

As with arthritis, the rapidly aging Alaskan population will likely result in an increased prevalence of osteoporosis and osteoporotic fractures in the coming decades.

## Why Address Both Arthritis and Osteoporosis in this Plan?

People with osteoarthritis (the most common type of arthritis) are *less likely* to develop osteoporosis. <sup>33</sup> Even though osteoporosis and osteoarthritis do not typically affect the same people, both rheumatoid arthritis and systemic lupus erythematosus (lupus) increase the likelihood of osteoporosis. <sup>34</sup>

There are other important relationships between arthritis and osteoporosis. For example, some of the medications used to treat several types of arthritis can cause osteoporosis. People taking these medications and their health care providers need to be vigilant in monitoring and managing potential losses of bone mineral density.

People with arthritis are more likely to be less physically active. Physical inactivity can contribute to weakened muscle strength and inadequate balance, which increase the risk of falls and osteoporotic fracture.

While arthritis and osteoporosis are two very different medical conditions, they have similarities in the groups of people most affected and in the management strategies that people can use. Osteoporosis and many types of arthritis are more prevalent among women and older age groups. Both conditions can also be improved through healthy eating, physical activity, and pain management strategies.

## Identified Needs and Existing Resources in Alaska

The Arthritis Advisory Group defined many areas in the prevention, diagnosis, medical management and self-management of arthritis that need to be addressed in order to reduce the burden of arthritis and osteoporosis in Alaska. The group also identified many resources that already exist but may not be well known or utilized throughout the state that can serve as a foundation to build a network of resources. Disseminating information about available resources is as important as developing new resources.

A statewide needs assessment survey conducted in 2001 confirmed many of the needs that the Arthritis Advisory Group identified. This survey of both people with arthritis and primary health care providers showed that there is a great deal of work ahead.

#### **Programs**

*Need* – Greater numbers of effective arthritis exercise and self-management programs need to be established throughout the state.

The arthritis needs assessment survey found that people with arthritis live with a great deal of pain: respondents reported an average of over 14 days in a month when pain made it hard for them to do their usual activities. They also used health care services frequently: over 50% of the respondents visited a clinic or doctor's office three or more times in the past year. Not many of the programs designed to improve the lives of people with arthritis have been well studied for effectiveness, but two Arthritis Foundation courses, the Arthritis

"My concern is that they tell us to exercise, but other than walking there isn't a place to exercise." Self-Help Course and PACE (People with Arthritis Can Exercise), have been shown to be effective. The Arthritis Self-Help Course reduced arthritis pain by up to 20% and also reduced the number of physician visits by over 40% over a four-year period in one study. Scurrently there are only a few of these evidence-based self-management arthritis programs in Alaska.

Resources – The Washington/Alaska Chapter of the Arthritis Foundation recently held instructor training programs in Alaska for the first time in several years, and the Foundation supports two PACE classes, two



Aquatics Programs and one support group. The Arthritis Foundation is committed to continued growth of their programs throughout Alaska. The Lupus Foundation of America, Alaska Chapter has a strong program in the state, offering both lupus and fibromyalgia support groups for people around the state.

The Washington/Alaska Chapter of the Arthritis Foundation offers many services to Alaskans, including a toll free "Helpline", Internet resources, free brochures, exercise and self-management classes, and training opportunities for people who would like to be instructors. The chapter is located in Seattle, Washington, 2,435 driving miles from Anchorage. The physical presence of the Arthritis Foundation in the state would vastly increase the programs and services they provide to Alaskans and increase the support that the organization could provide to their dedicated volunteers here in Alaska.

The Arthritis Program will work with the Arthritis Foundation, senior centers, health clubs and other partners to increase the number of programs available in the state. A major priority will be to establish programs in rural communities.

## Tips for managing your pain

- Exercise regularly
- Use correct posture to help your joints stay aligned properly
- Listen to your body for signals that it needs to rest
- Use assistive devices such as splints and braces to help stabilize joints, provide strength and reduce pain and inflammation
- Ask your doctor about hot tub therapy
- Get enough sleep
- Consider massage
- Practice relaxation techniques
- Keep a positive attitude

"If you don't move, you are done for."

"That's part of arthritis, it's getting the rest of your body functioning so that it can get strong and support the joints that are not working very well."

Source: Arthritis Foundation

## Data

*Need* – A surveillance system needs to be developed to provide reliable data on prevalence, morbidity, economic burden, and quality of life for Alaskans with arthritis and osteoporosis. Existing data systems have a limited ability to fully monitor the burden of arthritis and osteoporosis in Alaska.

The Alaska BRFSS, a yearly population-based random telephone survey, asked questions about arthritis for the first time in the year 2000. Both arthritis questions and questions asking about a person's quality of life are asked in the 2001 survey. The survey data provide the only population-based source of information about arthritis and arthritis risk factors in Alaska. However, at this point there is no long-term plan for including these questions in future surveys.

Another challenge is that the State of Alaska currently has no uniform hospital discharge data. The Arthritis Program is working to develop a composite picture of the burden of arthritis in Alaska from as many available data sources as possible. However, with no continuing access to uniform hospital discharge data, it is difficult to obtain a complete picture of the burden of arthritis and osteoporosis.



*Resources* – The BRFSS Planning Committee is a group that makes recommendations to the Commissioner of Health and Social Services about which questions should be included yearly in the survey. This group is working to develop a long-range strategic plan.

The Arthritis Program will work to develop a surveillance system that will monitor arthritis and osteoporosis at the state level. Collecting arthritis and osteoporosis data is an important way to evaluate the progress on this plan.

## **Partners**

*Need* – Current partnerships need to be strengthened and non-traditional partnerships need to be formed.

Although many organizations working with people with arthritis or osteoporosis are interested in providing information or services, currently no support network exists so many activities are done in isolation.

Resources – The number of agencies and individuals who are interested and enthusiastic about addressing the arthritis and osteoporosis burden is Alaska's most valuable resource. A full list of individuals and organizations that contributed to developing this plan are included in the acknowledgements. These partners are committed to continue working on arthritis and osteoporosis issues, and the number of partners in this process continues to grow every month as networks develop.

New creative partnerships will need to be formed to address the full scope of arthritis and osteoporosis issues in Alaska. This can include activities that range from working with groups that promote local environmental changes that encourage physical activity, to assuring that primary health care providers have the tools they need to diagnose and help the person self-manage arthritis and osteoporosis.

No program or organization can complete the task ahead alone: no one organization has the resources to address every aspect of the problem. Coordinated efforts will make the best use of limited resources and decrease duplication of efforts. Partnerships between public and private agencies will help translate scientific findings to successful activities at the community level.

#### **Access for Rural Alaskans**

*Need* – Quality arthritis and osteoporosis care needs to be accessible to all Alaskans.

Area of residence affects arthritis care in Alaska. There are only three practicing rheumatologists in the state, one of which contracts with the Alaska Native Medical Center to serve Alaska Natives and American Indians. The other two rheumatologists have private practices in Anchorage.

Rural Alaskans face a number of challenges getting arthritis care. Since rheumatologists and orthopedic surgeons are a long and expensive flight away from a rural resident's nearest airport hub, specialty care may be difficult to obtain. Once a diagnosis is made, there are no self-management programs in rural areas. Physical therapy services are not available in many rural areas: after joint replacement surgery, persons face the choice of either a lengthy and expensive stay away from their home or returning home where physical therapy support may not be available.

"When you're sitting in the boondocks about 50 miles from anywhere, you can't run to see the doctor"

For people with severe arthritis disability in rural areas, living at home is often impossible because of the shortage of home and community-based care in many rural areas. Physical therapy and occupational therapy services are also often not available in rural areas. The person with an arthritis- related disability often has the heartbreaking decision of leaving their home, their family, their community, and often their whole culture in order to get the care they need.

*Resources* – The Section of Public Health Nursing in the Department of Health and Social Services and the Alaska Native Tribal Health Consortium are very effective in reaching rural communities. Working with these organizations to decrease disability in those living with arthritis will result in a decreased need for specialty care.

## Provider Awareness/Education

*Need* – Primary health care providers need additional education on the latest treatment, care and self-management of arthritis and osteoporosis.

For many Alaskans, the only person treating their arthritis is the primary health care provider. Given the isolation of many communities in Alaska, it is critical that family practitioners, nurses, physician assistants, and community health aides receive support so they can appropriately diagnose/refer and help the person manage arthritis or osteoporosis. Opportunities and resources for continuing education, consultation with specialists, and referral information for their clients need to be strengthened. Health care providers that participated in the arthritis needs assessment identified both provider and consumer education as two of the greatest unmet needs for people with arthritis in Alaska.

*Resources* – New technologies such as telemedicine and the Internet should be explored to provide continuing education, consultation services, and referral resources to Alaska's health care providers.

## **Public Awareness/Education**

*Needs* – Alaskans need an increased awareness and understanding of the importance of early diagnosis, appropriate treatment and self-management of arthritis and osteoporosis.

For types of arthritis, medications are available that can slow down joint damage. Alaskans with arthritis and their friends and family need to know where to get information and help. This will take a coordinated communications effort by public health agencies, arthritis partners and individual health care providers.

Over 50% of the people in the arthritis needs assessment waited longer than a year before talking to a health care provider about their symptoms. Alaskans need to know that they should go to a doctor for a diagnosis soon after the symptoms begin. Studies of rheumatoid arthritis have found that much of the joint damage occurs within the first two years, and that early aggressive treatment may alter the course of the disease.<sup>36</sup>

"I usually don't go to the doctors, because, like my wife says, I come from Mars."

"... because, you know, you keep thinking that it's going to go away."

People with arthritis also need to know that physical activity and maintaining a healthy weight are great ways to improve arthritis symptoms by: decreasing pain, decreasing stiffness, improving range of motion, and improving sleep. In the arthritis needs assessment, 55% of Alaskans reported being able to manage their arthritis only "fairly well" or "not at all well." Considering the potential improvements in people's quality of life, promoting physical activity for people with arthritis should be a priority.

Alaskans also need to understand their risk for osteoporosis and discuss their risk for osteoporosis with a health care provider. Bone mineral density testing can identify low bone mass before a fracture occurs, so that fractures can be prevented.

Resources – In the arthritis needs assessment, the four most commonly cited sources of arthritis information that people currently use were:

- their doctor,
- magazines,
- the Internet, and
- television.

These ways of getting information out to people should be explored and developed. Other ways less often mentioned should not be dismissed, however: for example, because there are currently no arthritis messages on the radio does not mean that it would not be an effective way to inform people.

## **Health Systems**

*Needs* –Health care systems need to improve management of chronic conditions such as arthritis and osteoporosis.

The current health care model does not manage chronic conditions as well as acute conditions. People with chronic illnesses need more time with health care providers at each visit, more referrals, and more prevention and self-management information.

The expenses for arthritis treatments requiring long rehabilitation or successive treatments can include airline tickets, and extended lodging and meal costs. Coverage is also often inadequate to pay for needed medications and orthotics.

*Resources* – PRO-West, a peer review organization in Alaska, has successfully initiated collaborative sessions for health care providers to improve the quality of care for diabetes. This model could be applied to arthritis and osteoporosis care.

## Community/Environment

*Needs* – Communities need increased awareness and innovative ways to ensure accessibility to services for all community members.

Many small communities in Alaska have swimming pools, unfortunately not all communities have the resources to maintain them and fewer heat them so that people with arthritis will be able to exercise comfortably in the water.

Transportation is a problem in rural communities, as discussed earlier, but getting around in Fairbanks, Juneau, Ketchikan, and Anchorage is often a problem too, especially during the winter months. City officials need to consider covered or heated sidewalks and linking business buildings with indoor walkways in their city planning and improvement work. Transportation services for people with arthritis need to adopt a "door to door" approach instead of "curb to curb."



*Resources* – Connecting communities in Alaska to each other will help overcome many of the barriers that isolation creates. Sharing model programs throughout the state will encourage communities to action. Developing a statewide resource guide will help communities locate resources for community members.

## Alaska Arthritis Program and Arthritis Advisory Group

In 1999 the Arthritis Foundation, the Association of State and Territorial Health Officials, and the CDC collaborated to develop a public health approach to arthritis. The resulting document, the *National Arthritis Action Plan*, provides nationwide goals and strategies to lessen the burden of arthritis. One outcome of the national plan was that the federal government dedicated funds to create state arthritis programs. The Alaska Arthritis Program was established in September 1999 by a cooperative agreement between the CDC and the State of Alaska. The program is part of the Chronic Disease Program in the Section of Epidemiology, Division of Public Health, Department of Health and Social Services.

The Arthritis Program receives direction and support from the Alaska Arthritis Advisory Group. This group first met in September 2000, and continues to grow in membership with each meeting, as additional partners are identified. Currently, there are 23 members representing people with arthritis, nursing, tribal health organizations, academia, rheumatologists, orthopedic surgeons, government agencies, pharmacies, physical and occupational therapists, non-profit organizations, and the Commission on Aging.



After reviewing and providing input on the arthritis and osteoporosis chapter of *Healthy Alaskans 2010* (a document created to track the health of people in Alaska), the Advisory Group decided to include osteoporosis in this state plan. Doing this recognizes that these chronic conditions have a number of factors in common.

## Mission

The mission of the Alaska Arthritis Advisory Group is to improve the lives of Alaskans through partnerships in public education, prevention, early diagnosis, and management of arthritis and related diseases.

## **Outcome Objectives**

The goals and strategies described below will help meet the *Healthy Alaskans 2010* arthritis objectives. Progress for most of the outcome objectives will be monitored using the Alaska Behavioral Risk Factor Surveillance System.

The outcome objectives are:

- 1. Increase by 10% over baseline the number of days without severe pain among adults who have chronic joint symptoms by the year 2010.
  - Rationale: Pain is the most important symptom among persons with arthritis. A measure of pain-free days provides a pertinent and understandable performance-based approach for tracking this key health-related quality of life (HRQOL) determinant for persons with arthritis. Increasing days without severe pain is a feasible target, given more widespread use of available interventions (medical, educational, exercise, nutritional) that are likely to affect this measure.<sup>37</sup>
- 2. Reduce by 10% of baseline the proportion of adults with chronic joint symptoms who currently experience a limitation in activity due to arthritis by the year 2010.
  - Rationale: Arthritis limits the major activities (e.g., housekeeping, grocery shopping, going to school or work) of nearly three percent (about seven million people) of the entire U.S. population, including nearly one out of every five persons with arthritis. 12,19,38

3. Increase by 10% over baseline the employment rate among adults with arthritis in the working-age population.

Rationale: Arthritis is second only to heart disease as a cause of work disability.<sup>39</sup> Demographic trends suggest that people will need to continue working at older ages, increasing the adverse social and economic consequences of high rates of activity limitation and disability of older persons with arthritis.

4. Collect baseline data to assess any racial/ethnic disparities in the rate of total knee replacements.

Rationale: Research studies have shown that African Americans have much lower rates of total knee replacement than whites, even when adjusted for age, gender, and insurance coverage. The effect of this is that many persons are not getting needed interventions to reduce pain and disability. This objective will help identify racial disparity in knee replacements if it exists in Alaska and will prompt action to correct the problem.<sup>37</sup>

5. Increase by 10% over baseline the proportion of adults with chronic joint symptoms who have an arthritis diagnosis by a health care provider by the year 2010.

Rationale: In the United States it is estimated that 16% of adults (18 years of age or older) have not seen a doctor for their arthritis.<sup>40</sup> Medical management, including client education about self-management and physical activity, can reduce the pain and disability associated with arthritis.

6. Collect baseline data to describe the number of adults 65 years of age or older hospitalized for vertebral fractures associated with osteoporosis.

Rationale: Vertebral fractures are the most common fracture due to osteoporosis. About 30% to 50% of women and 20% to 30% of men will experience vertebral fractures in their lifetime. Interventions that reduce the number of persons with osteoporosis should reduce the rates of vertebral fractures.



## Goals and Strategies

The goals and strategies that the Alaska Arthritis and Osteoporosis Plan will use to lessen the impact of arthritis and osteoporosis are described below. Generally strategies are listed chronologically, with the strategies to be completed sooner listed first. The strategies listed first are higher priorities because they are both important to success and are feasible to do right away, given anticipated resources.

**GOAL 1** - Improve the quality of life for Alaskans living with arthritis and osteoporosis.

#### **STRATEGIES**

- By 2003, develop and maintain a registry of arthritis medication resources for health care providers and people with arthritis.
- By June 2003, increase the number of people participating in exercise or self-management programs to reduce arthritis symptoms.
- By 2003, develop an Alaska arthritis and osteoporosis resource guide.
- By 2003, establish a mentoring program for parents of children newly diagnosed with arthritis.
- By 2004, distribute information about osteoporosis and fracture prevention to agencies and organizations that serve older Alaskans.
- By 2004, organize a support and education group for people with arthritis who lead physically active lifestyles in the Anchorage area (modeled on the International Diabetic Athletes Association).
- By 2004, develop a strategic plan for creating an "Arthritis and Osteoporosis Resource Center."
- By 2005, develop a strategic plan for establishing an Arthritis Medications Support Program.
- By 2005, increase the number of risk assessments for osteoporosis and falls in assisted living facilities.

**GOAL 2** – Promote collaboration among health care providers, community organizations, government agencies, and professional organizations.

## **STRATEGIES**

- By June 2002, link all organizations represented in the Alaska Advisory Group on web pages.
- By June 2003, share model programs throughout the state and ongoing thereafter.
- By 2003, explore legislative approaches to improve the environment for people with or at risk for arthritis and osteoporosis in Alaska and develop priorities for local and state policy/legislation development.
- By June 2004, establish an Arthritis Speakers Bureau.
- By 2004, distribute information about osteoporosis and fracture prevention to agencies and organizations that serve older Alaskans.
- By 2005, increase the number of risk assessments for osteoporosis and falls in assisted living facilities.

GOAL 3 – Increase the public's awareness and knowledge of arthritis and osteoporosis and the importance of an early diagnosis.

## **STRATEGIES**

- By June 2002, link all organizations represented in the Alaska Advisory Group on web pages.
- By June 2003, distribute arthritis and osteoporosis education materials as widely as possible and ongoing thereafter.

- Within six months after CDC campaign materials are available, conduct an arthritis health communications campaign.
- By 2003, promote use of newly developed arthritis and osteoporosis learning stations at health fairs.
- By June 2003, establish an Arthritis Speakers Bureau.

**GOAL 4** – Improve health care providers' communication with clients about self-management techniques and available resources.

#### **STRATEGIES**

- By June 2003, increase health care providers' awareness of arthritis and osteoporosis resources and ongoing thereafter.
- By June 2003, establish an Arthritis Speakers Bureau.

**GOAL 5** – Educate health care providers about proper diagnosis and treatment of arthritis and osteoporosis.

## **STRATEGIES**

- By June 2003, establish a regular schedule of continuing education opportunities for health care providers in larger population centers.
- By June 2003, explore other ways to deliver continuing education to providers, especially to those in rural settings.
- By 2003, distribute information about osteoporosis and fracture prevention to health care providers.
- By 2005, increase the number of risk assessments for osteoporosis and falls in assisted living facilities.

**GOAL 6** – Monitor the impact of arthritis and osteoporosis in Alaska over time.

## **STRATEGIES**

- By May 2001, ensure standard and consistent use of data terms and ongoing thereafter.
- By September 2002, monitor the quality of life for Alaskans with arthritis and osteoporosis and periodically thereafter.
- By September 2002, monitor the prevalence of risk factors for arthritis and osteoporosis and periodically thereafter.
- By September 2002, develop current and future estimates of arthritis and osteoporosis prevalence in Alaska and periodically thereafter.
- By September 2002, estimate the costs associated with arthritis and osteoporosis and periodically thereafter.

## **Future Vision**

The vision of arthritis and osteoporosis prevention care and management includes an integrated network of goals that address:

- a systematic approach to collecting, analyzing and communicating data a surveillance system,
- a coordinated system to provide the public and providers with the information they need for appropriate diagnosis and management, and
- a collaborative approach between disease-specific organizations and other support organizations that serve people with arthritis or osteoporosis.

# Appendix A -Activity Timeline

	Evaluation	Number of "Find a Way to Pay" foldouts distributed in Alaska     Number of public health clinics with foldouts available in waiting area.     Number of "hits" on websites	By October 2003, establishment of at least 10 new exercise or selfmanagement classes:     At least 5 in rural areas     At least one alternative method of delivering exercise or self-management classes in place by January 2004
	Completion Date	January 2003	June 2003 and ongoing
osteoporosis.	Partners	<ul> <li>Pharmaceutical companies</li> <li>Arthritis Foundation</li> <li>Lupus Foundation</li> <li>AHELP</li> </ul>	<ul> <li>Alaska Commission on Aging</li> <li>Arthritis Foundation</li> <li>Local TV stations</li> </ul>
GOAL 1: Improve the quality of life for Alaskans living with arthritis and osteoporosis.	Activities	<ul> <li>Enlist support from pharmaceutical companies.</li> <li>Partner with Arthritis Foundation to provide "Find a Way to Pay" information on-line.</li> <li>Provide "Find a Way to Pay" foldout to all PH clinics, AF list.</li> <li>Distribute information about the registry through all available venues.</li> </ul>	<ul> <li>Collaboration between Arthritis Foundation, Alaska Commission on Aging and Arthritis Program to piggyback instructor training with conferences that attract potential rural instructors.</li> <li>Promote airing of PACE video on Alaska TV in rural areas – work with public health clinics to promote participation in video classes.</li> <li>Explore the feasibility of providing courses through Internet, email and teleconferencing.</li> </ul>
lity of life for Alaska	Target population	Primary and specialty health care providers     People with arthritis who need help paying for arthritis medications	Alaskans with arthritis     Rural Alaskans with arthritis
GOAL 1: Improve the qua	Strategies	Develop and maintain a registry of arthritis medication resources for health care providers and people with arthritis.	Increase the number of Alaskans participating in exercise or selfmanagement programs to reduce arthritis symptoms throughout the state, including rural areas of the state.

GOAL 1: Improve the qual	lity of life for Alaskar	GOAL 1: Improve the quality of life for Alaskans living with arthritis and osteoporosis.	osteoporosis.		(cont.)
Strategies	Target population	Activities	Partners	Completion Date	Evaluation
Develop a Alaskan arthritis and osteoporosis guide.	<ul> <li>Alaskans with arthritis or osteoporosis</li> <li>Service providers (health/social)</li> </ul>	<ul> <li>Survey hospital discharge planners, aging agencies, pharmacies, etc. to obtain comprehensive list of resources.</li> <li>Distribute by email, Internet, mail.</li> <li>Update on yearly basis.</li> </ul>	<ul> <li>Arthritis Advisory Group</li> <li>Arthritis Foundation</li> <li>Lupus Foundation</li> </ul>	January 2003	Resource guide ready for distribution by December 2002     Distribution of guide to public health clinics, agencies on aging, social service offices, primary care providers     Resource guide available on Arthritis Program and Arthritis Foundation web pages
Establish a mentoring program for parents of children newly diagnosed with arthritis.	Children newly diagnosed with arthritis	<ul> <li>Measure interest in community.</li> <li>Establish a list of parents willing to offer support and guidance.</li> </ul>	<ul> <li>Arthritis Foundation</li> <li>Children's Hospital at Providence</li> </ul>	January 2004	<ul> <li>Existence of a list of "referral parents"</li> </ul>
Distribute information about osteoporosis and fracture prevention to agencies and organizations that serve older Alaskans.	Health care     providers     Alaska Commission     on Aging grantees     Other agencies that     serve older     Alaskans	<ul> <li>Distribute available information to all target populations.</li> </ul>	<ul> <li>Alaska Commission on Aging</li> <li>Other agencies that serve older Alaskans</li> </ul>	January 2004	Number of brochures distributed

(cont.)	ion Evaluation	Existence of group     bylaws or written     description of group     structure	Strategic plan approved     by Arthritis Advisory     Group and other     partners	• Strategic plan for Medication Support Program developed if project is feasible	Number of risk     assessments carried out
	Completion Date	January 2004	January 2004	January 2005	January 2005
osteoporosis.	Partners	<ul> <li>Arthritis Foundation</li> <li>AARP</li> <li>Orthopedic surgeon's office staff</li> </ul>	Advisory Group	Arthritis Foundation     Pharmaceutical companies     Program managing agency	<ul> <li>Alaska Commission on Aging</li> <li>Other agencies that serve older Alaskans</li> </ul>
ns living with arthritis and osteoporosis.	Activities	<ul> <li>Seek out enthusiastic volunteers.</li> <li>Measure interest in community.</li> </ul>	<ul> <li>Plan function/role of Resource Center.</li> <li>Measure interest in Resource Center on part of providers and partners.</li> <li>Seek available, ongoing funding.</li> <li>Write strategic plan.</li> </ul>	<ul> <li>Enlist support from pharmaceutical companies/ Arthritis Foundation.</li> <li>Find an agency with the capacity to manage this program.</li> <li>Find an ongoing funding source for program.</li> <li>Promote use of program.</li> </ul>	<ul> <li>Determine current number of risk assessments carried out in these facilities.</li> <li>Distribute information, and if possible provide training for staff.</li> </ul>
lity of life for Alaska	Target population	Persons with arthritis who are very physically active	<ul> <li>Service providers (health/social)</li> <li>Alaskans with arthritis or osteoporosis</li> </ul>	<ul> <li>Persons who need financial assistance for arthritis</li> <li>Health care providers</li> </ul>	<ul> <li>Assisted living facilities</li> <li>Alaska Commission on Aging</li> <li>Pioneer's Home</li> </ul>
GOAL 1: Improve the quality of life for Alaskan	Strategies	Organize a support and education group for people with arthritis who lead a physically active lifestyle in the Anchorage area (modeled on International Diabetic Athletes Association).	Develop a strategic plan for creating an "Arthritis and Osteoporosis Resource Center."	Develop a strategic plan for establishing an Arthritis Medication Support Program.	Increase the number of risk assessments for osteoporosis and falls in assisted living facilities.

GOAL 2: Promote collaboration among health care providers, community organizations, government agencies, and professional organizations.

Strategies	Target population	Activities	Partners	Completion Date	Evaluation
Note: See all other process objectives: they all involve partners working together and will advance progress towards goal 2.	ectives: they all involv	e partners working together	and will advance progress to	wards goal 2.	
Link all organizations represented in the Advisory Group on web pages.	Advisory Group	Request sites to provide links to related agencies and organizations.	AHELP     Organizations represented     in the Advisory Group	June 2002 and ongoing	Number partners web pages that link at least 2 other organizations represented in the Advisory Group
Share model programs throughout the state.	<ul> <li>Health educators</li> <li>Allied health professionals</li> <li>Health care providers</li> </ul>	<ul> <li>Periodic articles in Arthritis         Foundation and Lupus         Foundation newsletters.     </li> <li>Electronic newsletters to partners and AHELP, AHEC.</li> </ul>	AHEC     AHELP     Lupus Foundation     Arthritis Foundation	June 2002 and ongoing	<ul> <li>At least 4 articles per year included in newslet- ters</li> <li>At least 4 email updates per year to AHELP listserv group</li> </ul>
Explore legislative approaches to improve the arthritis environment in Alaska and develop priorities for local and state policy/ legislation development.	Legislators     People living with arthritis	<ul> <li>Research current applicable Alaska laws.</li> <li>Research other states' legislation.</li> <li>Establish a advocacy network.</li> <li>Prioritize issues:</li> <li>Transportation</li> <li>Infastructure</li> <li>Provide legislators/policy makers with information regarding arthritis disabilities as appropriate.</li> </ul>	Arthritis Program Advisory Group Arthritis Foundation Lupus Foundation	Prioritization completed by January 2003	Completed prioritized list of legislative/policy needs for arthritis in Alaska     Information provided to legislators and decision makers as appropriate

GOAL 2: Promote collaboration among health care providers, community organizations, government agencies, and professional organizations.	ion among health ca	re providers, community o	organizations, government	agencies, and p	rofessional (cont.)
Strategies	Target population	Activities	Partners	Completion Date	Evaluation
Establish an Arthritis Speakers Bureau.	<ul> <li>People affected by arthritis, including children with arthritis and their parents</li> <li>General public</li> </ul>	<ul> <li>Establish a pool of enthusiastic volunteers including:</li> <li>specialist</li> <li>primary care providers</li> <li>people with arthritis</li> <li>other health care professionals.</li> <li>Develop talking points for presentations.</li> <li>Promote Speakers Bureau to communities.</li> </ul>	<ul> <li>Arthritis Foundation</li> <li>specialists</li> <li>primary care providers</li> <li>people with arthritis</li> </ul>	Established by June 2004	By December 2004, at least 10 presentations will be given by Speakers Bureau
Increase the number of risk assessments for osteoporosis and falls in assisted living facilities.			See above	1	
Distribute information about osteoporosis and fracture prevention to agencies and organizations that serve older Alaskans.			See above	-	

GOAL 3: Increase the pur	olic's awareness and	GUAL 3: Increase the public's awareness and knowledge of arthritis and osteoporosis and the importance of an early diagnosis.	osteoporosis and the unp	ortance of an e	arly magnosis.
Strategies	Target population	Activities	Partners	Completion Date	Evaluatio
Link all organizations represented in the Advisory Group on web pages.			See previous page		
Distribute arthritis and osteoporosis education materials as widely as possible.	<ul> <li>People living with arthritis but not yet diagnosed</li> <li>People at risk for osteoporosis</li> </ul>	<ul> <li>Promote the Arthritis Foundation's toll free Helpline number by including # on all brochures distributed.</li> <li>Seek funding for major brochure distribution.</li> <li>Distribute available brochures/videos to all public health clinics.</li> <li>Mail materials to health educators.</li> </ul>	<ul> <li>Public Health Nursing</li> <li>Arthritis Foundation</li> <li>Lupus Foundation</li> <li>AHEC</li> </ul>	June 2003 and ongoing	Number of brock distributed     Request for at le quarter of # of brochures origin distributed by Jr 2004
Promote use of newly developed arthritis and osteoporosis learning stations at health fairs.	<ul> <li>People affected by arthritis and osteoporosis</li> <li>General public</li> </ul>	<ul> <li>Support volunteers in promoting arthritis exercise and support groups at health fairs.</li> <li>Develop new learning centers for use at health fairs.</li> </ul>	Alaska Health Fair, Inc.	January 2003	Number of times arthritis or osteoporosis lean centers are reque by health fair organizers (targe requests per year

• Request for at least a quarter of # of brochures originally distributed by June 2004

• Number of brochures distributed

Evaluation

osteoporosis learning centers are requested by health fair organizers (target - 10 requests per year)

• Number of times arthritis or

GOAL 3: Increase the public's awareness and	blic's awareness and	knowledge of arthritis and osteoporosis and the importance of an early diagnosis. (cont.)	osteoporosis and the impo	ortance of an ea	rly diagnosis. (cont.)
Strategies	Target population	Activities	Partners	Completion Date	Evaluation
Communication Campaign.	• People with arthritis	<ul> <li>Seek funding source for public health campaign.</li> <li>Evaluate effectiveness of existing public information campaign materials (CDC).</li> <li>Develop specific trailer or other materials as needed.</li> <li>Use TV, radio PSAs to the extent possible.</li> <li>Distribute information through other sources: shopping centers, churches, retirement communities, health fairs.</li> </ul>	CDC     AARP     Arthritis Foundation     Lupus Foundation     Public Health Nursing	Begin campaign 6 months after CDC campaign materials are available	At least a 50% increase in the number of calls to the Arthritis Foundation helpline from Alaskans     Request for brochures and other materials increased by 50% within 6 months of campaign launch
Establish an Arthritis Speakers Bureau.			See above		

GOAL 4: Improve health	care providers' com	GOAL 4: Improve health care providers' communication with clients about self-management techniques and available resources.	out self-management techn	niques and avail	lable resources.
Strategies	Target population	Activities	Partners	Completion Date	Evaluation
Increase health care providers' awareness of arthritis and osteoporosis resources.	Health care     providers —     specialists and     primary care     Pediatricians caring     for children with     arthritis	<ul> <li>Distribute available         brochures/videos to all public         health clinics.</li> <li>Distribute resource guide         and list of Internet resources         to providers.</li> <li>Distribute media campaign         materials to provider prior to         media launch.</li> <li>Incorporate information         about self-management         techniques and available         resources in CME, as         appropriate.</li> </ul>	• CDC • Arthritis Foundation • Lupus Foundation • Advisory Group	June 2003 and ongoing	Request for at least a quarter of the number of brochures originally distributed to providers by June 2003     Request for brochures and other materials increased by 50% within 6 months of campaign launch     Pre- and postintervention survey of primary health care providers
Establish an Arthritis Speakers Bureau.			See above		

	Evaluation	• Completion of 2 year schedule of CME activities by June 2003	• Completion of 2 year schedule of CME activities by June 2003		
eoporosis.	Completion Date	June 2003	June 2003	-	1
ment of arthritis and ost	Partners	<ul> <li>Hospitals</li> <li>Pharmaceutical companies</li> <li>Arthritis Foundation</li> <li>State chapters of appropriate medical associations</li> </ul>	<ul> <li>Medical associations</li> <li>Lupus Foundation</li> <li>Arthritis Foundation</li> <li>Advisory Group</li> <li>Pharmaceutical companies</li> </ul>	See above	See above
GOAL 5: Educate health care providers about proper diagnosis and treatment of arthritis and osteoporosis.	Activities	<ul> <li>Find funding for ongoing schedule of CME opportunities:</li> <li>Journal clubs</li> <li>Dinner lectures</li> <li>Grand rounds</li> </ul>	<ul> <li>Explore possibility of one- on-one CME for credit with traveling specialist.</li> <li>Explore use of distance education techniques for CME credit.</li> </ul>		
care providers about	Target population	Health care     providers     Other allied health     providers	Rural health care providers     Other providers including physical therapists, occupational therapists, health educators, pediatricians, etc.		
GOAL 5: Educate health	Strategies	Establish a regular schedule of continuing education opportunities for physicians in larger population centers.	Explore other ways to deliver continuing education to providers, especially those in rural settings.	By 2003, distribute information about osteoporosis and fracture prevention to health care providers.	Increase the number of risk assessments for osteoporosis and falls in assisted living facilities.

GOAL 6: Monitor the impact of arthritis and osteoporosis in Alaska over time.	act of arthritis and	osteoporosis in Alaska over	time.		
Strategies	Target population	Activities	Partners	Completion Date	Evaluation
Ensure standard and consistent use of data terms.	<ul><li>Arthritis Program</li><li>Advisory Group</li><li>Research in Alaska</li></ul>	<ul> <li>Identify existing, reliable, and widely used definitions.</li> <li>Define terms in the plan.</li> </ul>	Advisory Group	May 2001 and ongoing	Definitions provided in plan     Research and studies conducted by Arthritis Program will use standard definitions
Monitor the quality of life for Alaskans with arthritis and osteoporosis.	<ul><li>Arthritis Program</li><li>Advisory Group</li><li>General population</li><li>Legislators</li></ul>	<ul> <li>Analyze BRFSS survey data for quality of life, and mental health for people with arthritis.</li> <li>Develop a long-range plan for inclusion of arthritis, osteoporosis and quality of life questions in the BRFSS.</li> </ul>	<ul> <li>Advisory Group</li> <li>BRFSS Program</li> <li>Chronic Disease Program</li> </ul>	September 2002 and periodically	• State of Arthritis in Alaska report completed by September 2002
Monitor the prevalence of risk factors for arthritis and osteoporosis.	Arthritis Program     Advisory Group     General population	Analyze BRFSS survey data for arthritis and osteoporosis risk factors, including BMI, physical activity, smoking.     Explore potential use of Department of Labor and Workforce Development data for occupational risks.	<ul> <li>Advisory Group</li> <li>BRFSS Program</li> <li>Chronic Disease Program</li> </ul>	September 2002 and ongoing	State of Arthritis in Alaska report completed by September 2002

(cont.)	Evaluation	State of Arthritis in Alaska report completed by September 2002	State of Arthritis in Alaska report completed by September 2002
	Completion Date	September 2002 and periodically	September 2002 and periodically
ıe.	Partners	<ul> <li>Department of Labor</li> <li>PRO-West</li> <li>Advisory Group</li> <li>Alaska Native Health Board</li> <li>Hospitals</li> </ul>	<ul> <li>Medical associations</li> <li>Advisory Group</li> <li>Pharmacies</li> <li>Hospitals</li> </ul>
GOAL 6: Monitor the impact of arthritis and osteoporosis in Alaska over time.	Activities	<ul> <li>Use current estimate methods to develop Alaska specific estimates.</li> <li>Analyze Medicaid and hospital admissions data.</li> <li>Evaluate prevalence in rural/urban Alaska Native populations.</li> <li>Advocate for a statewide uniform hospital discharge data reporting system that includes arthritis and osteoporosis diagnosis and procedure codes.</li> </ul>	<ul> <li>Determine a high, low and average cost of arthritis medications for patient scenarios.</li> <li>Estimate costs of arthritis/ osteoporosis related hospitalizations.</li> <li>Estimate a cost per person for people with arthritis and osteoporosis.</li> <li>Estimate a total statewide cost of arthritis and osteoporosis.</li> </ul>
	Target population	<ul> <li>Arthritis Program</li> <li>Advisory Group</li> <li>General population</li> <li>Legislators</li> </ul>	Advisory Group     General population     Legislators
GOAL 6: Monitor the impa	Strategies	Develop current and future estimate of arthritis and osteoporosis prevalence in Alaska.	Estimate the costs associated with arthritis and osteoporosis.

## Appendix B - Glossary of Key Words

**arthritis** – The term arthritis encompasses over 100 different diseases and conditions. Generally, arthritis refers to conditions that affect joints, the surrounding tissues and other connective tissues.

For the purposes of evaluating arthritis data in Alaska, two distinct definitions of arthritis will be used:

1. self-reported arthritis — Data gathered in any Arthritis Program supported surveys will use the definition of arthritis developed by the Centers for Disease Control and Prevention to analyze Behavioral Risk Factor Surveillance System data: a person who reports chronic joint symptoms *or* a doctor diagnosis (see below).

- **chronic joint symptoms** Defined as those answering "yes" to two questions "During the past 12 months, have you had pain, aching, stiffness or swelling in or around a joint?" *and* "Were these symptoms present on most days for at least one month?"
- **doctor diagnosis** Defined as those answering "yes" to the following question: "Have you ever been told by a doctor that you have arthritis?"
- **2. arthritis defined by diagnostic codes** Data gathered from records that code the patients' diagnosis. The Arthritis Program will use the National Arthritis Data Workgroup (NADW) definition that lists a set of ICD diagnostic codes that represent all potential diagnoses for arthritis and other rheumatic conditions.

\_\_\_\_\_

**ankylosing spondylitis\*** – A rheumatic disease that causes arthritis of the spine and sacroiliac joints and, at times, inflammation of the eyes and heart valves.

**arthritis prevalence** – The number of people living with arthritis in a population at a specific time.

**body mass index (BMI)** – A measure of weight that is calculated by using the formula: weight in kilograms divided by height in meters squared (BMI =  $kg/m^2$ ).

```
overweight - BMI 25.0-29.9 obese - BMI \ge 30.0
```

**bursa\*** - A small sac of tissue located between bone and other moving structures such as muscles, skin, or tendons. The bursa contains a lubricating fluid that allows smooth gliding between these structures.

**bursitis\*** - A condition involving inflammation of the bursae.

cartilage\* - A resilient tissue that covers and cushions the ends of the bones and absorbs shock.

**collagen\*** - The main structural protein of skin, bones, tendons, cartilage, and connective tissue.

**fibromyalgia\*** - A chronic disorder characterized by widespread musculoskeletal pain, fatigue, and tenderness in localized areas of the neck, spine, shoulders, and hips called "tender points."

**gout\*** - A type of arthritis resulting from deposits of needle-like crystals of uric acid in the connective tissue, joint spaces, or both.

**infectious arthritis\*** - Forms of arthritis caused by infectious agents, such as bacteria or viruses.

**inflammation\*** - A typical reaction of tissue to injury or disease. It is marked by four signs: swelling, redness, heat, and pain.

**joint\*** - The place where two or more bones are joined. Most joints are composed of cartilage, joint space, fibrous capsule, synovium, and ligaments.

**joint space\*** - The area enclosed within the fibrous capsule and synovium.

**ligaments\*** - Stretchy bands of cord-like tissues that connect bone to bone.

**lupus** (**systemic lupus erythematosus**) – A type of immune disorder known as an autoimmune disease that can lead to inflammation of and damage to joints, skin, kidneys, heart, lungs, blood vessels, and brain.

**lyme disease\*** - A disease caused by a bacterium in which arthritis is often a prominent symptom. Rash, heart disease, and nervous system involvement may also occur.

morbidity – Illness.

**non-steroidal anti-inflammatory drugs (NSAIDs)\*** – A group of medications, including aspirin, ibuprofen, and related drugs, used to reduce inflammation that causes joint pain, stiffness, and swelling.

**Obese** – Body mass index (BMI) greater than or equal to 30 kg/m<sup>2</sup>

**osteoarthritis\*** - A type of arthritis that causes the cartilage in the joints to fray and wear. In extreme cases, the cartilage may wear away completely.

**overweight** – Body mass index (BMI) within the range of 25.0 to 29.9 kg/m<sup>2</sup>.

**polymyalgia rheumatica\*** - A rheumatic disease that involves tendons, muscles, ligaments, and tissues around the joints. Pain, aching, and morning stiffness in the neck, shoulders, lower back, and hips characterize the disease. It is sometimes the first sign of giant cell arteritis (a disease of the arteries characterized by inflammation, weakness, weight loss, and fever).

**psoriatic arthritis\*** - Joint inflammation that occurs in about 5 to 10 percent of people with psoriasis (a common skin disorder).

**reactive arthritis\*** - A form of arthritis that develops after an infection involving the lower urinary tract, bowel, or other organs.

**rheumatic\*** - A term referring to a disorder or condition that causes pain or stiffness in the joints, muscles, or bone.

**rheumatoid arthritis\*** - An inflammatory disease of the synovium, or lining of the joint, that results in pain, stiffness, swelling, deformity, and loss of function in the joints.

**rheumatologist\*** - A doctor who specialized in diagnosing and treating disorders that affect the joints, muscles, tendons, ligaments, and bones.

**risk factor\*** - Something that increases a person's chance of developing a disease, such as age, gender, ethnicity, and genetics (family history).

**scleroderma\*** - A disease of the connective tissues and blood vessels that leads to hardening of the skin. Scleroderma can also damage internal organs such as the kidneys, lungs, heart, or gastrointestinal tract.

**self management** – The set of beliefs and behaviors that people with arthritis use to manage their condition and to achieve or maintain their optimal health status or quality of life. Self management activities include but are not limited to:

- obtaining an accurate diagnosis
- participating in self management education
- engaging in appropriate physical activity and exercise
- achieving and maintaining an appropriate weight
- using appropriate medications and pain/stress management techniques as necessary.

**synovial fluid\*** - Fluid released into movable joints by surrounding membranes. The fluid lubricates the joint and reduces friction.

**synovium\*** - A thin membrane that lines a joint and releases a fluid that allows the joint to move easily.

tendinitis\* - Inflammation of tendons caused by overuse, injury, or related rheumatic conditions.

tendon\* - Tough, fibrous cords of tissue that connect muscle to bone.

## References

- National Institutes of Health, National Institute of Arthritis and Musculoskeletal and Skin Disorders.

  Handout on Health: Osteoarthritis. http://www.niams.nih.gov/hi/topics/athritis/oahandout.htm Sept. 19, 2001.
- <sup>2</sup> National Institutes of Health, National Institute of Arthritis and Musculoskeletal and Skin Disorders. Handout on Health: Rheumatoid Arthritis. http://www.niams.nih.gov/hi/topics/arthritis/rahandout.htm Sept. 19, 2001.
- <sup>3</sup> National Institutes of Health, National Institute of Arthritis and Musculoskeletal and Skin Disorders. Questions and Answers about Fibromyalgia. www.nih.gov/niams/healthinfo/fibrofs.htm Sept. 19, 2001.
- <sup>4</sup> National Institutes of Health, National Institute of Arthritis and Musculoskeletal and Skin Disorders. Handout on Health: Systemic Lupus Erythematosus. http://www.niams.nih.gov/hi/topics/lupus/slehandout/index.htm Sept. 19, 2001.
- <sup>5</sup> National Institutes of Health, National Institute of Arthritis and Musculoskeletal and Skin Disorders. Questions and Answers about Arthritis and Rheumatic Diseases. www.nih.gov/niams/healthinfo/artrheu.htm Sept. 19, 2001.
- <sup>6</sup> Osteoporosis Prevention, Diagnosis, and Therapy. NIH Consensus Statement 2000 March 27-29; 17(1):1-36. http://odp.od.nih.gov/consensus/cons/111/111\_statement.htm. Sept 19, 2001.
- <sup>7</sup> CDC. Reducing falls and resulting hip fractures among older women. *MMWR* 49(RR02):1-12, 2000. www.cdc.gov/mmwr/preview/mmwrhtml/rr4902a2.htm Sept 19, 2001.
- <sup>8</sup> Arthritis Foundation. 2001 Drug Guide. Arthritis Today Supplement. 2001. www.arthritis.org/conditions/ DrugGuide/default.asp. Sept 19, 2001.
- <sup>9</sup> CDC. Prevalence of Arthritis, United States, 1997. MMWR 2001; 50(17):334-346. www.cdc.gov/mmwr/preview/mmwrhtml/mm5017a2.htm Sept 19, 2001.
- <sup>10</sup> CDC. Prevalence of disabilities and associated health conditions United States, 1991-1992. *MMWR* 1994; 43(40):730-1,737-9. www.cdc.gov/mmwr/preview/mmwrhtml/00033002.htm Sept 19, 2001.
- <sup>11</sup> Birnbaum HG, Barton M, Greenberg PE, Sisitsky T, Auerbach R, Wanke LA, Buatti MC. Direct and indirect costs of rheumatoid arthritis to an employer. *J Occup Environ Med*. 2000; 42(6):588-596.
- <sup>12</sup> CDC. Arthritis prevalence and activity limitation United States, 1990. *MMWR* 1994; 43(24): 433-438. www.cdc.gov/mmwr/preview/mmwrhtml/00031480.htm Sept 19, 2001.
- <sup>13</sup> Felson DT, Lawrence RC, Dieppe PA, et al. Osteoarthritis: New Insights Part One: the disease and its risk factors. *Annals of Internal Medicine* 2000; 133(8):635-46.
- <sup>14</sup> Heliovaara M, Aho K, Aromaa A, Knekt P, Reunanen A. Smoking and risk of rheumatoid arthritis. *Journal of Rheumatology.* 1993; 20(11):1830-5.
- <sup>15</sup> Saag KG, Cerhan JR, Kolluri S, Ohashi K, Hunninghake GW, Schwartz DA. Cigarette smoking and rheumatoid arthritis severity. *Annals of the Rheumatic Diseases*. 1997; 56(8):463-469.

- <sup>16</sup> Alaska Department of Labor, Research and Analysis Section, Demographics Unit.—http://www.labor.state.ak.us/research/ Jan 21, 2001.
- <sup>17</sup> Arthritis Foundation, Association of State and Territorial Health Officials, Centers for Disease Control and Prevention. National Arthritis Action Plan: a public health strategy. 1999. http://www.cdc.gov/nccdphp/pdf/naap.pdf Sept 19, 2001.
- <sup>18</sup> Bureau of Economic Analysis, Bureau of Labor Statistics, National Agricultural Statistics Service, National Center for Health Statistics, U.S. Census Bureau, 2001. www.census.gov/ Sept 19, 2001.
- <sup>19</sup> Lawrence RC, Helmick CG, Arnett FC, et al. Estimates of the prevalence of arthritis and selected musculoskeletal disorders in the United States. *Arthritis and Rheumatism* 1998; 41(5): 778-799.
- <sup>20</sup> Boyer GS, Benevolenskaya LI, Templin DW, Erdesz S, Bowler A, Alexeeva LI, Goring WP, Krylov MY, Mylov NM. Prevalence of rheumatoid arthritis in circumpolar native populations. *J Rheumatol* 1998; 25:23-9.
- <sup>21</sup> Boyer GS, Templin DW, Lanier AP. Rheumatic disease in Alaskan Indians of the southeast coast: high prevalence of rheumatoid arthritis and systemic lupus erythematosus. *J Rheumatol* 1991;18:1477-83.
- <sup>22</sup> Boyer GS, Lanier AP, Templin DW. Prevalence rates of spondyloarthropathies, rheumatoid arthritis, and other rheumatic disorders in an Alaskan Inupiat Eskimo population. *J Rheumatol* 1988;15:678-83.
- <sup>23</sup> Alaska Department of Labor and Workforce Development. Nonfatal Occupational Injuries and Illnesses: industry rates and counts, Alaska 1997-1998. 1999. www.labor.state.ak.us/research/cfoi/nfpub.pdf Sept 19, 2001.
- <sup>24</sup> Alaska Department of Labor and Workforce Development. Alaska Occupational Injury and Illness Profiles: worker demographics and case characteristic counts, 1994-1999. May 21, 2001. www.labor.state.ak.us/research/cfoi/rate.pdf Sept 19, 2001.
- <sup>25</sup> U.S. Department of Health and Human Services. *Healthy People 2010: Understanding and Improving Health*. 2nd ed. Washington, DC: U.S. Government Printing Office, November 2000. www.health.gov/healthypeople/Document Sep 19, 2001.
- <sup>26</sup> National Institutes of Health, Osteoporosis and Related Bone Diseases National Resource Center. Fast Facts on Osteoporosis. www.osteo.org/osteofastfact.html. Sep 19, 2001.
- <sup>27</sup> U.S. Department of Health and Human Services. *Physical Activity and Health: A report of the Surgeon General*. Atlanta, GA: US Department of Health and Human Services, Centers for Disease Control and Prevention, National Center for Chronic Disease Prevention and Health Promotion, 1996 pg 130. www.cdc.gov/nccdphp/sgr/sgr.htm Sept 19, 2001.
- <sup>28</sup> National Center for Health Statistics. Health, United States, 1999, with health and aging chartbook. Hyattsville, Maryland. pg. 44. www.cdc.gov/nchs/data/hus99cht.pdf. Sept 19, 2001.
- <sup>29</sup> National Institutes of Health. Osteoporosis prevention, diagnosis, and therapy. NIH Consensus Statement 2000 March 27-29; 17(1):1-36. http://odp.od.nih.gov/consensus/cons/111/111\_statement.htm Sept 19, 2001.

- <sup>30</sup> Looker AC, Orwoll ES, Johnston CC, et al. Prevalence of low femoral bone density in older U.S. adults from NHANES III. *Journal of Bone and Mineral Research* 1997; 12(11):1761-1768.
- <sup>31</sup> National Osteoporosis Foundation. Osteoporosis: disease statistics. www.nof.org/osteoporosis/stats.htm Sept 19, 2001.
- <sup>32</sup> CDC. Incidence and Costs to Medicare of Fractures Among Medicare Beneficiaries Aged greater than or equal to 65 years United States, July 1991-June 1992. MMWR 1996; 45(41):877-883.
  www.cdc.gov/mmwr/preview/mmwrhtml/00044096.htm Sept 19, 2001.
- <sup>33</sup> National Institutes of Health. Osteoporosis and Related Bone Diseases National Resource Center. Osteoporosis and arthritis: two common but different conditions. www.osteo.org/arthr.html Sept 19, 2001.
- <sup>34</sup> Gilboe IM, Kvien TK, Haugeberg G, Husby G. Bone mineral density in systemic lupus erythematosus: comparison with rheumatoid arthritis and healthy controls. *Annals of Rhumatic Disesases* 2000; 59(2):110-115.
- <sup>35</sup> Lorig KR, Mazonson PD, Holman HR. Evidence suggesting that health education for self-management in patients with chronic arthritis has sustained health benefits while reducing health care costs. *Arthritis and Rheumatism* 1993; 36(4):439-446.
- <sup>36</sup> ACR Clinical Guidelines Committee. Guidelines for the management of rheumatoid arthritis. *Arthritis and Rheumatism* 1996; 39(5):713-722. www.rheumatology.org/research/guidelines/guidelines/ra-mgmt/ra-mgmt.html Sept 19, 2001.
- <sup>37</sup> U.S. Department of Health and Human Services, Public Health Service. *Healthy People 2010*. November 2000.
- <sup>38</sup> Helmick, CG, Lawrence RC, Pollard RA, et al. Arthritis and other rheumatic conditions: Who is affected now, who will be affected later? National Arthritis Data Workgroup *Arthritis Care and Research* 1995; 8:203-211.
- <sup>39</sup> LaPlante, M.P. Data on Disability from the National Health Interview Survey, 1983-1985. Washington, DC: U.S. National Institute on Disability and Rehabilitation Research, U.S. Department of Education, 1988.
- <sup>40</sup> Rao JK, Callahan LF, and Helmick CG. Characteristics of persons with self-reported arthritis and other rheumatic conditions who do not see a doctor. *Journal of Rheumatology* 1997; 24:169-173.
- <sup>41</sup> Ross PD. Clinical consequences of vertebral fractures. *American Journal of Medicine*. 1997; 103:30S-43S.

## **Abbreviations**

AARP American Association of Retired Persons

ACoA Alaska Commission on Aging

ADA American Diabetes Association

AF Arthritis Foundation

AHEC Alaska Health Education Consortium

AHELP Alaska Health Education Library Project

ANMC Alaska Native Medical Center

BMI Body Mass Index

BRFSS Behavioral Risk Factor Surveillance System

CDC Centers for Disease Control and Prevention

CEO Chief Executive Officer

CME Continuing Medical Education

CEU Continuing Education Units

EMS Emergency Medical Services

IHS Indian Health Services

HRQOL Health Related Quality of Life

KIC Ketchikan Indian Corporation

NPs Nurse Practitioners

OTs Occupational Therapists

PACE People with Arthritis Can Exercise

PH Public Health

PTs Physical Therapists

SLE Systemic lupus erythematosus (lupus)

SSDI Social Security Disability Insurance

UAA University of Alaska, Anchorage

WA/AK Washington/Alaska