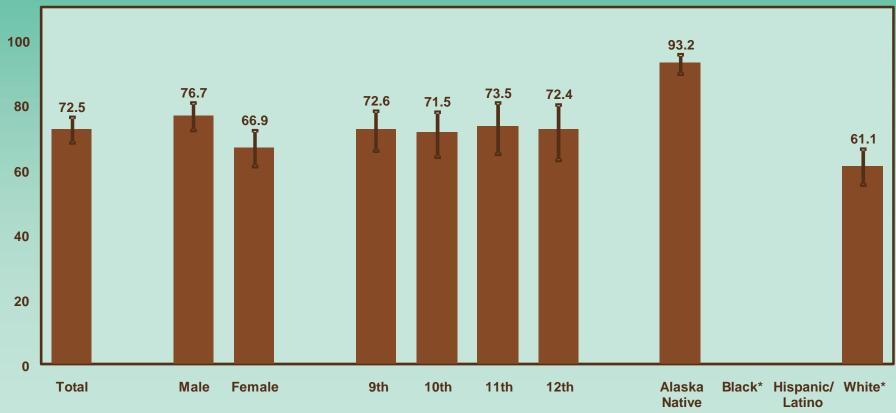
### Alaska (Recoded Race) High School Survey

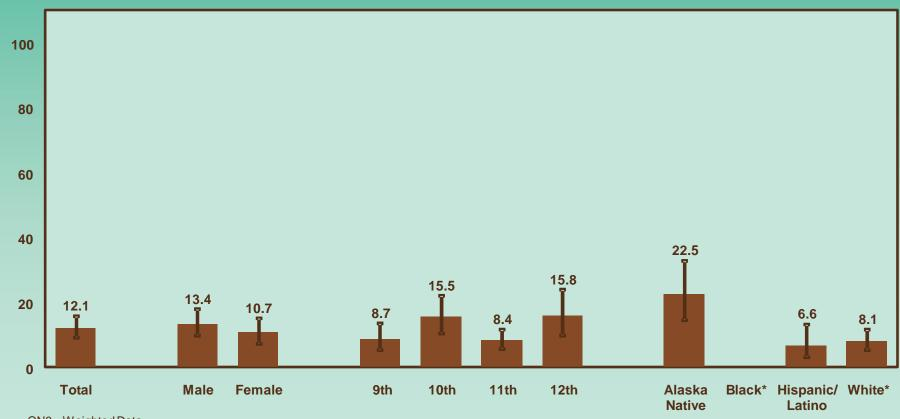
Among students who rode a bicycle during the past 12 months, the percentage who never or rarely wore a bicycle helmet



QN8 - Weighted Data \*Non-Hispanic.

### Alaska (Recoded Race) High School Survey

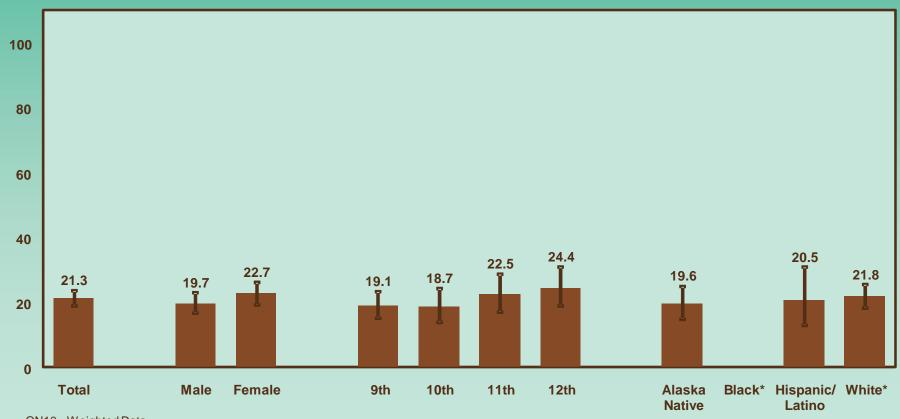
Percentage of students who never or rarely wore a seat belt when riding in a car driven by someone else



QN9 - Weighted Data \*Non-Hispanic.

### Alaska (Recoded Race) High School Survey

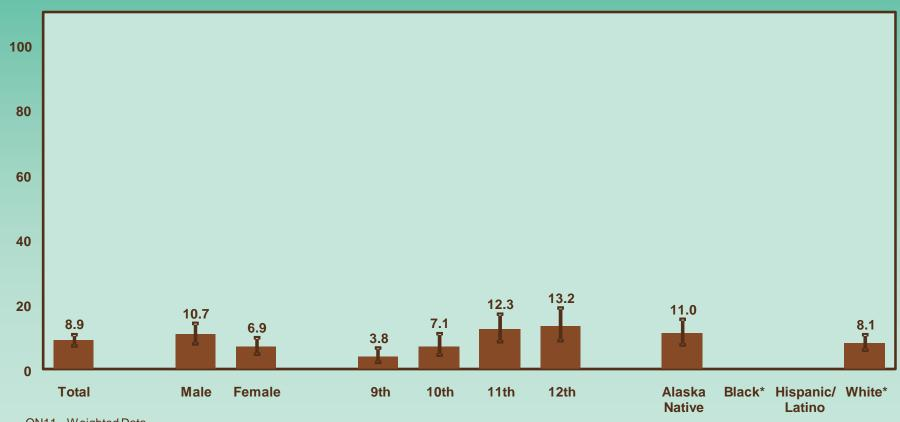
Percentage of students who rode one or more times during the past 30 days in a car or other vehicle driven by someone who had been drinking alcohol



QN10 - Weighted Data
\*Non-Hispanic.

### Alaska (Recoded Race) High School Survey

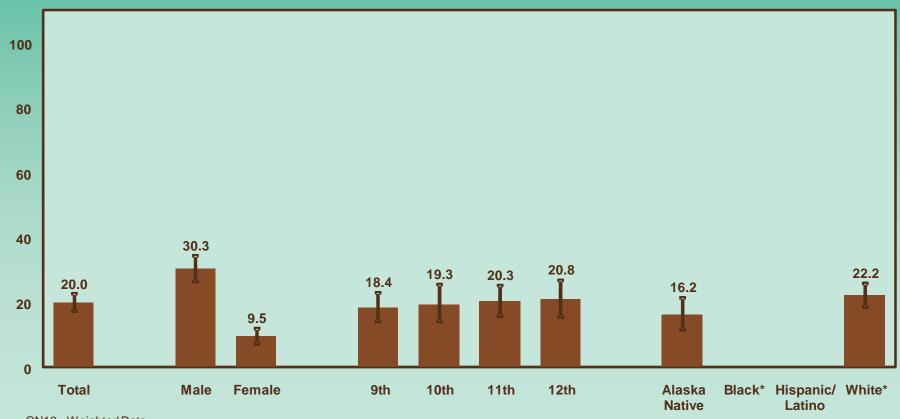
Percentage of students who drove a car or other vehicle one or more times during the past 30 days when they had been drinking alcohol



QN11 - Weighted Data
\*Non-Hispanic.
Missing bars indicate less than 100 students in the subgroup.

### Alaska (Recoded Race) High School Survey

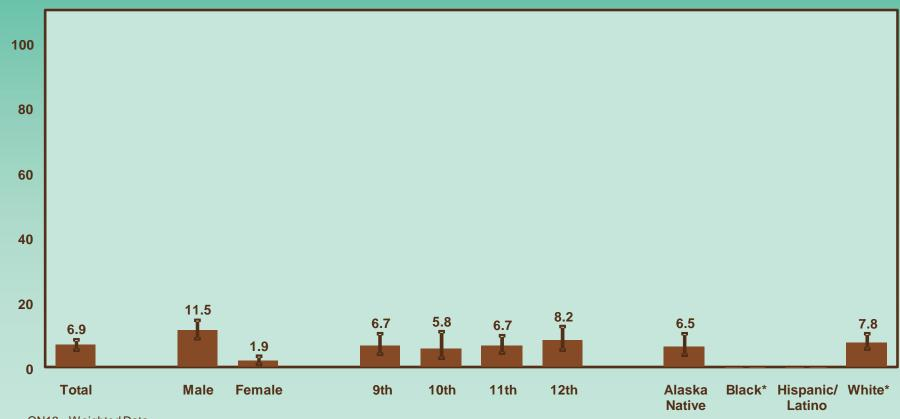
Percentage of students who carried a weapon such as a gun, knife, or club on one or more of the past 30 days



QN12 - Weighted Data
\*Non-Hispanic.
Missing bars indicate less than 100 students in the subgroup.

#### Alaska (Recoded Race) High School Survey

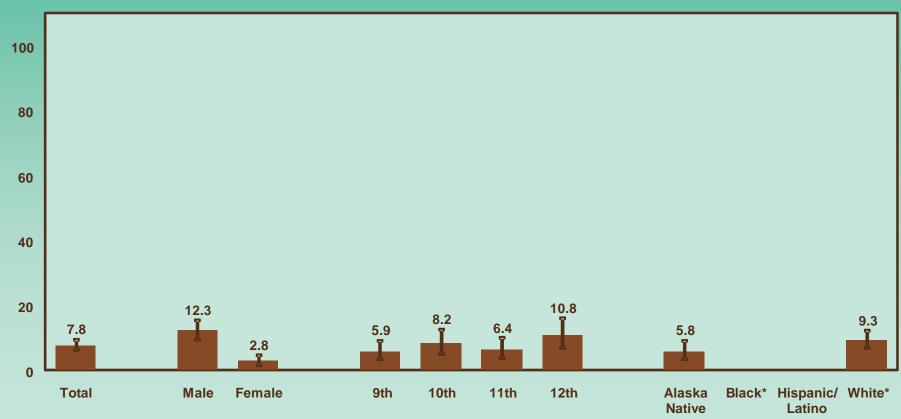
Percentage of students who carried a gun on one or more of the past 30 days



QN13 - Weighted Data
\*Non-Hispanic.
Missing bars indicate less than 100 students in the subgroup.

### Alaska (Recoded Race) High School Survey

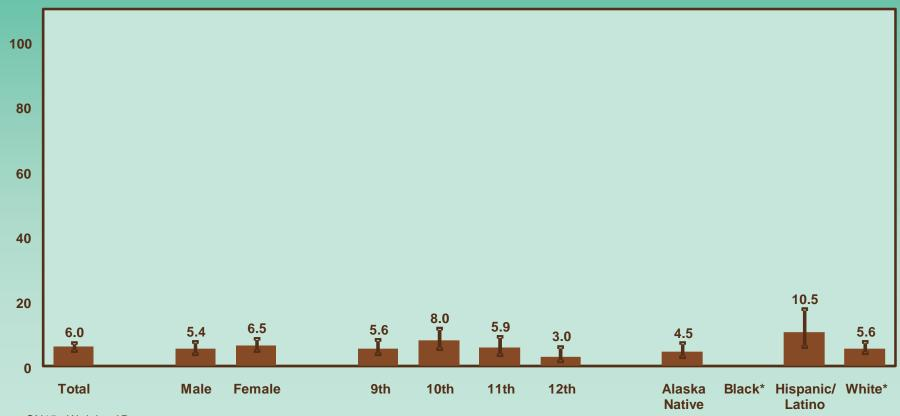
Percentage of students who carried a weapon such as a gun, knife, or club on school property on one or more of the past 30 days



QN14 - Weighted Data \*Non-Hispanic.

### Alaska (Recoded Race) High School Survey

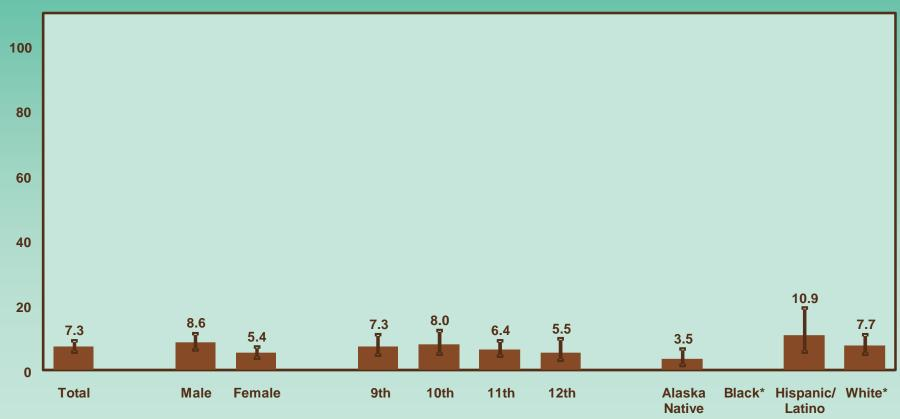
Percentage of students who did not go to school on one or more of the past 30 days because they felt they would be unsafe at school or on their way to or from school



QN15 - Weighted Data
\*Non-Hispanic.
Missing bars indicate less than 100 students in the subgroup.

### Alaska (Recoded Race) High School Survey

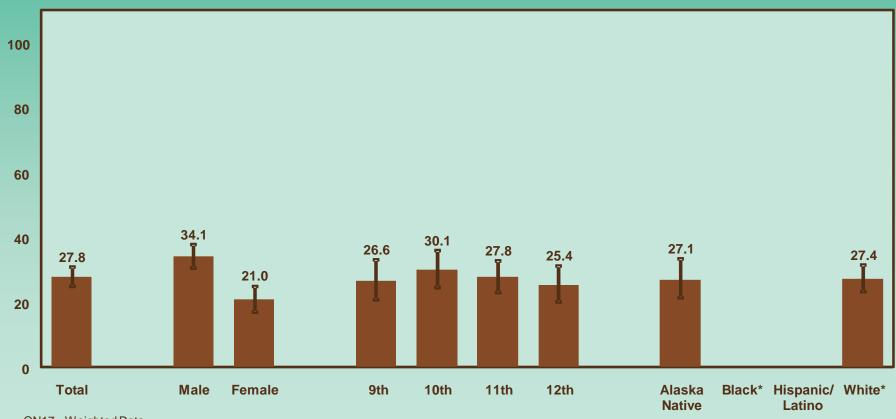
Percentage of students who had been threatened or injured with a weapon such as a gun, knife, or club on school property one or more times during the past 12 months



QN16 - Weighted Data
\*Non-Hispanic.
Missing bars indicate less than 100 students in the subgroup.

### Alaska (Recoded Race) High School Survey

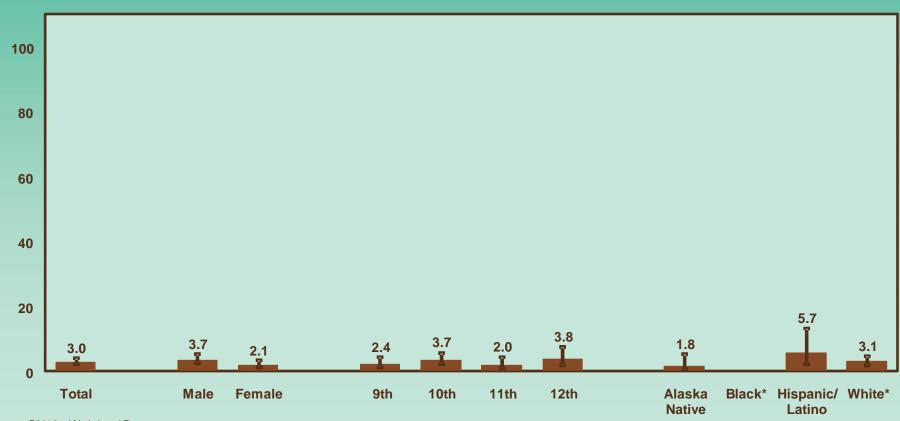
Percentage of students who were in a physical fight one or more times during the past 12 months



QN17 - Weighted Data
\*Non-Hispanic.

### Alaska (Recoded Race) High School Survey

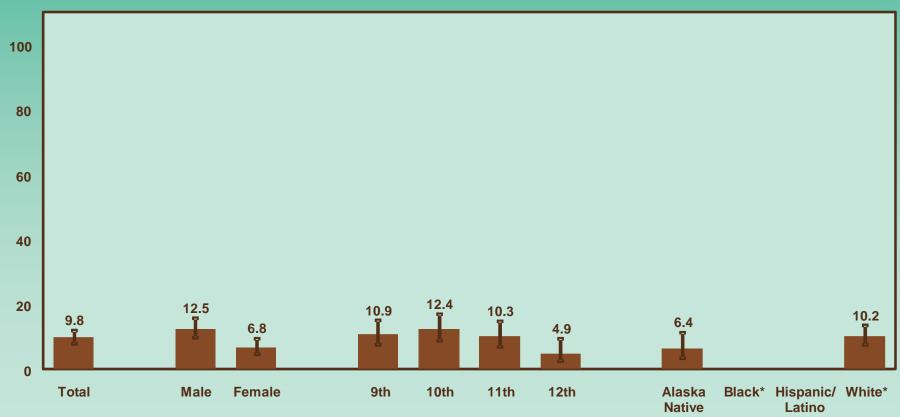
Percentage of students who were in a physical fight one or more times during the past 12 months in which they were injured and had to be treated by a doctor or nurse



QN18 - Weighted Data \*Non-Hispanic.

### Alaska (Recoded Race) High School Survey

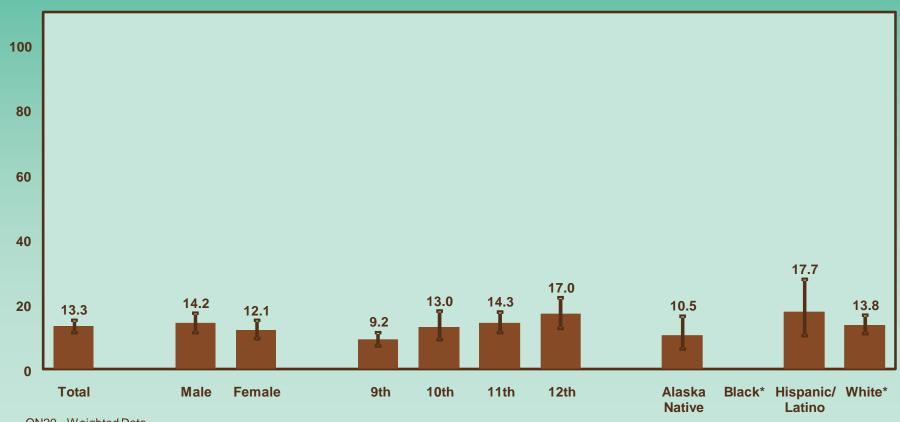
Percentage of students who were in a physical fight on school property one or more times during the past 12 months



QN19 - Weighted Data \*Non-Hispanic.

### Alaska (Recoded Race) High School Survey

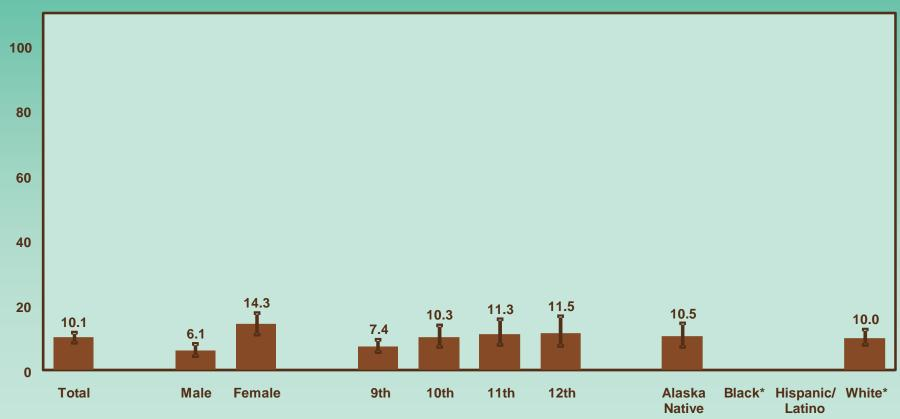
Percentage of students who were ever hit, slapped, or physically hurt on purpose by their boyfriend or girlfriend during the past 12 months



QN20 - Weighted Data \*Non-Hispanic.

### Alaska (Recoded Race) High School Survey

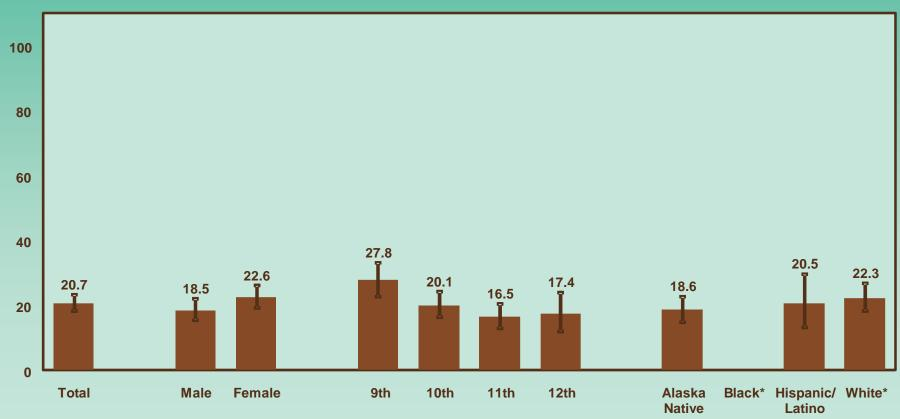
Percentage of students who had ever been physically forced to have sexual intercourse when they did not want to



QN21 - Weighted Data \*Non-Hispanic.

### Alaska (Recoded Race) High School Survey

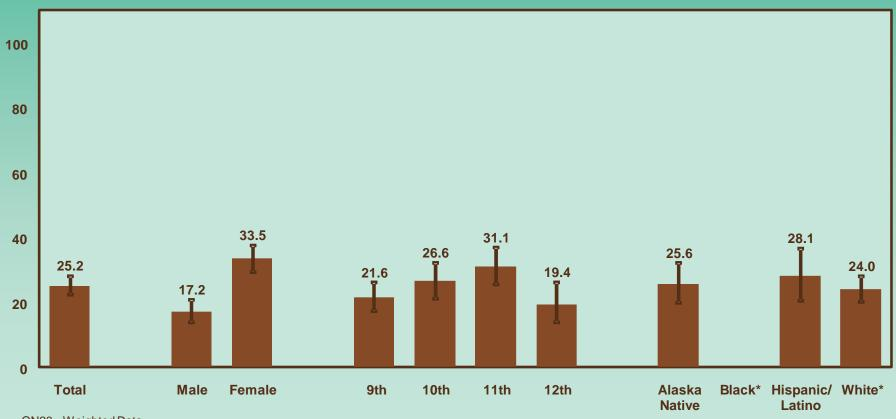
Percentage of students who had ever been bullied on school property during the past 12 months



QN22 - Weighted Data \*Non-Hispanic.

### Alaska (Recoded Race) High School Survey

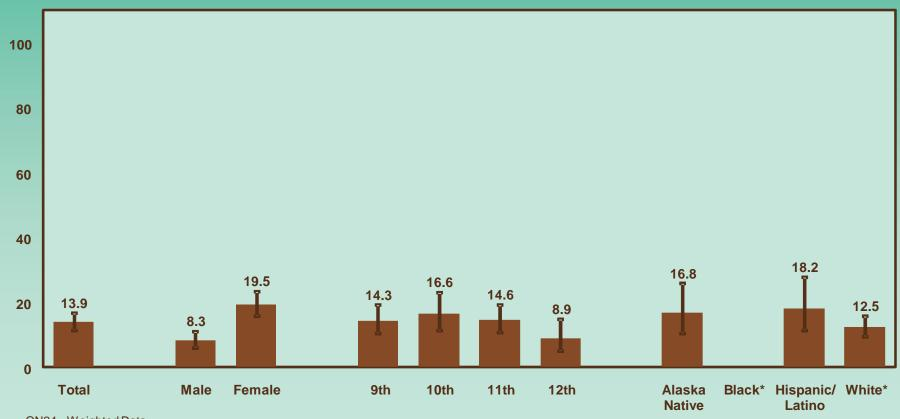
Percentage of students who felt so sad or hopeless almost every day for two weeks or more in a row that they stopped doing some usual activities during the past 12 months



QN23 - Weighted Data
\*Non-Hispanic.
Missing bars indicate less than 100 students in the subgroup.

### Alaska (Recoded Race) High School Survey

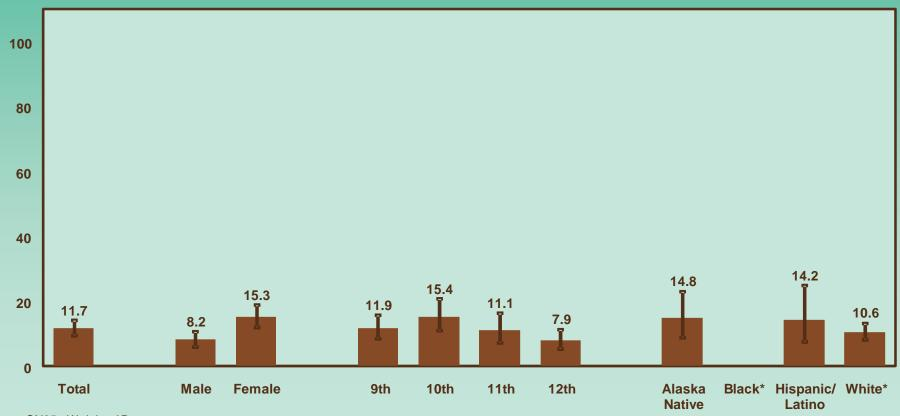
Percentage of students who seriously considered attempting suicide during the past 12 months



QN24 - Weighted Data
\*Non-Hispanic.
Missing bars indicate less than 100 students in the subgroup.

### Alaska (Recoded Race) High School Survey

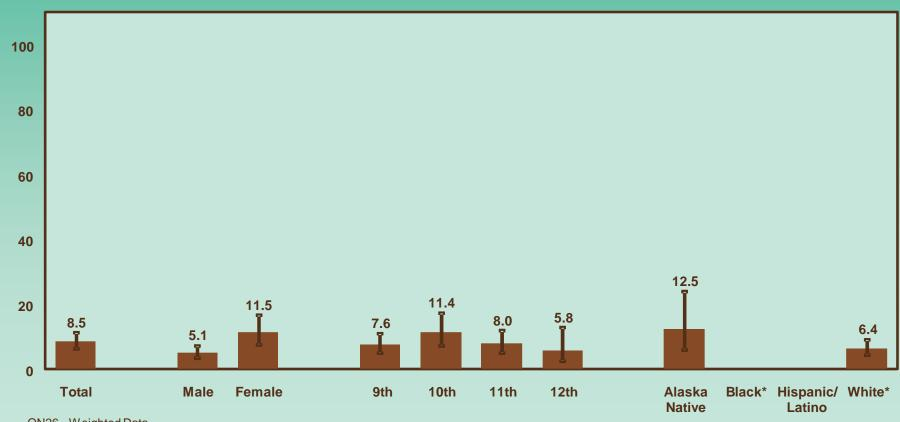
Percentage of students who made a plan about how they would attempt suicide during the past 12 months



QN25 - Weighted Data
\*Non-Hispanic.
Missing bars indicate less than 100 students in the subgroup.

### Alaska (Recoded Race) High School Survey

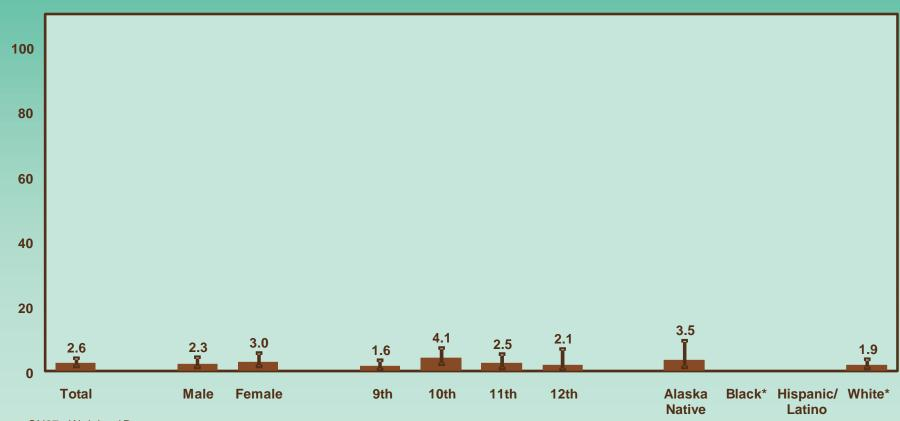
Percentage of students who actually attempted suicide one or more times during the past 12 months



QN26 - Weighted Data \*Non-Hispanic.

### Alaska (Recoded Race) High School Survey

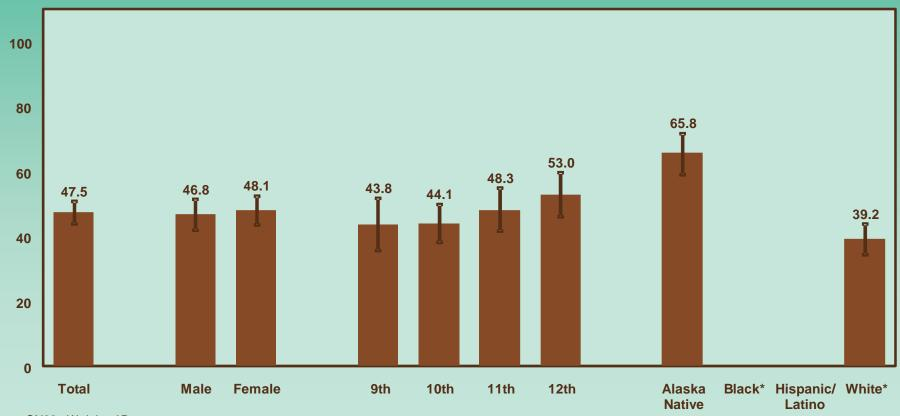
Percentage of students who made a suicide attempt during the past 12 months that resulted in an injury, poisoning, or overdose that had to be treated by a doctor or nurse



QN27 - Weighted Data \*Non-Hispanic.

### Alaska (Recoded Race) High School Survey

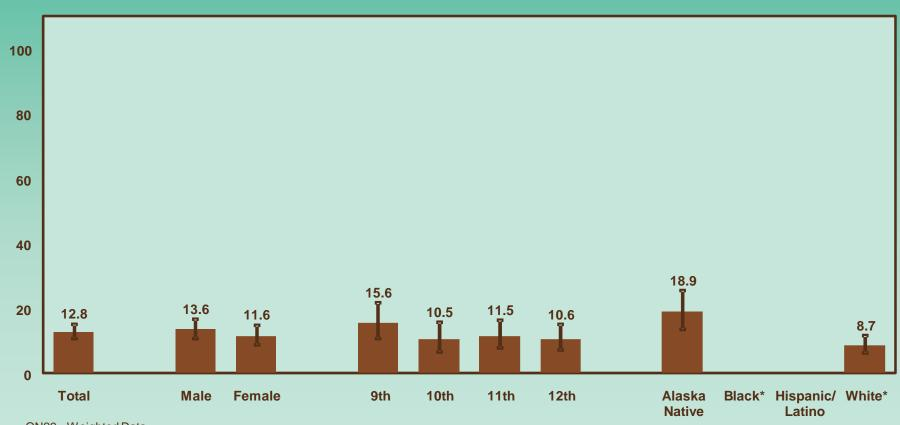
Percentage of students who ever tried cigarette smoking, even one or two puffs



QN28 - Weighted Data \*Non-Hispanic.

### Alaska (Recoded Race) High School Survey

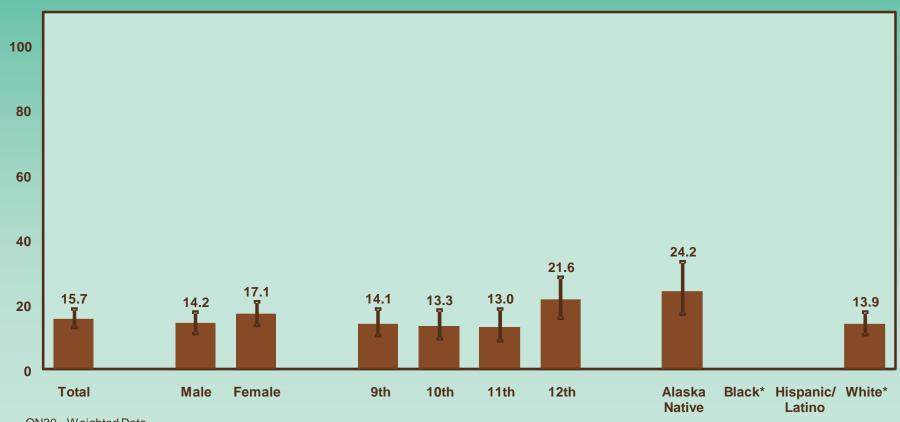
Percentage of students who smoked a whole cigarette for the first time before age 13 years



QN29 - Weighted Data \*Non-Hispanic.

### Alaska (Recoded Race) High School Survey

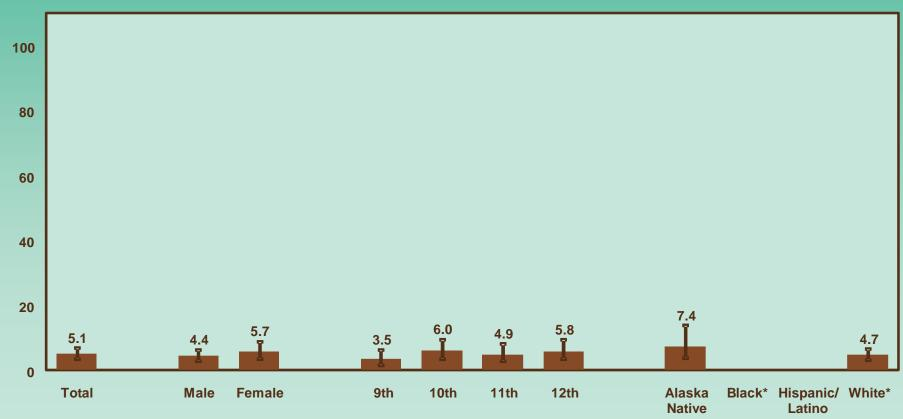
Percentage of students who smoked cigarettes on one or more of the past 30 days



QN30 - Weighted Data
\*Non-Hispanic.

### Alaska (Recoded Race) High School Survey

Percentage of students who smoked cigarettes on 20 or more of the past 30 days

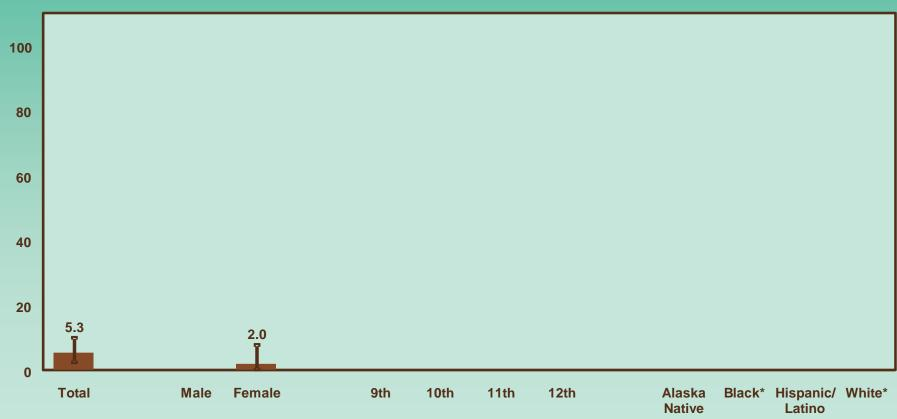


QNFRCIG - Weighted Data

\*Non-Hispanic.

### Alaska (Recoded Race) High School Survey

Among students who reported current cigarette use, the percentage who smoked more than 10 cigarettes per day on the days they smoked during the past 30 days

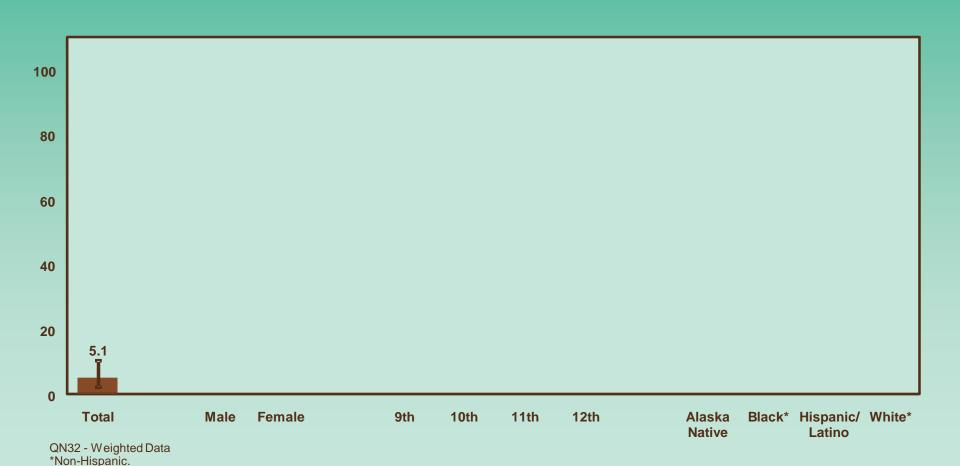


QN31 - Weighted Data
\*Non-Hispanic.

Missing bars indicate less than 100 students in the subgroup.

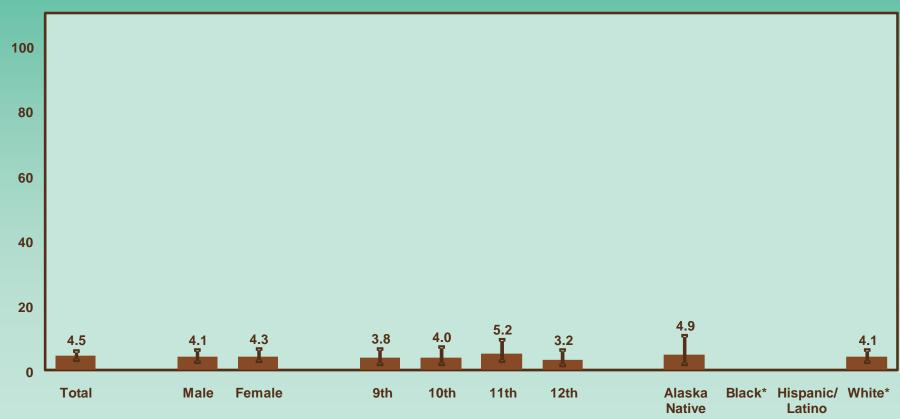
### Alaska (Recoded Race) High School Survey

Among students who were less than 18 years of age and who reported current cigarette use, the percentage who usually got their own cigarettes by buying them in a store or gas station during the past 30 days



### Alaska (Recoded Race) High School Survey

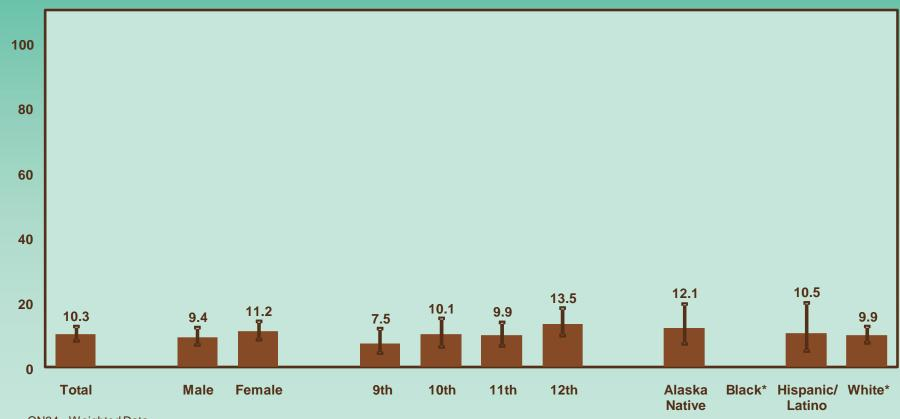
Percentage of students who smoked cigarettes on school property on one or more of the past 30 days



QN33 - Weighted Data \*Non-Hispanic.

### Alaska (Recoded Race) High School Survey

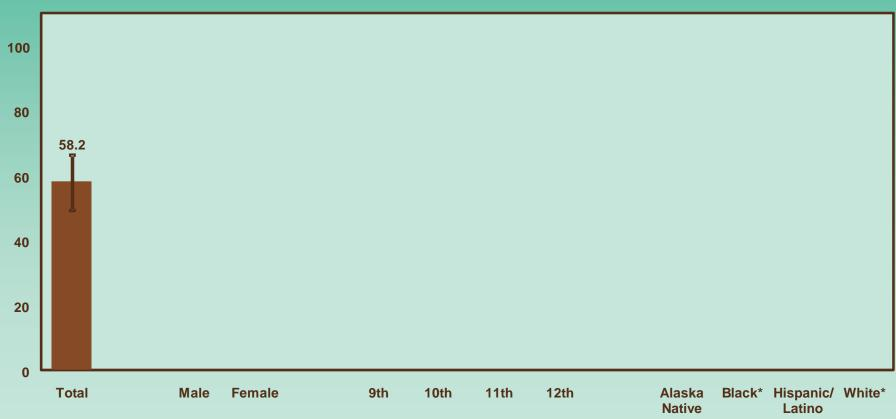
Percentage of students who ever smoked cigarettes daily, that is, at least one cigarette every day for 30 days



QN34 - Weighted Data \*Non-Hispanic.

### Alaska (Recoded Race) High School Survey

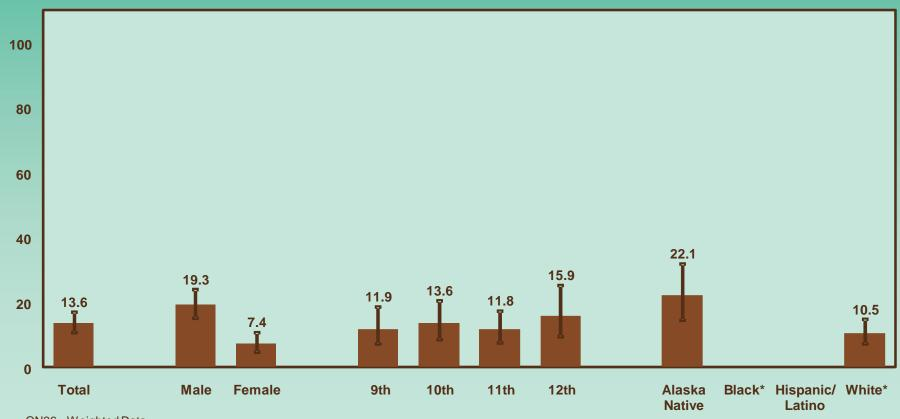
Among students who reported current cigarette use, the percentage who ever tried to quit smoking cigarettes during the past 12 months



QN35 - Weighted Data \*Non-Hispanic.

### Alaska (Recoded Race) High School Survey

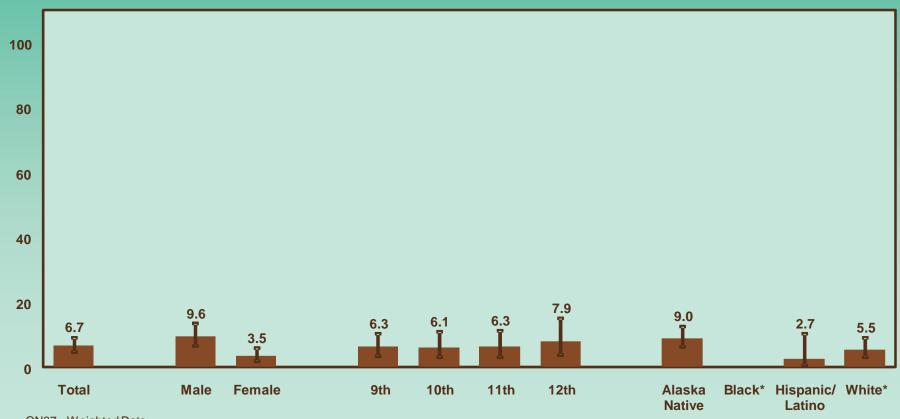
Percentage of students who used chewing tobacco, snuff, or dip on one or more of the past 30 days



QN36 - Weighted Data \*Non-Hispanic.

### Alaska (Recoded Race) High School Survey

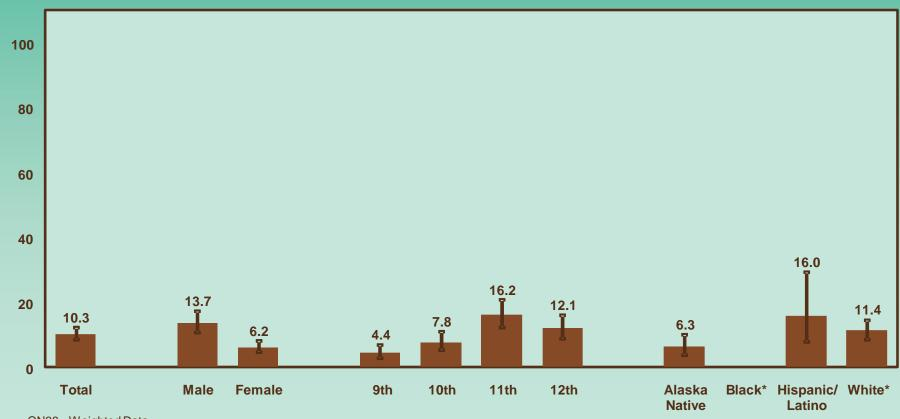
Percentage of students who used chewing tobacco, snuff, or dip on school property on one or more of the past 30 days



QN37 - Weighted Data
\*Non-Hispanic.
Missing bars indicate less than 100 students in the subgroup.

### Alaska (Recoded Race) High School Survey

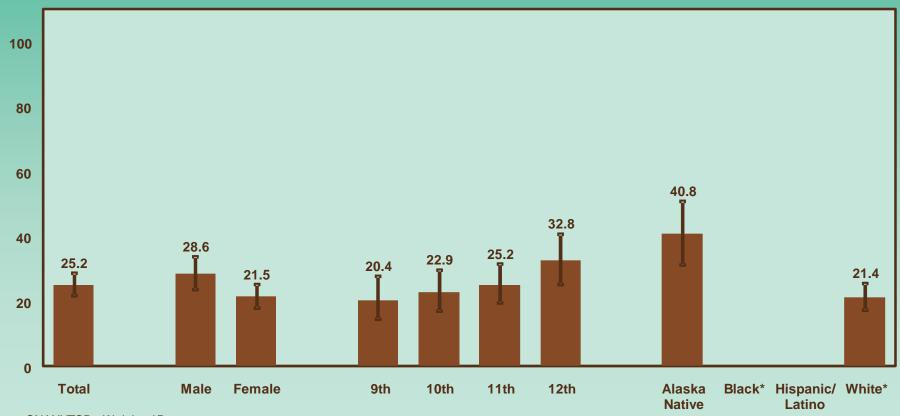
Percentage of students who smoked cigars, cigarillos, or little cigars on one or more of the past 30 days



QN38 - Weighted Data \*Non-Hispanic.

### Alaska (Recoded Race) High School Survey

Percentage of students who smoked cigarettes or cigars or used chewing tobacco, snuff, or dip on one or more of the past 30 days

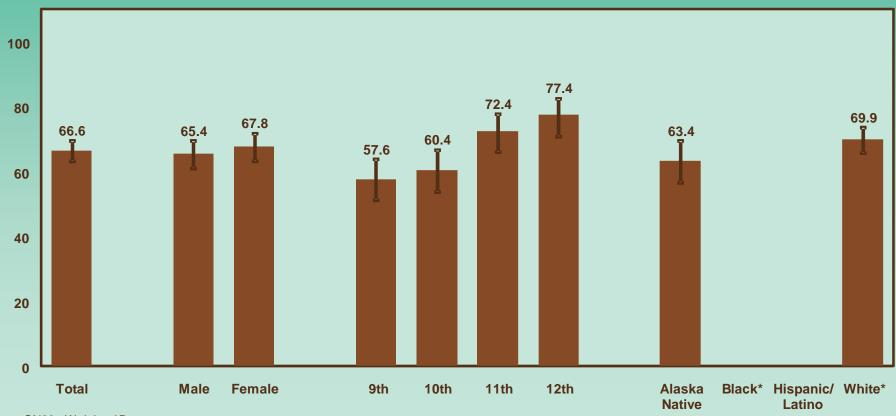


QNANYTOB - Weighted Data

\*Non-Hispanic.

### Alaska (Recoded Race) High School Survey

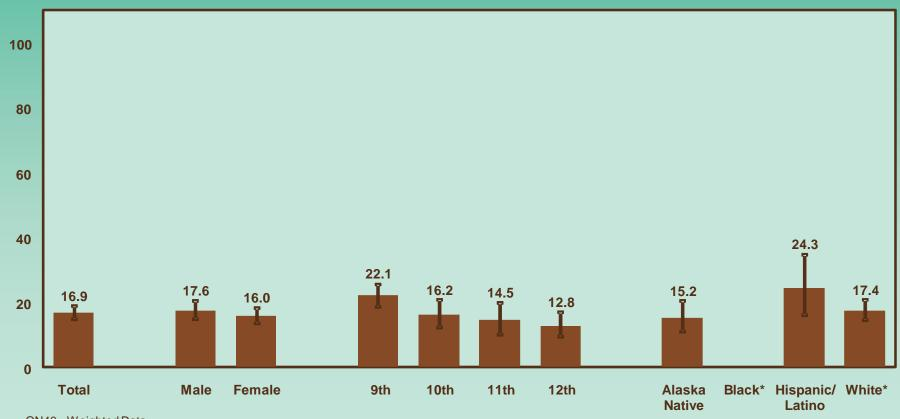
Percentage of students who had at least one drink of alcohol on one or more days during their life



QN39 - Weighted Data \*Non-Hispanic.

### Alaska (Recoded Race) High School Survey

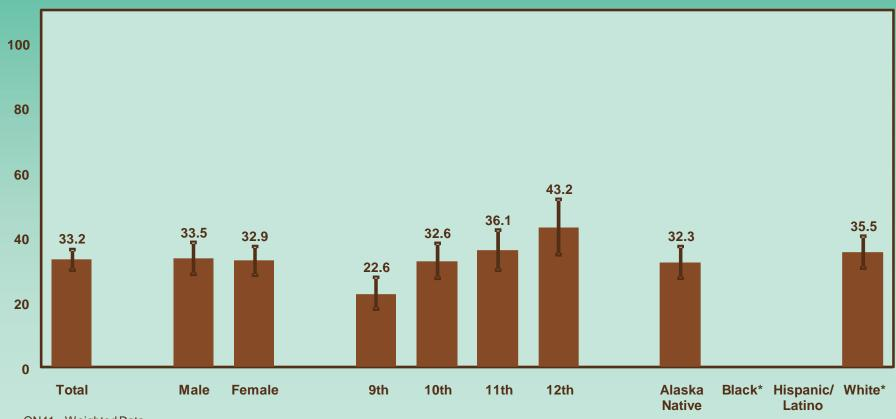
Percentage of students who had their first drink of alcohol other than a few sips before age 13 years



QN40 - Weighted Data \*Non-Hispanic.

### Alaska (Recoded Race) High School Survey

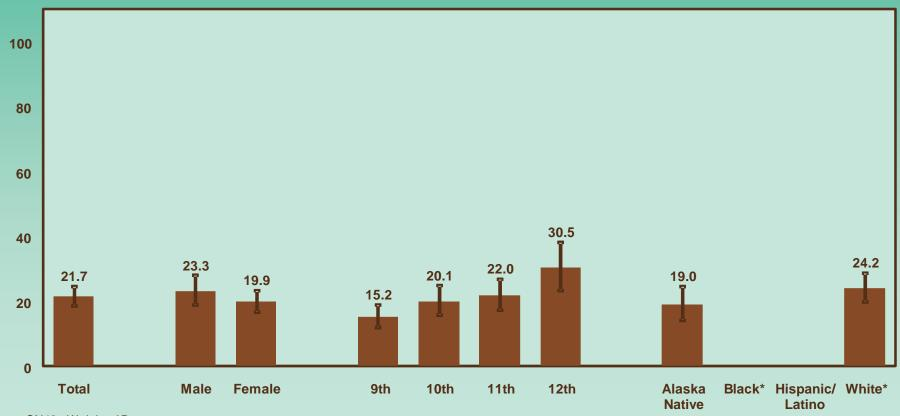
Percentage of students who had at least one drink of alcohol on one or more of the past 30 days



QN41 - Weighted Data \*Non-Hispanic.

#### Alaska (Recoded Race) High School Survey

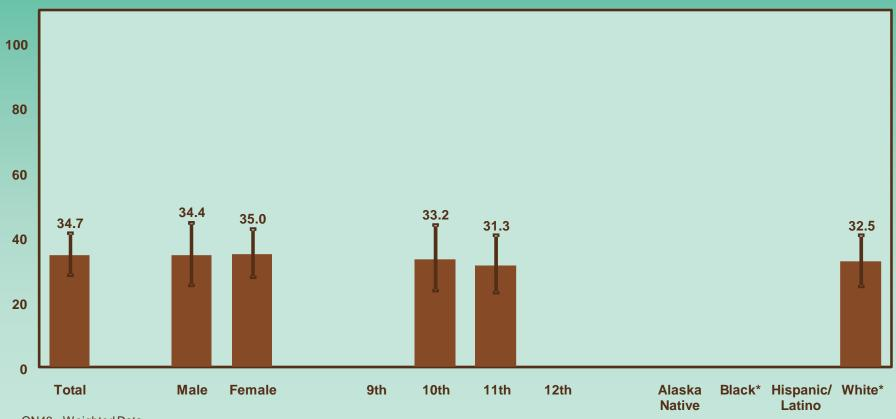
Percentage of students who had five or more drinks of alcohol in a row, that is, within a couple of hours, on one or more of the past 30 days



QN42 - Weighted Data
\*Non-Hispanic.
Missing bars indicate less than 100 students in the subgroup.

#### Alaska (Recoded Race) High School Survey

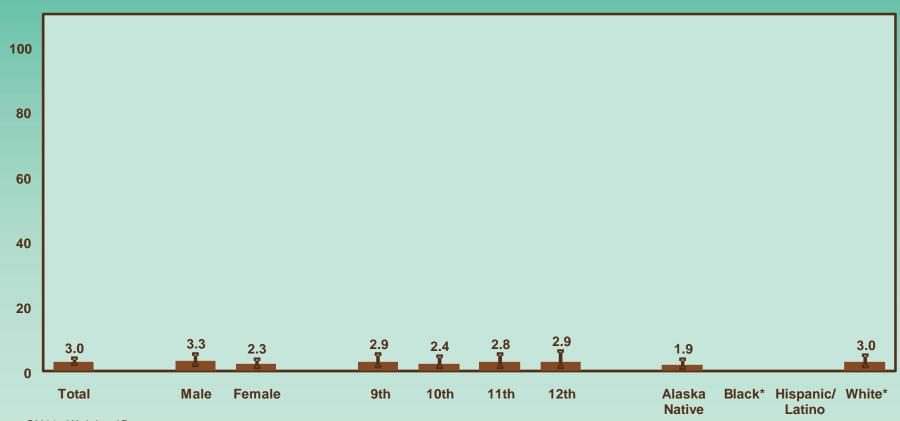
Among students who reported current alcohol use, the percentage who usually got the alcohol they drank from someone who gave it to them during the past 30 days



QN43 - Weighted Data \*Non-Hispanic.

### Alaska (Recoded Race) High School Survey

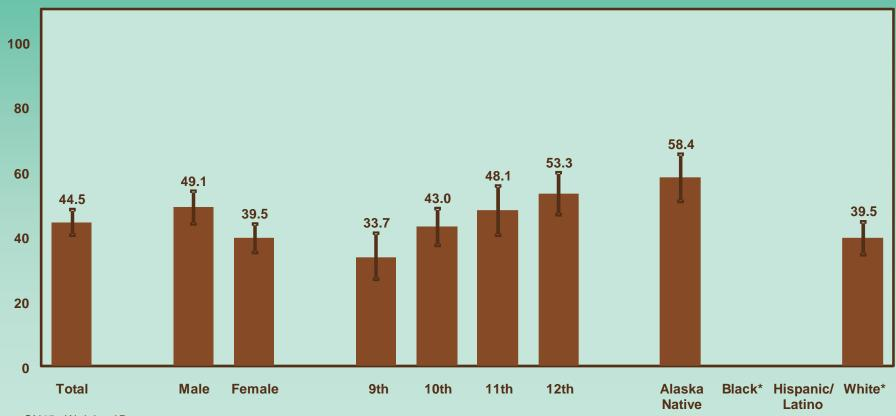
Percentage of students who had at least one drink of alcohol on school property on one or more of the past 30 days



QN44 - Weighted Data \*Non-Hispanic.

#### Alaska (Recoded Race) High School Survey

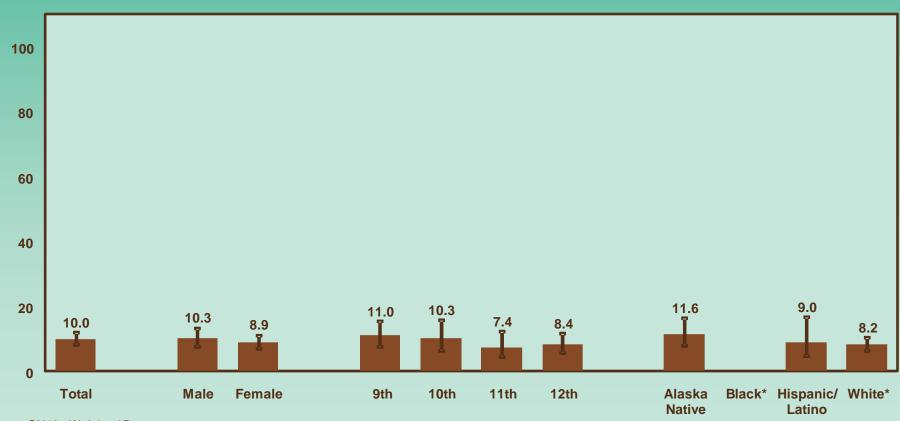
Percentage of students who used marijuana one or more times during their life



QN45 - Weighted Data \*Non-Hispanic.

### Alaska (Recoded Race) High School Survey

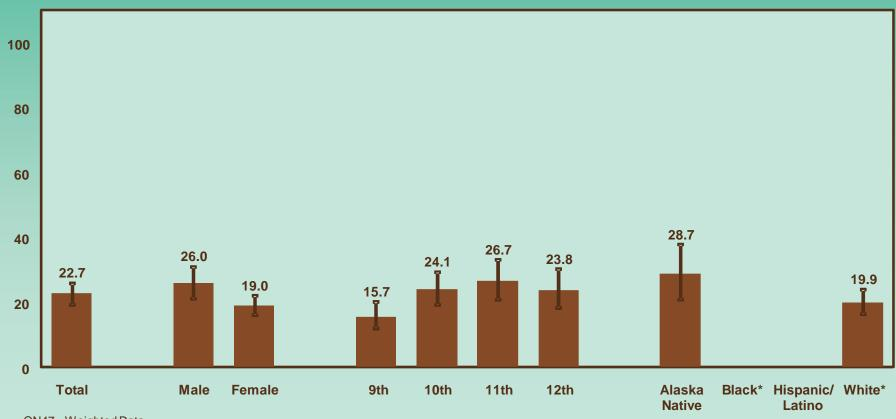
Percentage of students who tried marijuana for the first time before age 13 years



QN46 - Weighted Data \*Non-Hispanic.

#### Alaska (Recoded Race) High School Survey

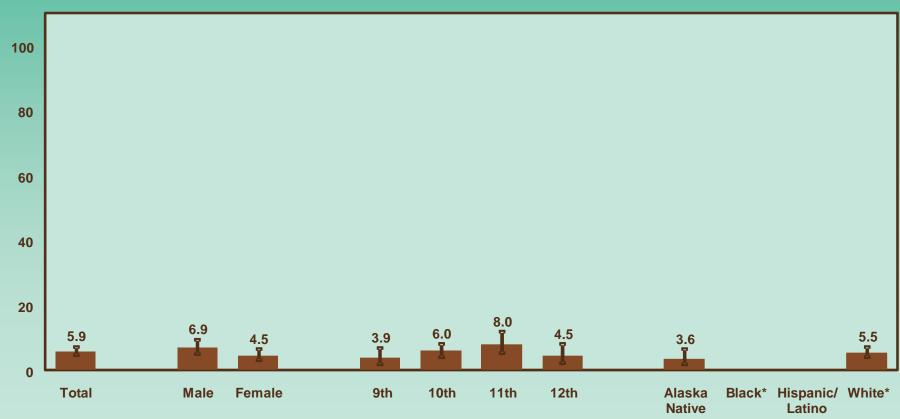
Percentage of students who used marijuana one or more times during the past 30 days



QN47 - Weighted Data \*Non-Hispanic.

### Alaska (Recoded Race) High School Survey

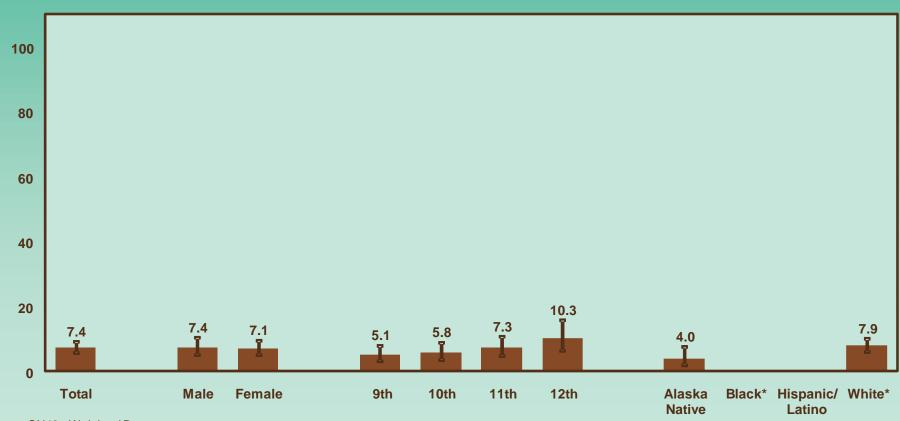
Percentage of students who used marijuana on school property one or more times during the past 30 days



QN48 - Weighted Data \*Non-Hispanic.

#### Alaska (Recoded Race) High School Survey

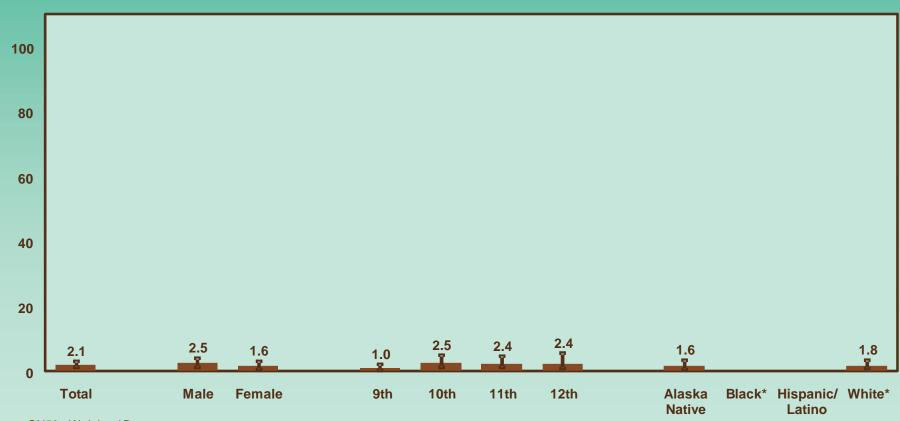
Percentage of students who used any form of cocaine, including powder, crack, or freebase one or more times during their life



QN49 - Weighted Data \*Non-Hispanic.

#### Alaska (Recoded Race) High School Survey

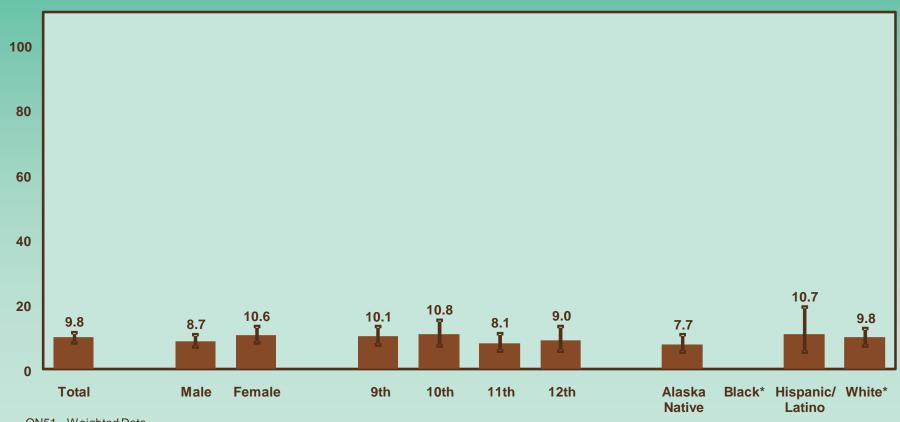
Percentage of students who used any form of cocaine, including powder, crack, or freebase one or more times during the past 30 days



QN50 - Weighted Data \*Non-Hispanic.

#### Alaska (Recoded Race) High School Survey

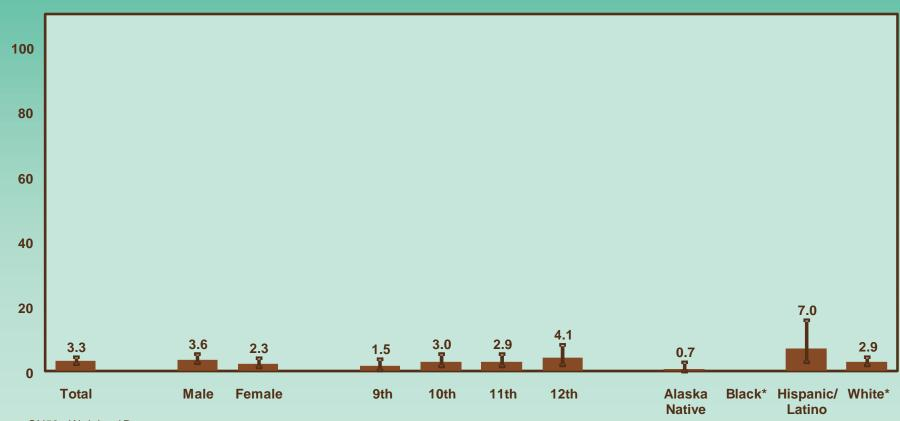
Percentage of students who sniffed glue, breathed the contents of aerosol spray cans, or inhaled any paints or sprays to get high one or more times during their life



QN51 - Weighted Data
\*Non-Hispanic.
Missing bars indicate less than 100 students in the subgroup.

### Alaska (Recoded Race) High School Survey

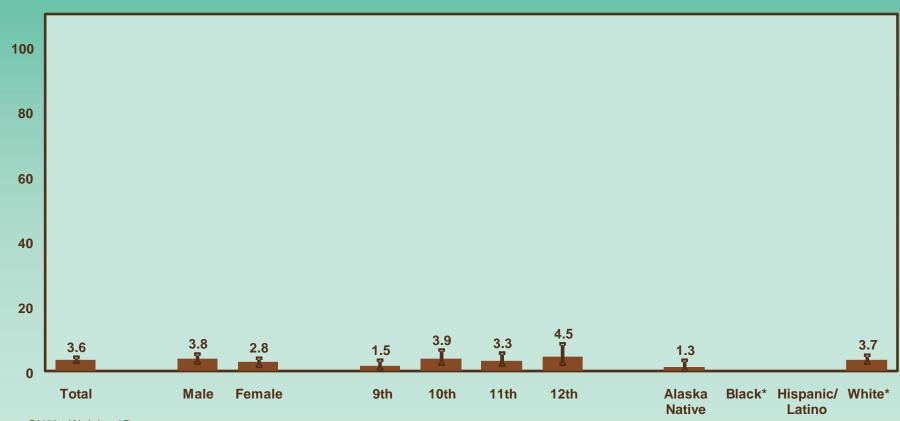
Percentage of students who used heroin one or more times during their life



QN52 - Weighted Data \*Non-Hispanic.

### Alaska (Recoded Race) High School Survey

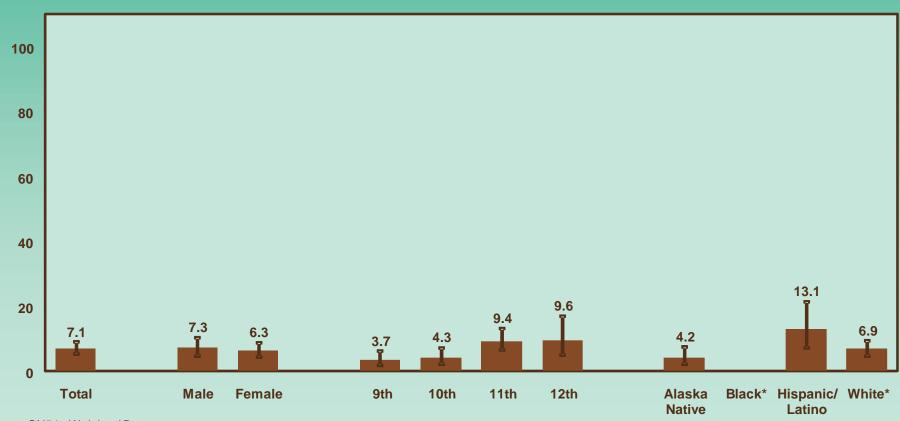
Percentage of students who used methamphetamines one or more times during their life



QN53 - Weighted Data \*Non-Hispanic.

### Alaska (Recoded Race) High School Survey

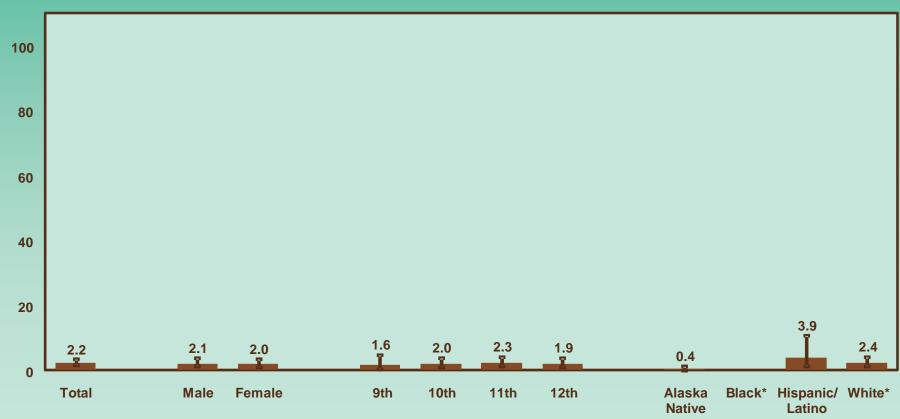
Percentage of students who used ecstasy one or more times during their life



QN54 - Weighted Data \*Non-Hispanic.

### Alaska (Recoded Race) High School Survey

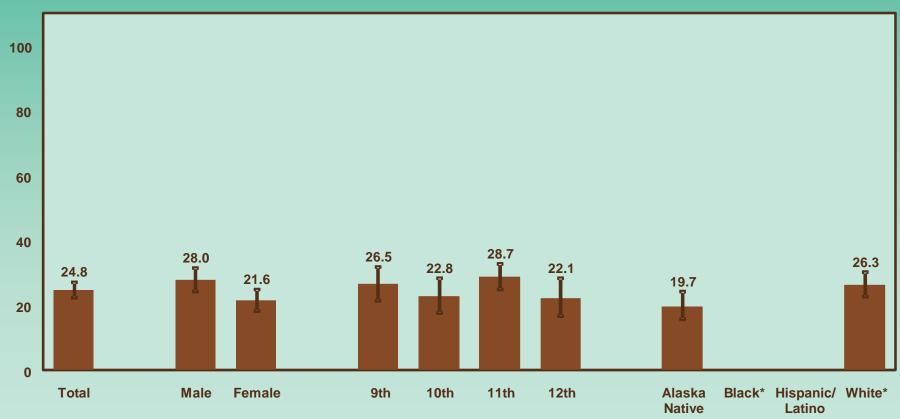
Percentage of students who used a needle to inject any illegal drug into their body one or more times during their life



QN56 - Weighted Data \*Non-Hispanic.

### Alaska (Recoded Race) High School Survey

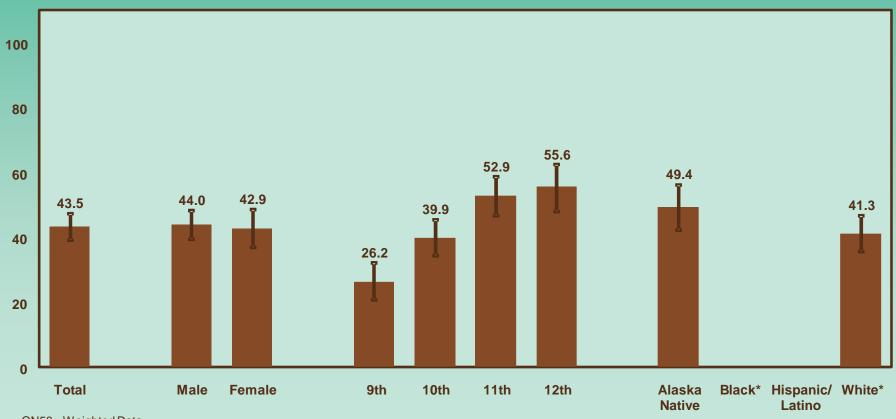
Percentage of students who were offered, sold, or given an illegal drug by someone on school property during the past 12 months



QN57 - Weighted Data \*Non-Hispanic.

#### Alaska (Recoded Race) High School Survey

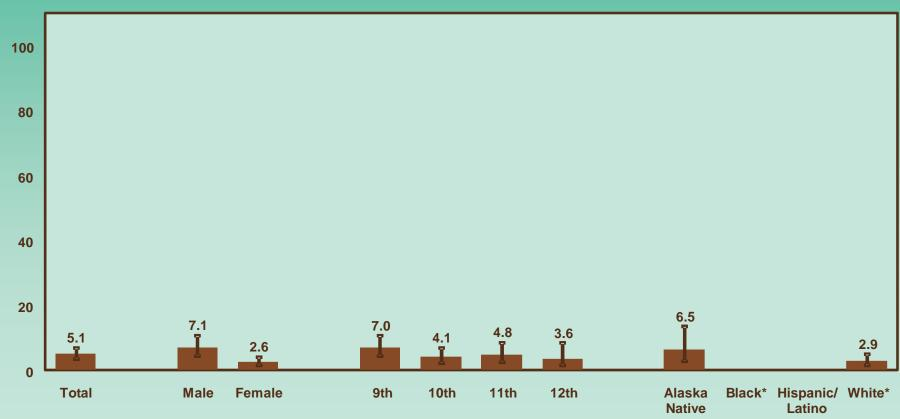
Percentage of students who ever had sexual intercourse



QN58 - Weighted Data \*Non-Hispanic.

### Alaska (Recoded Race) High School Survey

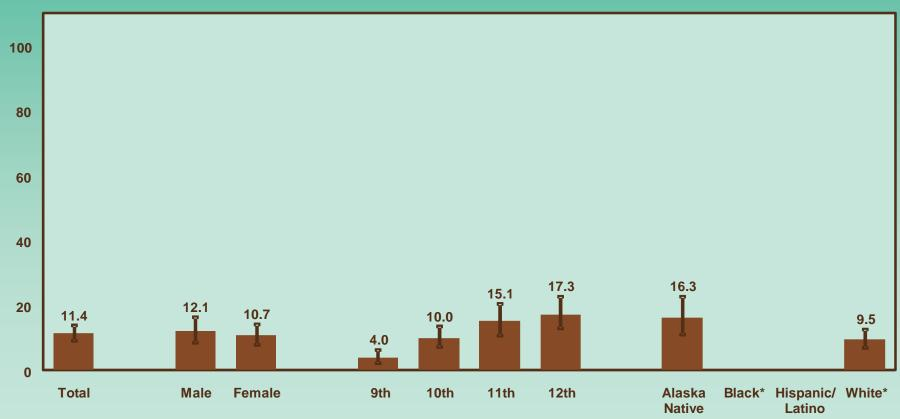
Percentage of students who had sexual intercourse for the first time before age 13 years



QN59 - Weighted Data \*Non-Hispanic.

### Alaska (Recoded Race) High School Survey

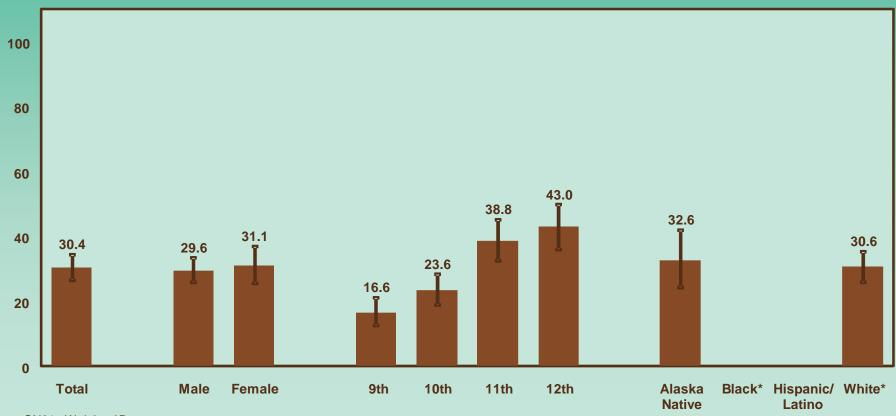
Percentage of students who had sexual intercourse with four or more people during their life



QN60 - Weighted Data \*Non-Hispanic.

#### Alaska (Recoded Race) High School Survey

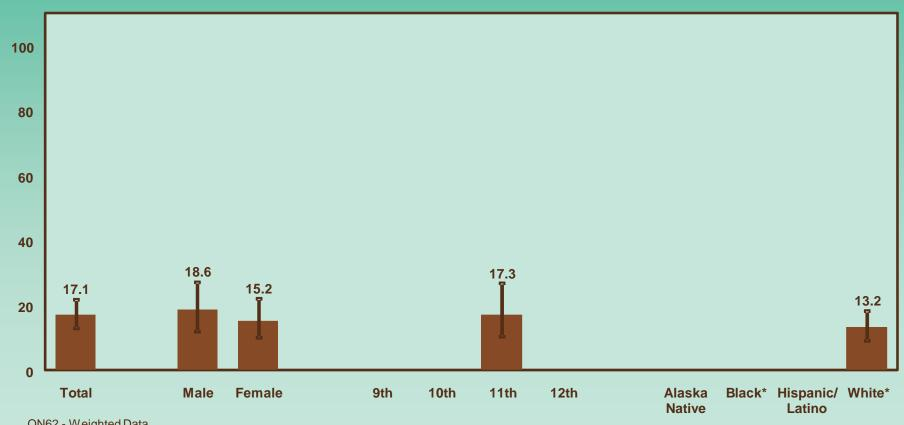
Percentage of students who had sexual intercourse with one or more people during the past three months



QN61 - Weighted Data \*Non-Hispanic.

#### Alaska (Recoded Race) High School Survey

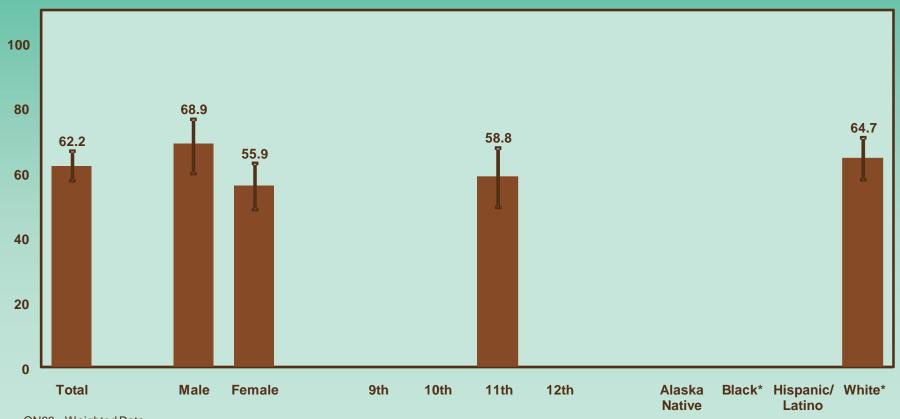
Among students who had sexual intercourse during the past three months, the percentage who drank alcohol or used drugs before last sexual intercourse



QN62 - Weighted Data \*Non-Hispanic.

#### Alaska (Recoded Race) High School Survey

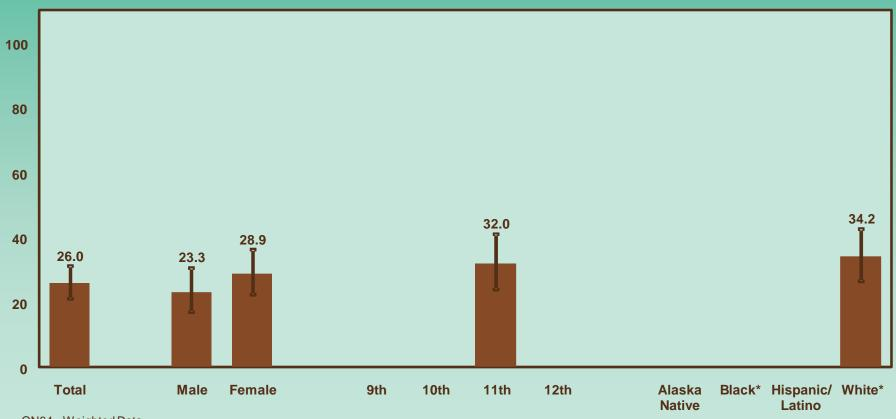
Among students who had sexual intercourse during the past three months, the percentage who used a condom during last sexual intercourse



QN63 - Weighted Data \*Non-Hispanic.

#### Alaska (Recoded Race) High School Survey

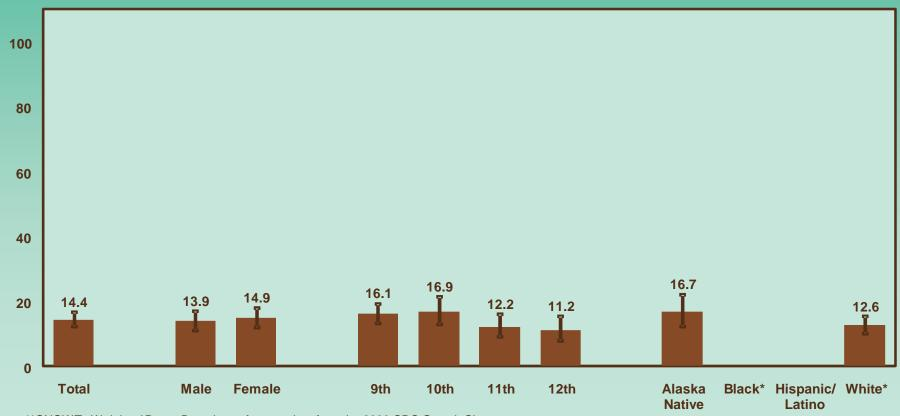
Among students who had sexual intercourse during the past three months, the percentage who used birth control pills to prevent pregnancy before last sexual intercourse



QN64 - Weighted Data \*Non-Hispanic.

#### Alaska (Recoded Race) High School Survey

Percentage of students who were overweight (i.e., at or above the 85th percentile but below the 95th percentile for body mass index, by age and sex)\*\*

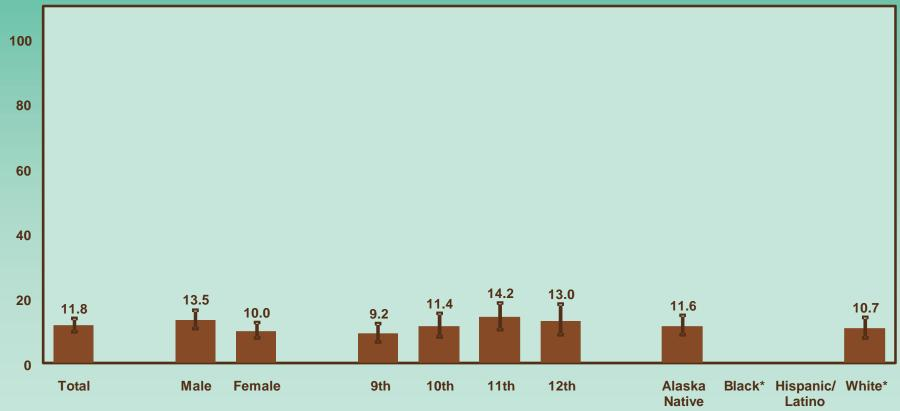


<sup>\*\*</sup>QNOWT - Weighted Data - Based on reference data from the 2000 CDC Growth Charts.

<sup>\*</sup>Non-Hispanic.

#### Alaska (Recoded Race) High School Survey

Percentage of students who were obese (i.e., at or above the 95th percentile for body mass index, by age and sex)\*\*

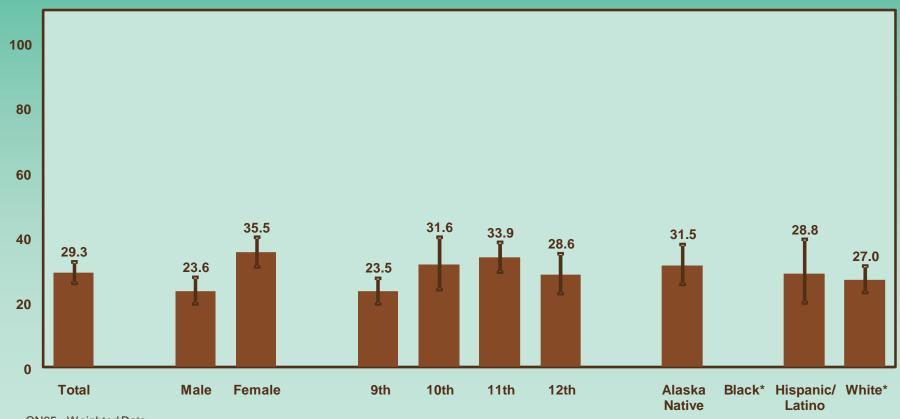


<sup>\*\*</sup>QNOBESE - Weighted Data - Based on reference data from the 2000 CDC Growth Charts.

<sup>\*</sup>Non-Hispanic.

#### Alaska (Recoded Race) High School Survey

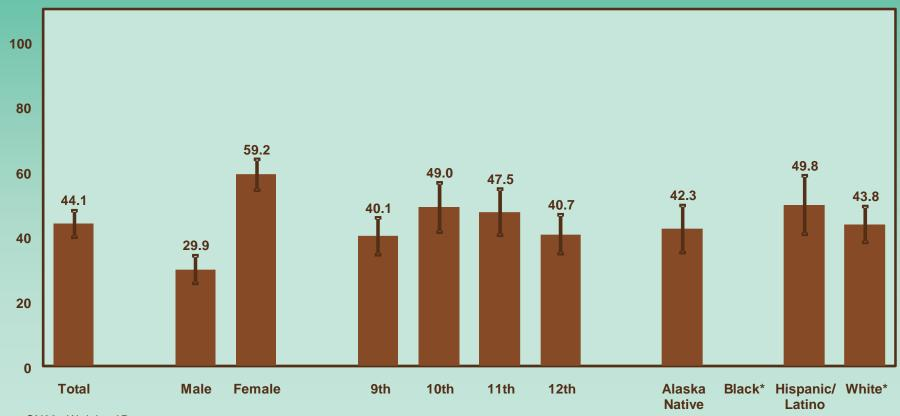
Percentage of students who described themselves as slightly or very overweight



QN65 - Weighted Data \*Non-Hispanic.

#### Alaska (Recoded Race) High School Survey

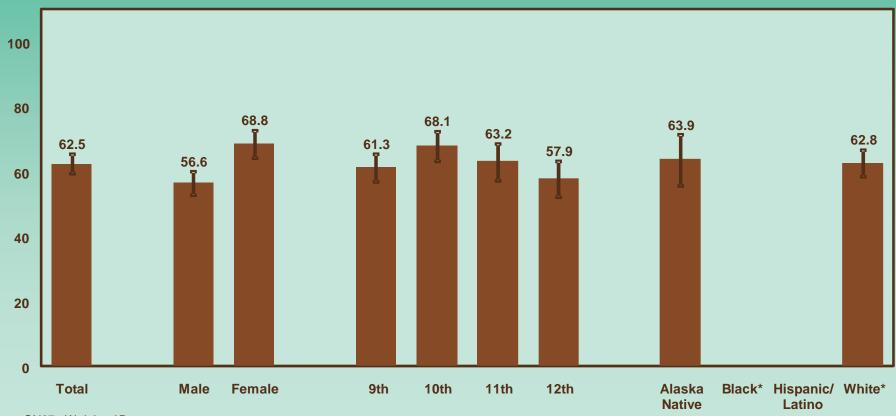
Percentage of students who were trying to lose weight



QN66 - Weighted Data \*Non-Hispanic.

#### Alaska (Recoded Race) High School Survey

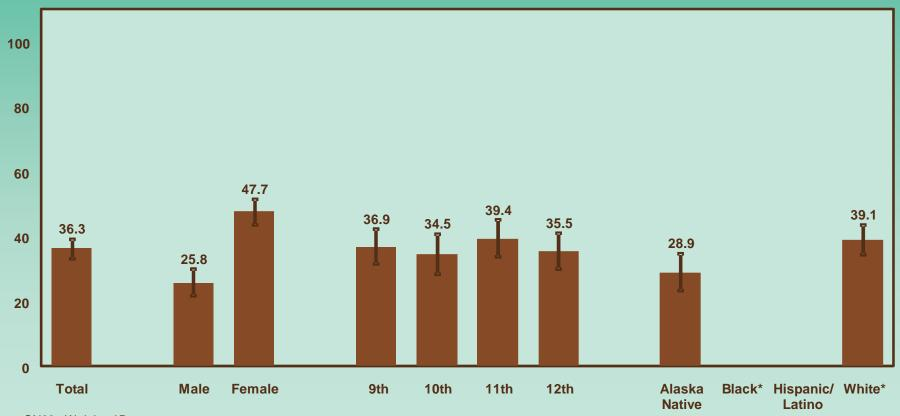
Percentage of students who exercised to lose weight or to keep from gaining weight during the past 30 days



QN67 - Weighted Data \*Non-Hispanic.

#### Alaska (Recoded Race) High School Survey

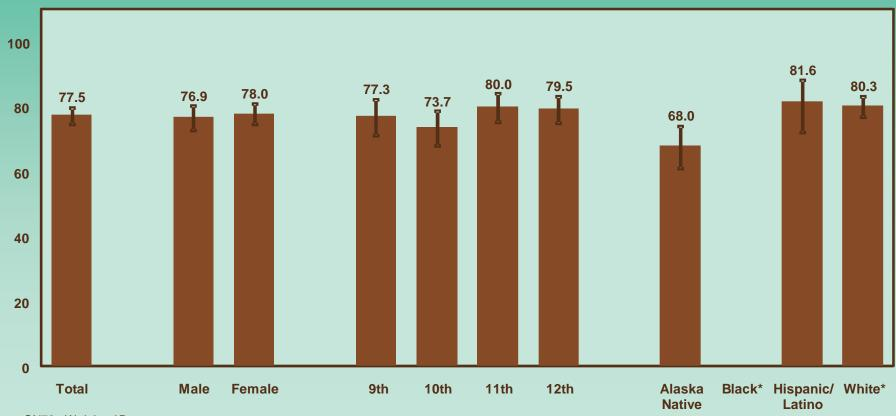
Percentage of students who ate less food, fewer calories, or foods low in fat to lose weight or to keep from gaining weight during the past 30 days



QN68 - Weighted Data
\*Non-Hispanic.
Missing bars indicate less than 100 students in the subgroup.

#### Alaska (Recoded Race) High School Survey

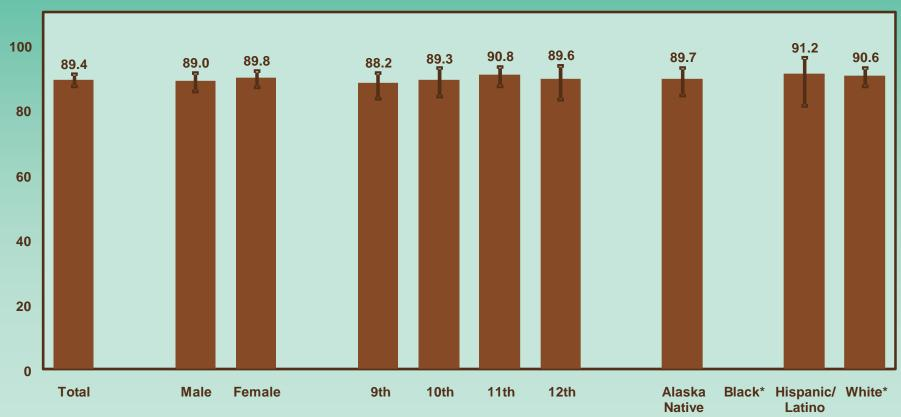
Percentage of students who drank 100% fruit juices one or more times during the past seven days



QN72 - Weighted Data \*Non-Hispanic.

#### Alaska (Recoded Race) High School Survey

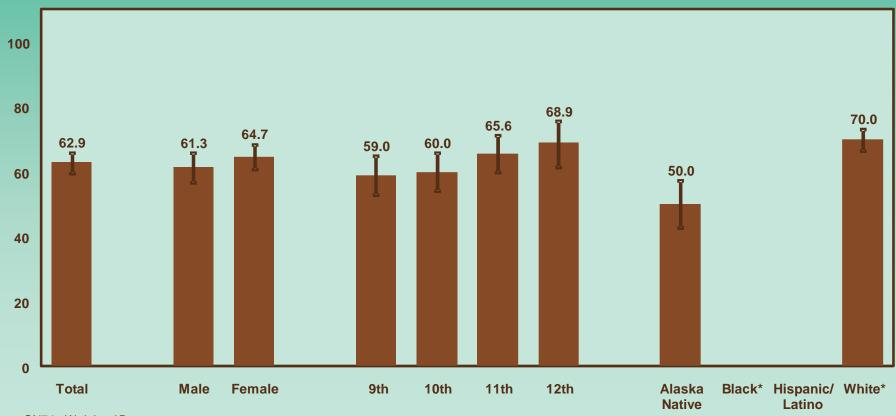
Percentage of students who ate fruit one or more times during the past seven days



QN73 - Weighted Data \*Non-Hispanic.

#### Alaska (Recoded Race) High School Survey

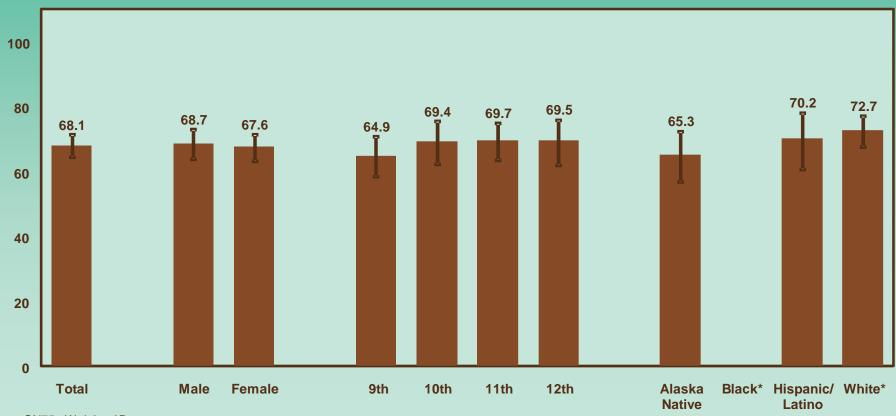
Percentage of students who ate green salad one or more times during the past seven days



QN74 - Weighted Data \*Non-Hispanic.

#### Alaska (Recoded Race) High School Survey

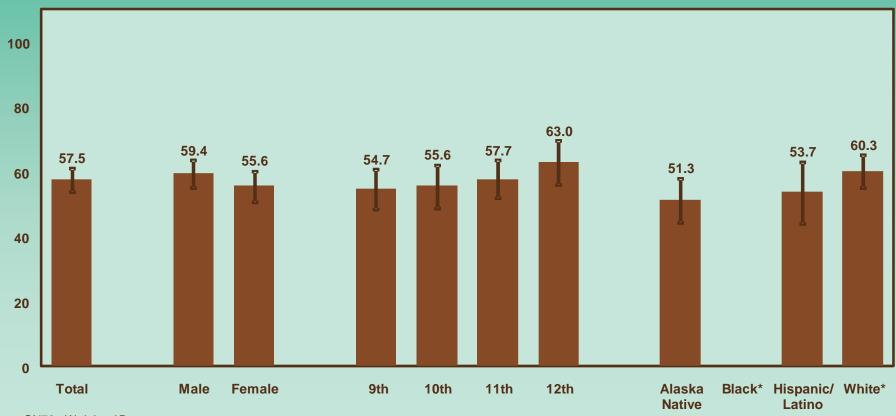
Percentage of students who ate potatoes one or more times during the past seven days



QN75 - Weighted Data \*Non-Hispanic.

#### Alaska (Recoded Race) High School Survey

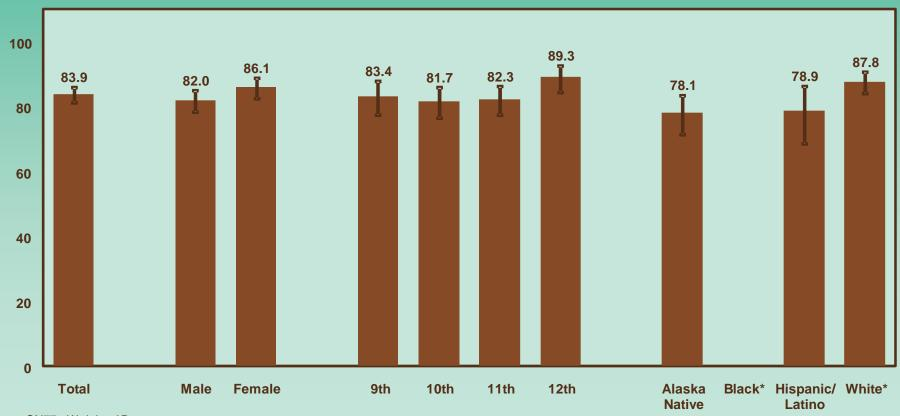
Percentage of students who ate carrots one or more times during the past seven days



QN76 - Weighted Data \*Non-Hispanic.

#### Alaska (Recoded Race) High School Survey

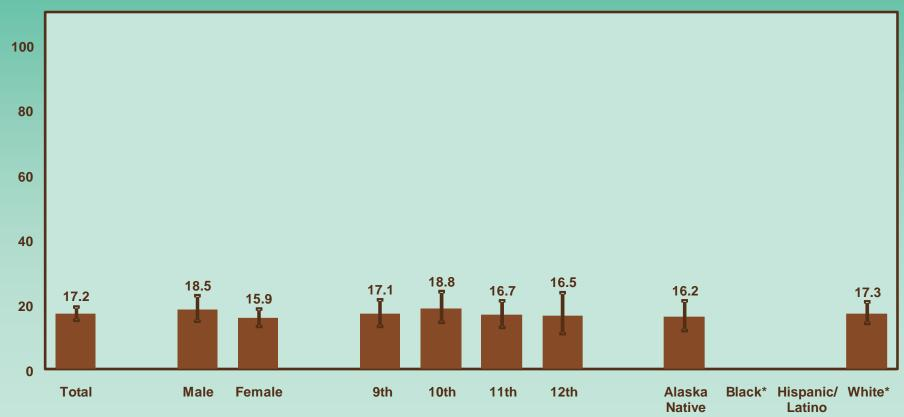
Percentage of students who ate other vegetables one or more times during the past seven days



QN77 - Weighted Data \*Non-Hispanic.

#### Alaska (Recoded Race) High School Survey

Percentage of students who ate fruits and vegetables five or more times per day during the past seven days

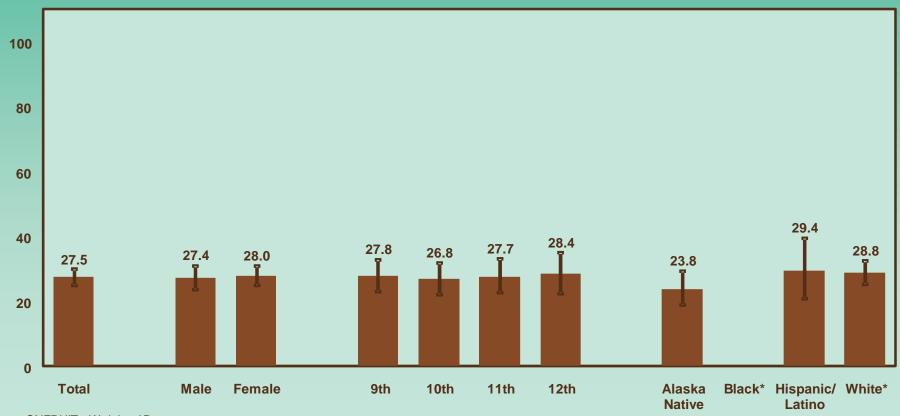


QNFRVG - Weighted Data

\*Non-Hispanic.

#### Alaska (Recoded Race) High School Survey

Percentage of students who ate fruits two or more times per day during the past seven days

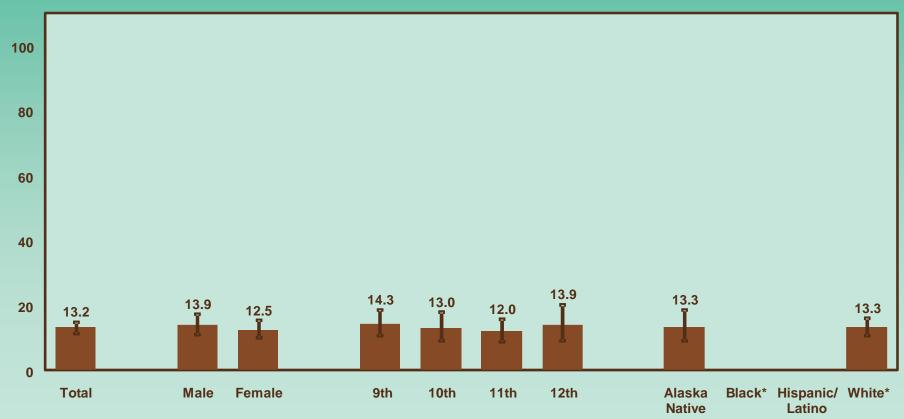


QNFRUIT - Weighted Data

\*Non-Hispanic.

### Alaska (Recoded Race) High School Survey

Percentage of students who ate vegetables three or more times per day during the past seven days

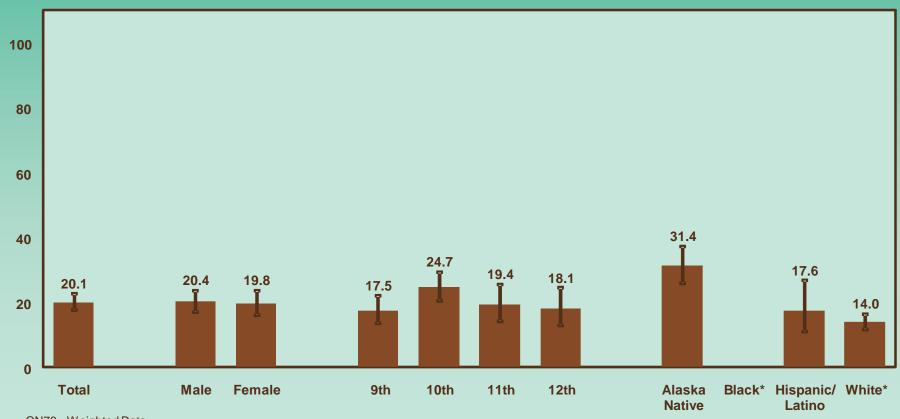


QNVEG - Weighted Data

\*Non-Hispanic.

#### Alaska (Recoded Race) High School Survey

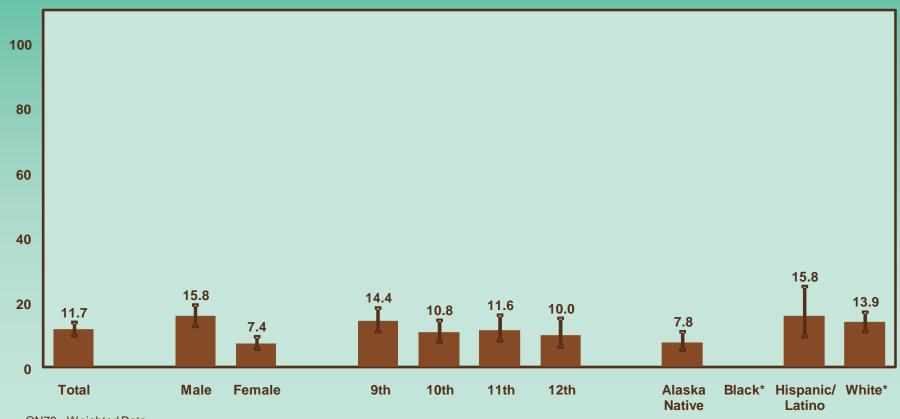
Percentage of students who drank a can, bottle, or glass of soda or pop one or more times per day during the past seven days



QN78 - Weighted Data
\*Non-Hispanic.

#### Alaska (Recoded Race) High School Survey

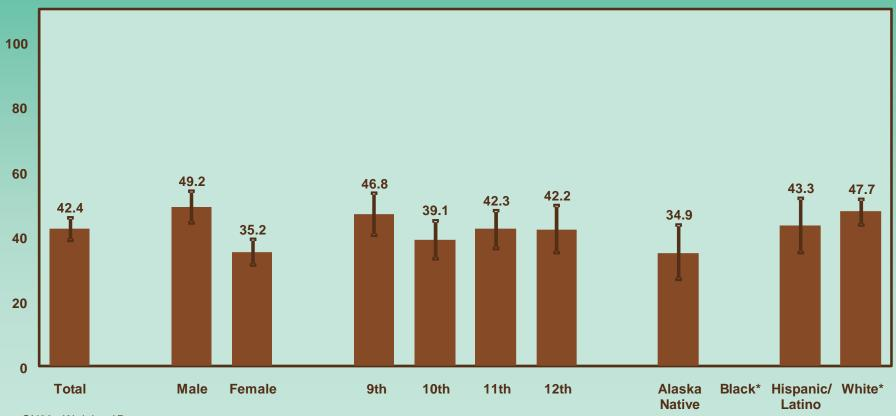
Percentage of students who drank three or more glasses per day of milk during the past seven days



QN79 - Weighted Data
\*Non-Hispanic.
Missing bars indicate loss than 100 stude.

### Alaska (Recoded Race) High School Survey

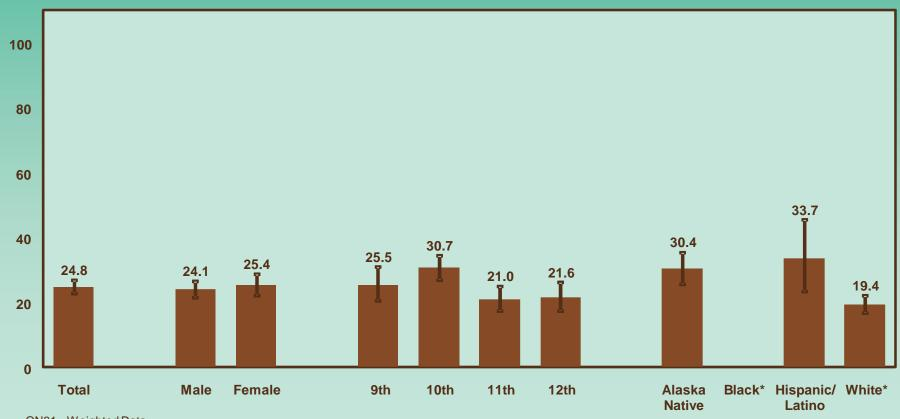
Percentage of students who were physically active for a total of at least 60 minutes per day on five or more of the past seven days



QN80 - Weighted Data \*Non-Hispanic.

#### Alaska (Recoded Race) High School Survey

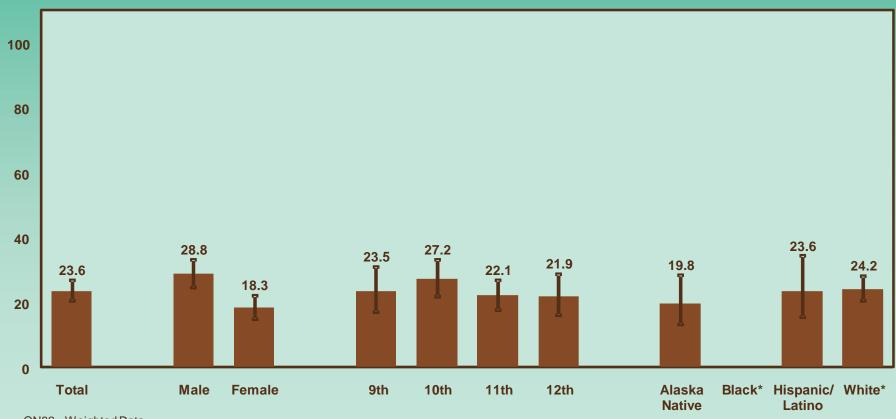
Percentage of students who watched three or more hours per day of TV on an average school day



QN81 - Weighted Data \*Non-Hispanic.

#### Alaska (Recoded Race) High School Survey

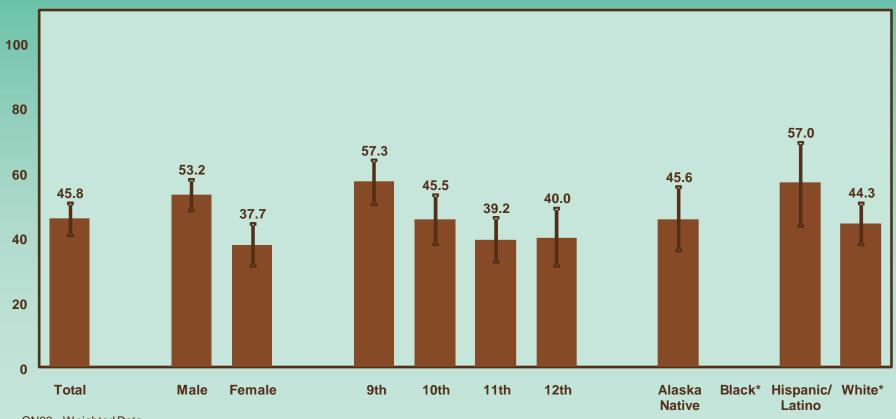
Percentage of students who played video or computer games or used a computer for something that was not school work three or more hours per day on an average school day



QN82 - Weighted Data \*Non-Hispanic.

#### Alaska (Recoded Race) High School Survey

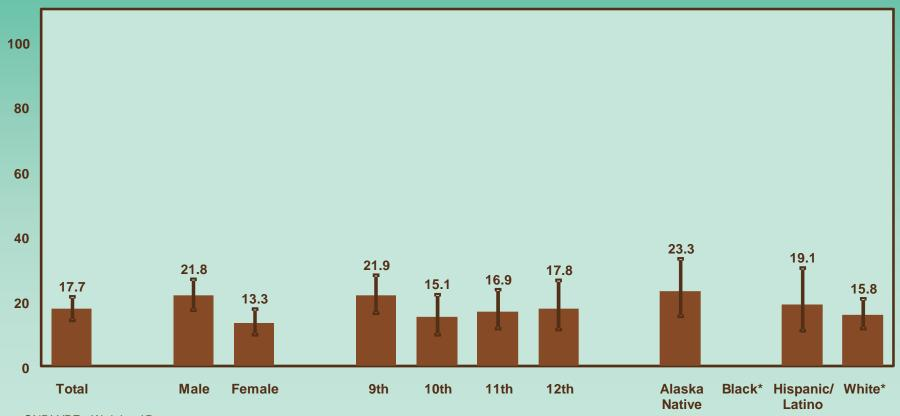
Percentage of students who attended physical education (PE) classes on one or more days in an average week when they were in school



QN83 - Weighted Data \*Non-Hispanic.

#### Alaska (Recoded Race) High School Survey

Percentage of students who attended physical education (PE) classes daily in an average week when they were in school

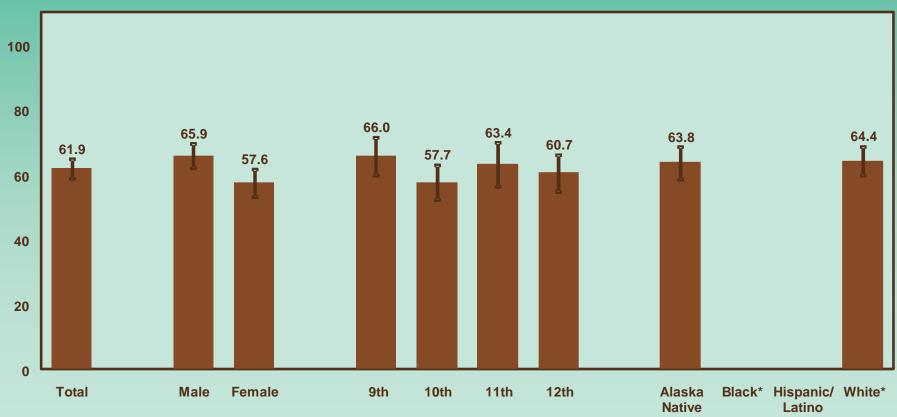


QNDLYPE - Weighted Data

\*Non-Hispanic.

#### Alaska (Recoded Race) High School Survey

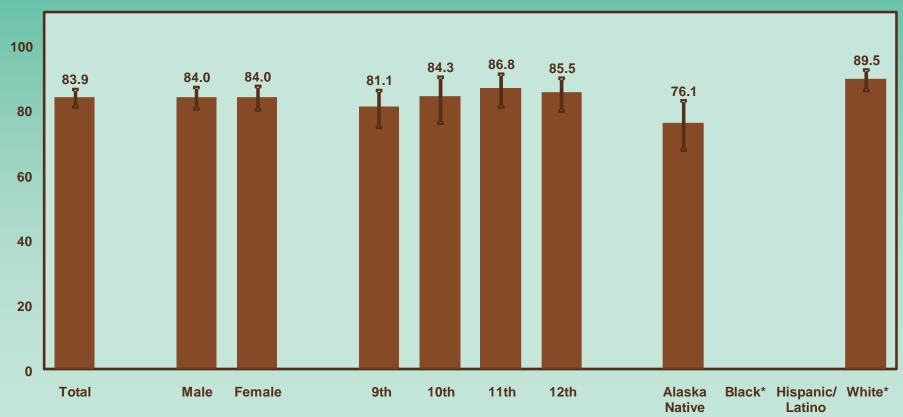
Percentage of students who played on one or more sports teams during the past 12 months



QN84 - Weighted Data \*Non-Hispanic.

#### Alaska (Recoded Race) High School Survey

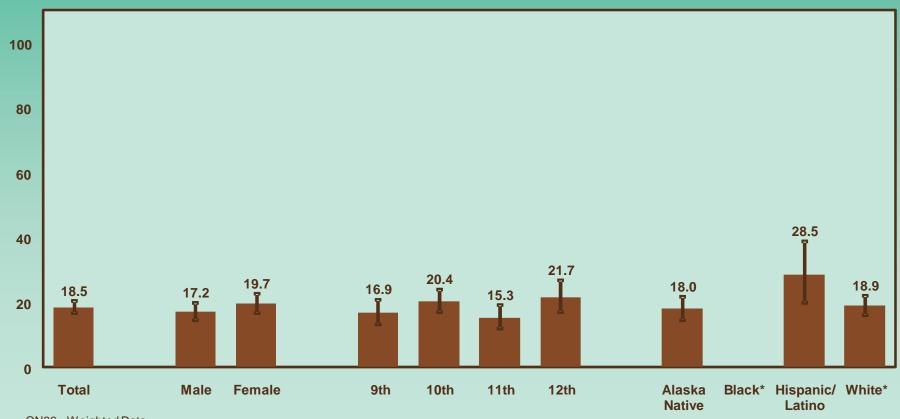
Percentage of students who had ever been taught in school about AIDS or HIV infection



QN85 - Weighted Data \*Non-Hispanic.

#### Alaska (Recoded Race) High School Survey

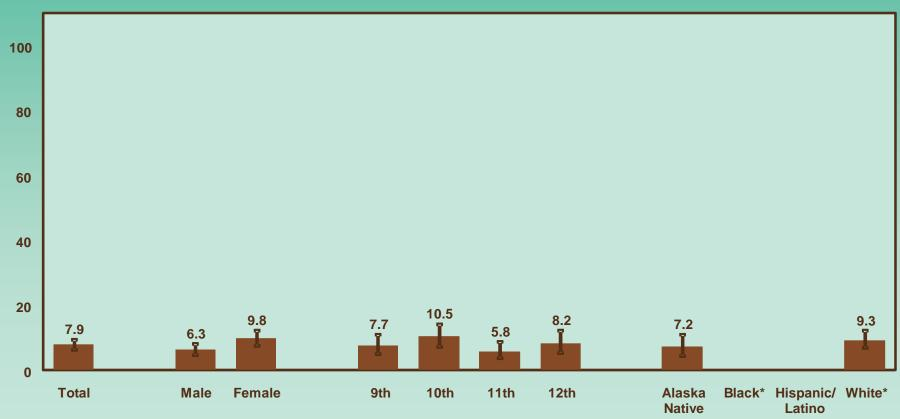
Percentage of students who had ever been told by a doctor or nurse that they had asthma



QN86 - Weighted Data
\*Non-Hispanic.

### Alaska (Recoded Race) High School Survey

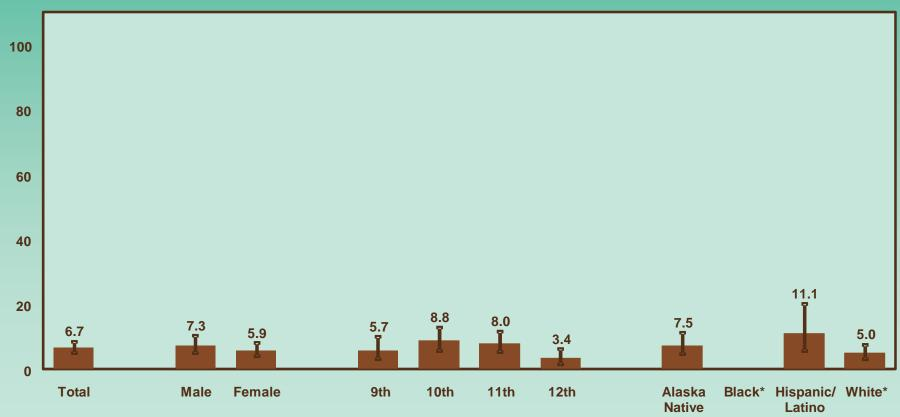
Percentage of students who had been told by a doctor or nurse that they had asthma and who still have asthma



QN87 - Weighted Data \*Non-Hispanic.

#### Alaska (Recoded Race) High School Survey

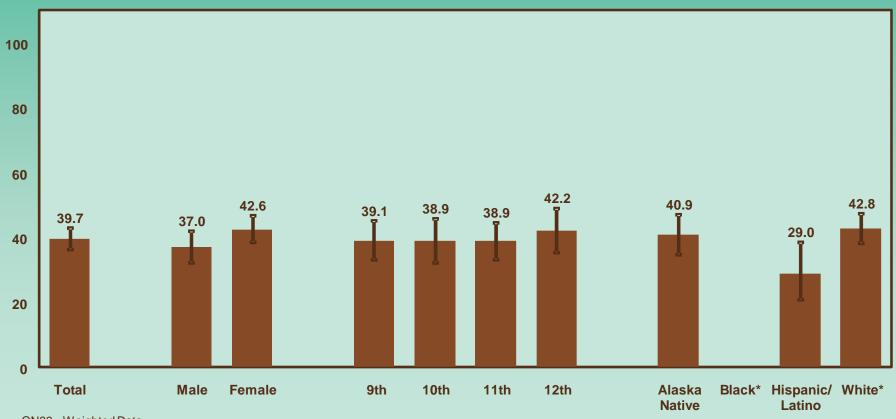
Percentage of students who would describe their grades in school as mostly D's or F's during the past 12 months



QN88 - Weighted Data \*Non-Hispanic.

#### Alaska (Recoded Race) High School Survey

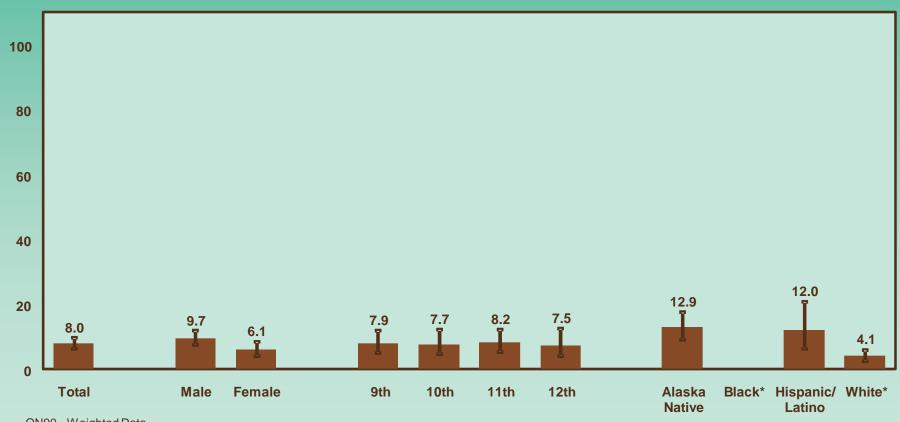
Percentage of students who were in the same room with someone who was smoking cigarettes on one or more of the past seven days



QN89 - Weighted Data \*Non-Hispanic.

#### Alaska (Recoded Race) High School Survey

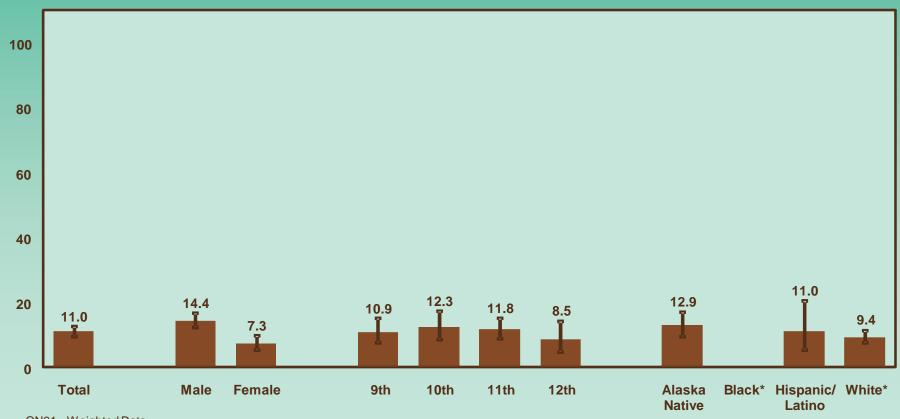
Percentage of students who think people are at no risk of harming themselves (physically or in other ways) if they smoke one or more packs of cigarettes per day



QN90 - Weighted Data \*Non-Hispanic.

### Alaska (Recoded Race) High School Survey

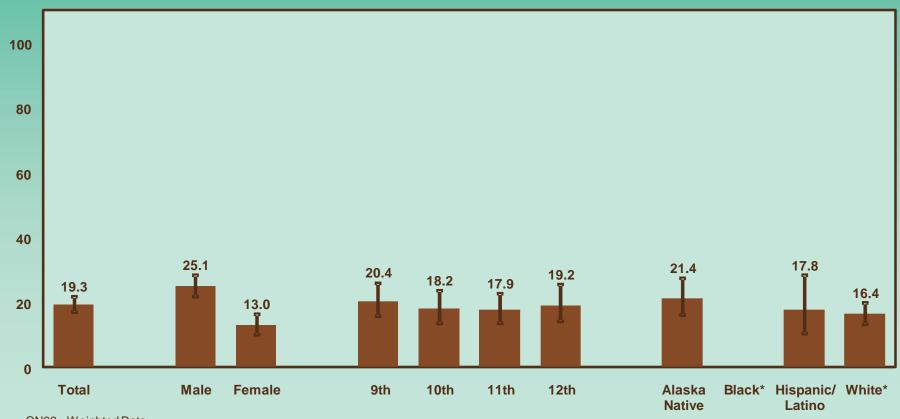
Percentage of students who think people are at no risk of harming themselves (physically or in other ways) if they have one or two drinks of an alcoholic beverage (beer, wine, or liquor) nearly every day



QN91 - Weighted Data
\*Non-Hispanic.
Missing bars indicate less than 100 students in the subgroup.

#### Alaska (Recoded Race) High School Survey

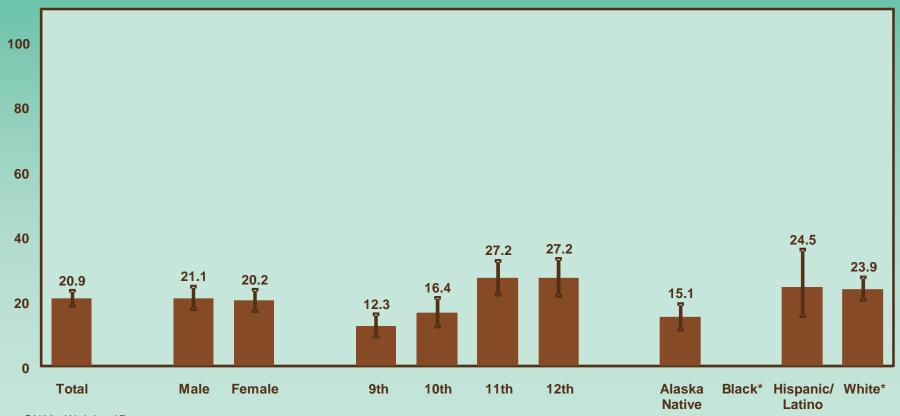
Percentage of students who think people are at no risk of harming themselves (physically or in other ways) if they smoke marijuana regularly



QN92 - Weighted Data \*Non-Hispanic.

### Alaska (Recoded Race) High School Survey

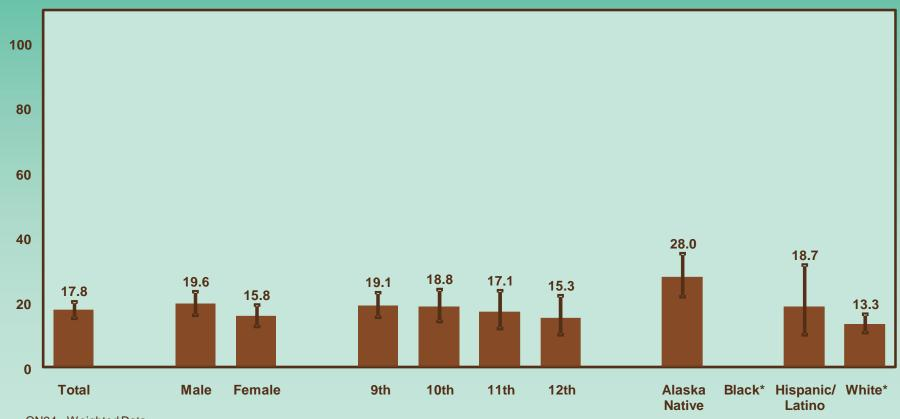
Percentage of students who have taken a prescription drug (such as OxyContin, Percocet, Vicodin, Adderall, Ritalin, or Xanax) without a doctor's prescription one or more times during their life



QN93 - Weighted Data
\*Non-Hispanic.
Missing bars indicate less than 100 students in the subgroup.

### Alaska (Recoded Race) High School Survey

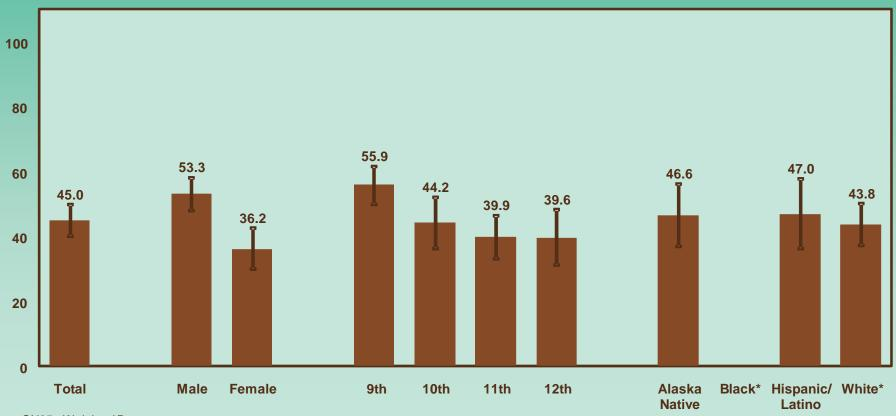
Percentage of students who drank a can, bottle, or glass of a sugar sweetened drink, such as sports drinks, sweetened energy drinks, Snapple, fruit punch, Kool-Aid, Tang, or Capri-Sun one or more times per day during the past seven days



QN94 - Weighted Data \*Non-Hispanic.

#### Alaska (Recoded Race) High School Survey

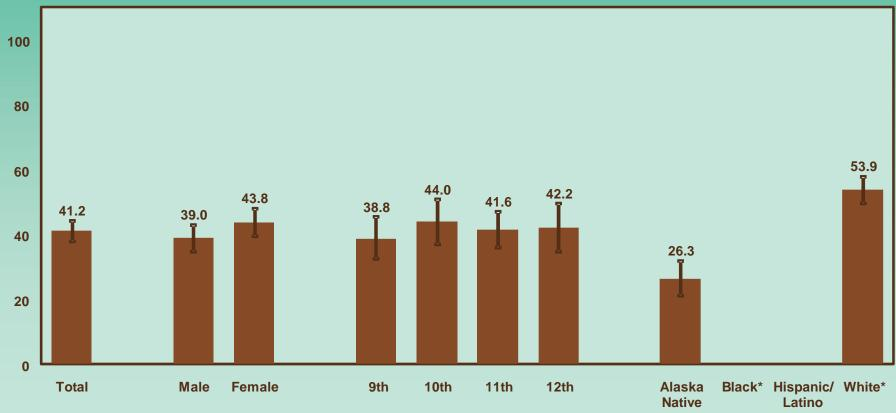
Percentage of students who spend more than 20 minutes actually exercising or playing sports during an average physical education (PE) class



QN95 - Weighted Data \*Non-Hispanic.

#### Alaska (Recoded Race) High School Survey

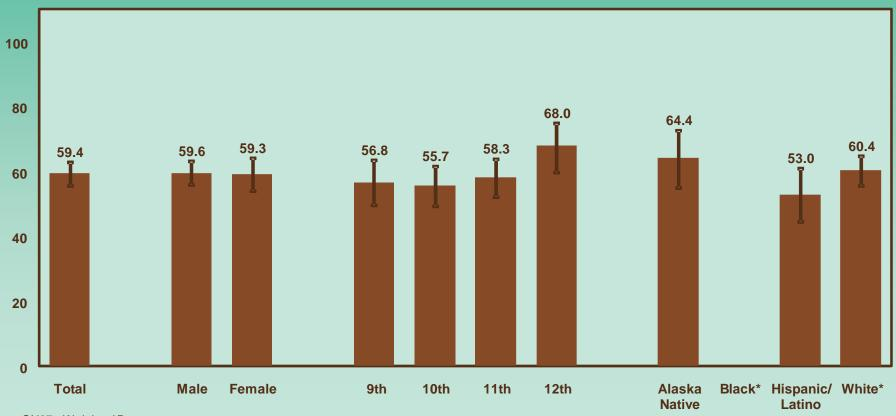
Percentage of students whose parent talks with them about what they are doing in school about every day



QN96 - Weighted Data \*Non-Hispanic.

#### Alaska (Recoded Race) High School Survey

Percentage of students who agree or strongly agree that their teachers really care about them and give them a lot of encouragement

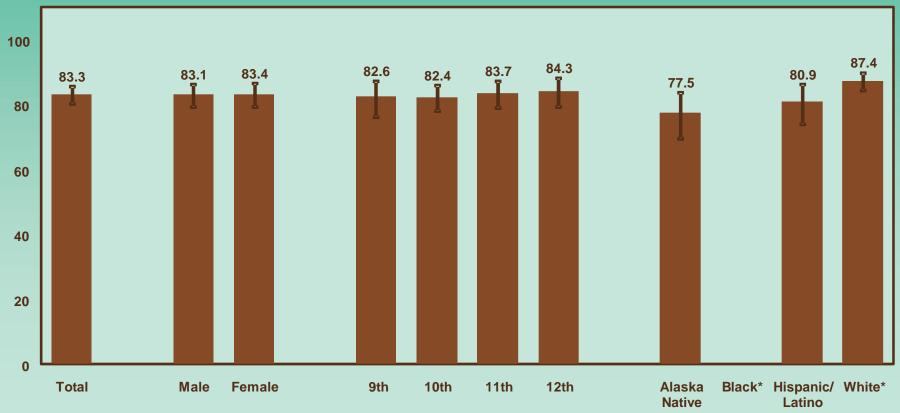


QN97 - Weighted Data

\*Non-Hispanic.

#### Alaska (Recoded Race) High School Survey

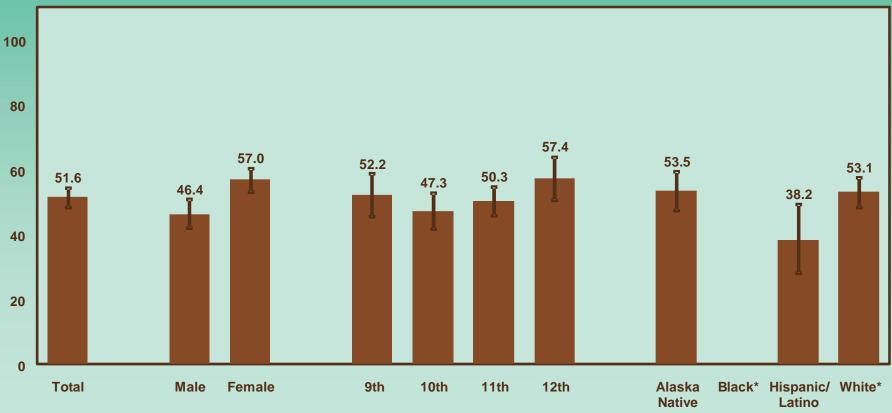
Percentage of students who have one or more adults besides their parents that they would feel comfortable seeking help from if they had an important question affecting their life



QN98 - Weighted Data \*Non-Hispanic.

### Alaska (Recoded Race) High School Survey

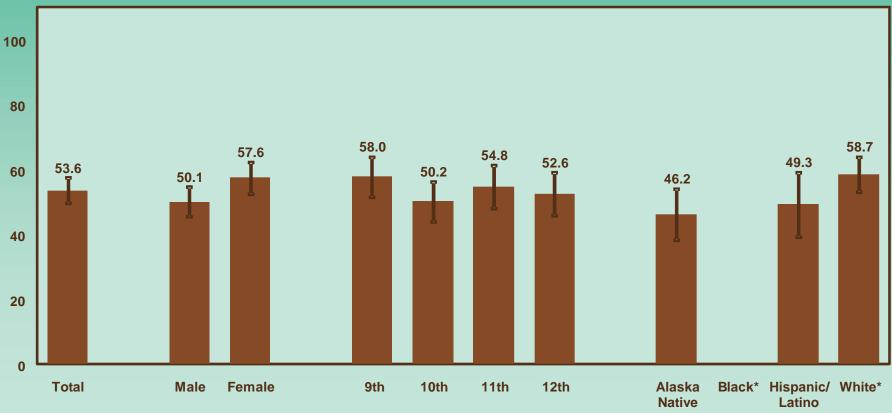
Percentage of students who spend one or more hours helping or volunteering at school or in the community (such as helping elders or neighbors; watching young children; teaching or tutoring; peer helping; mentoring; or helping out at local programs, health clinics, faith organizations, tribal organizations, or environmental organizations) during an average week



QN99 - Weighted Data \*Non-Hispanic.

### Alaska (Recoded Race) High School Survey

Percentage of students who take part in organized after school, evening, or weekend activities (such as school clubs; community center groups; music, art, or dance lessons; drama; church; or cultural or other supervised activities) on one or more days during an average week

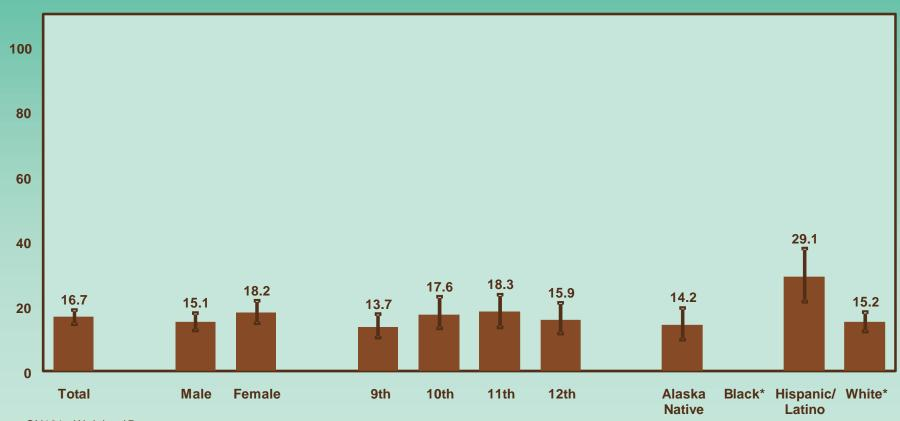


QN100 - Weighted Data

\*Non-Hispanic.

#### Alaska (Recoded Race) High School Survey

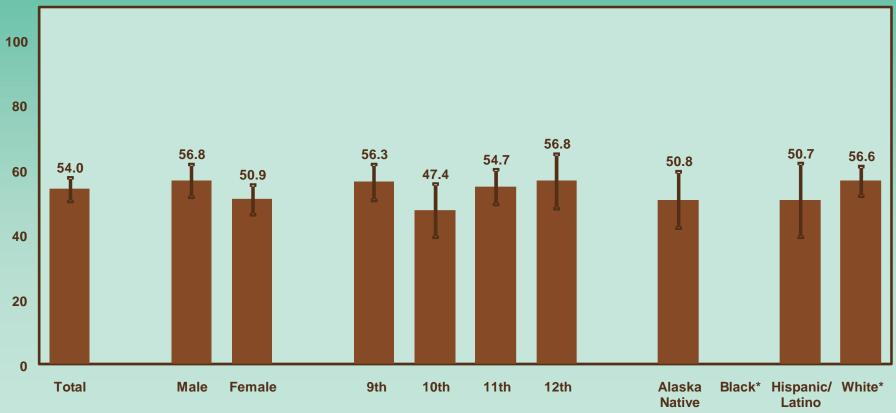
Percentage of students who agree or strongly agree that they feel alone in their life



QN101 - Weighted Data \*Non-Hispanic.

#### Alaska (Recoded Race) High School Survey

Percentage of students who agree or strongly agree that in their community they feel like they matter to people

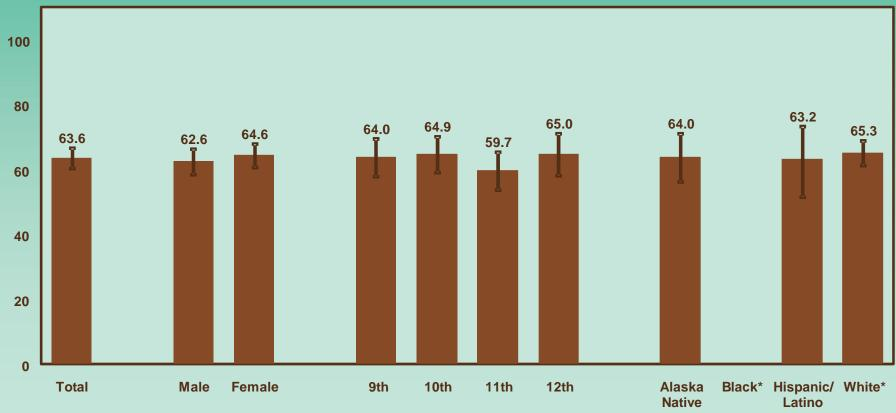


QN102 - Weighted Data

\*Non-Hispanic.

#### Alaska (Recoded Race) High School Survey

Percentage of students who agree or strongly agree that their school has clear rules and consequences for behavior



QN103 - Weighted Data

\*Non-Hispanic.