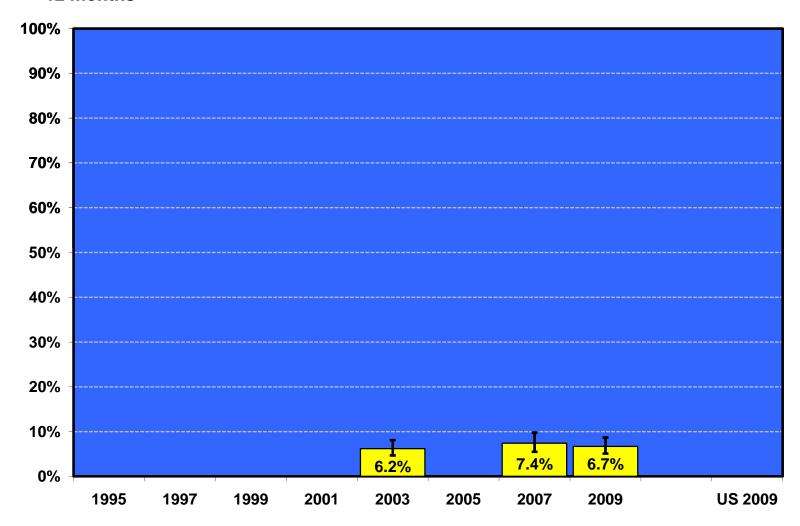


Alaska Statewide High School Survey

Percentage of students who received grades of mostly Ds and Fs during the past 12 months

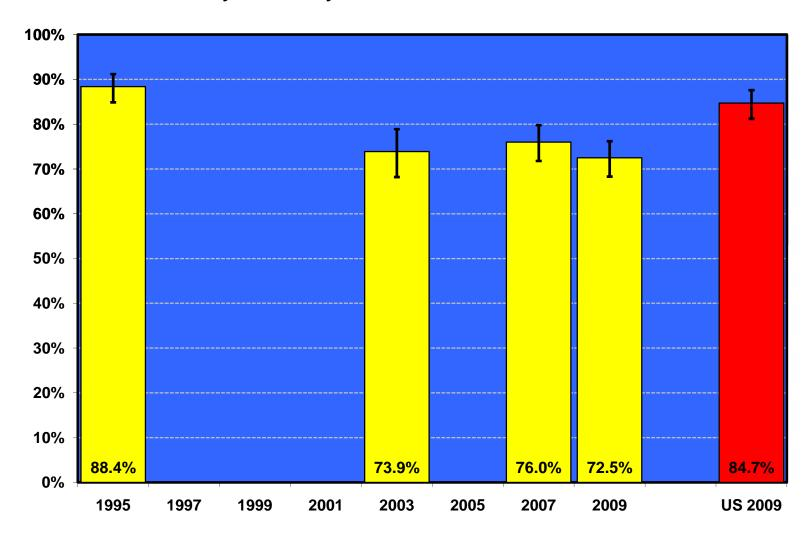


Question: 8 Not Sig. @ 0.05



Alaska Statewide High School Survey

Of the students who rode a bicycle during the past 12 months, the percentage who never or rarely wore a bicycle helmet



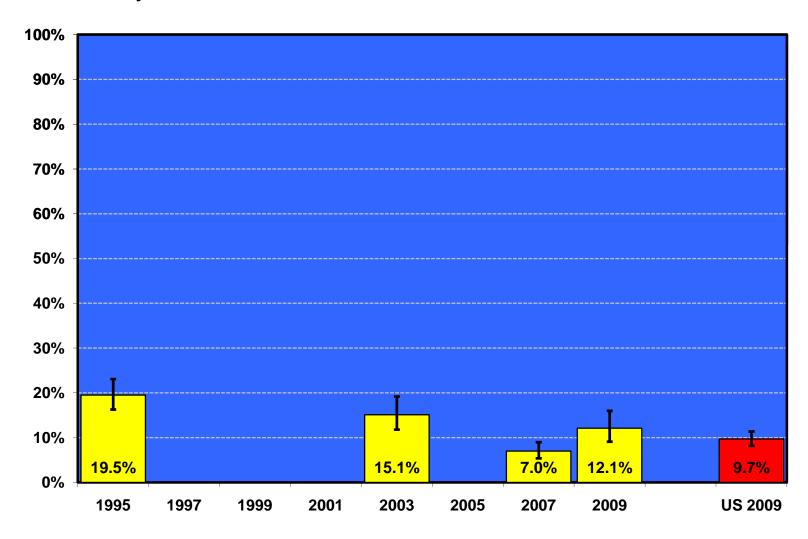
Question: 9 Sig. @ 0.05: 1995>2003, 1995>2007; 1995.2009; AK 2009

Missing bars indicate less than 100 respondents in the subgroup.



Alaska Statewide High School Survey

Percentage of students who never or rarely wear a seat belt when riding in a car driven by someone else

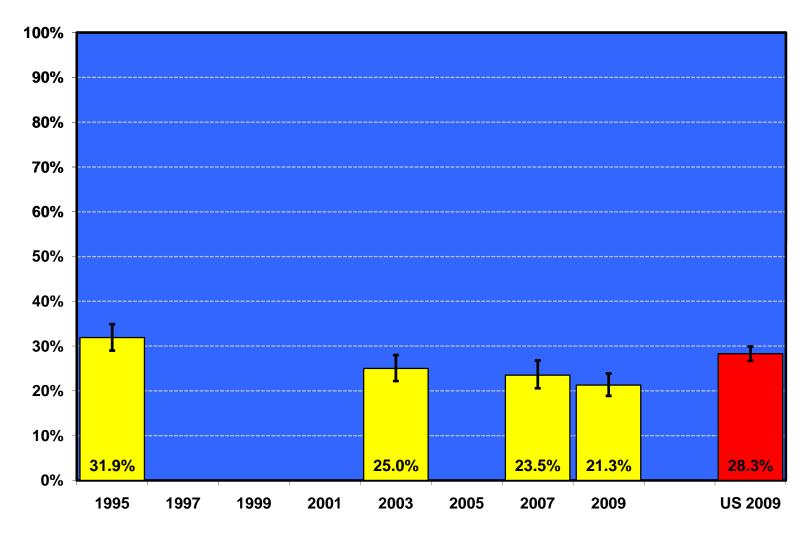


Question: 10 Sig. @ 0.05: 1995>2007, 1995>2009, 2003>2007, 2007<2009 Missing bars indicate less than 100 respondents in the subgroup.



Alaska Statewide High School Survey

Percentage of students who during the past 30 days rode one or more times in a car or other vehicle driven by someone who had been drinking



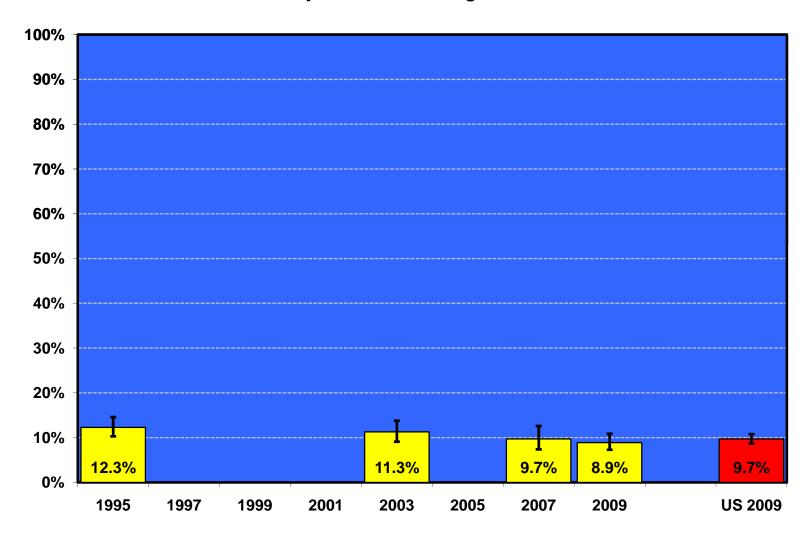
Question: 11 Sig. @ 0.05: 1995>2003, 1995>2007, 1995>2009; AK 2009

Wissing bars indicate less than 100 respondents in the subgroup.



Alaska Statewide High School Survey

Percentage of students who during the past 30 days drove a car or other vehicle one or more times when they had been drinking

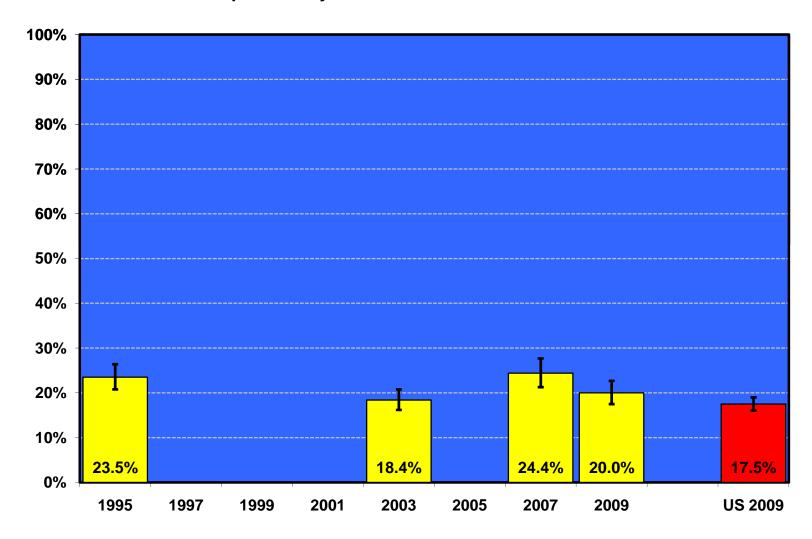


Question: 12 Not Sig. @ 0.05



Alaska Statewide High School Survey

Percentage of students who carried a weapon such as a gun, knife, or club on one or more of the past 30 days

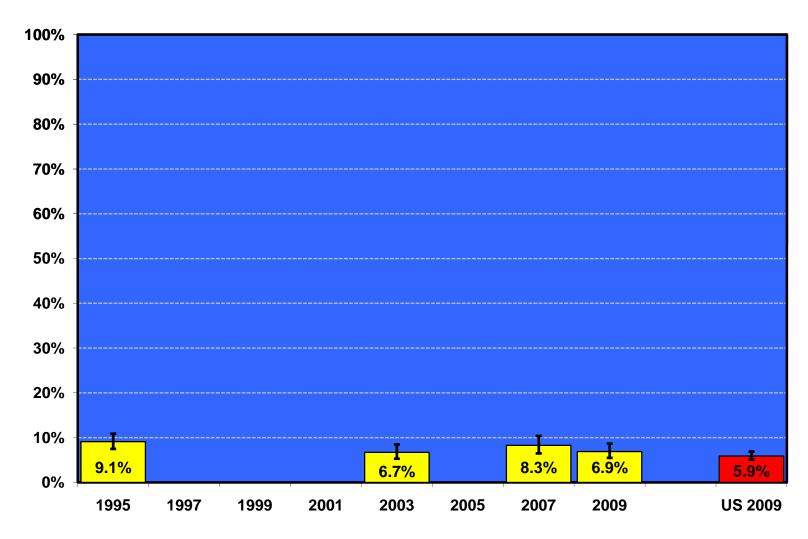


Question: 13 Sig. @ 0.05: 2003<2007



Alaska Statewide High School Survey

Percentage of students who carried a gun on one or more of the past 30 days

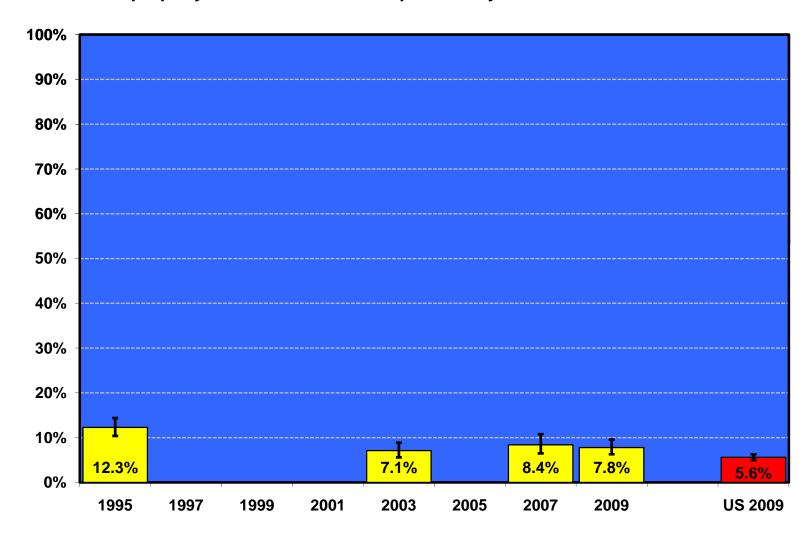


Question: 14 Not Sig. @ 0.05



Alaska Statewide High School Survey

Percentage of students who carried a weapon such as a gun, knife, or club on school property on one or more of the past 30 days

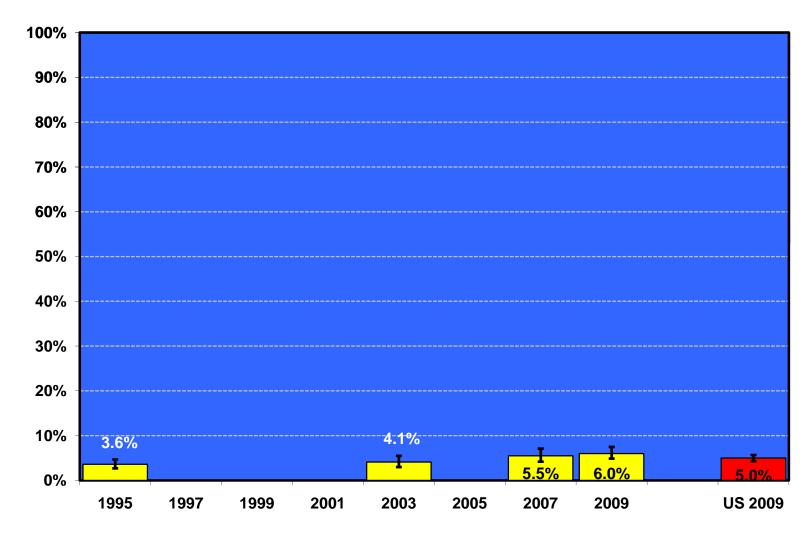


Question: 15 Sig. @ 0.05: 1995>2003, 1995>2009, AK 2009> US 2009 Missing bars indicate less than 100 respondents in the subgroup.



Alaska Statewide High School Survey

Percentage of students who did not go to school on one or more of the past 30 days because they felt unsafe at school or on their way to or from school

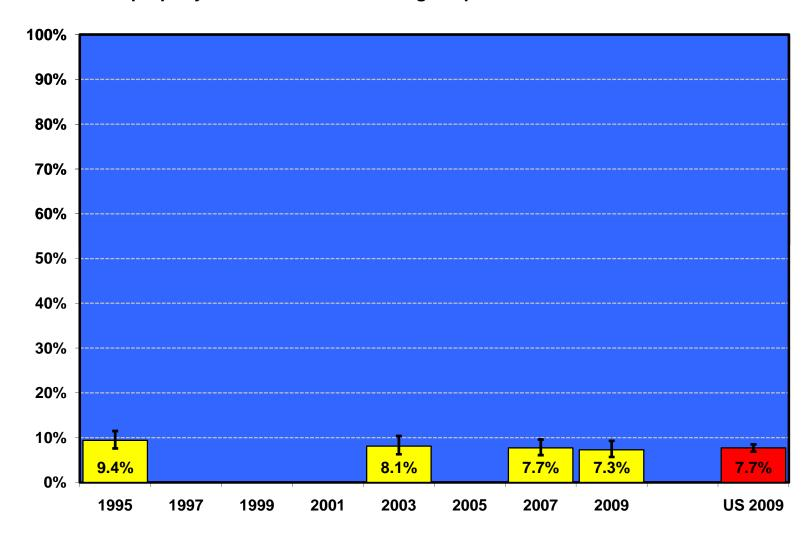


Question: 16 Sig. @ 0.05: 1995<2009



Alaska Statewide High School Survey

Percentage of students who had been threatened or injured with a weapon on school property one or more times during the past 12 months

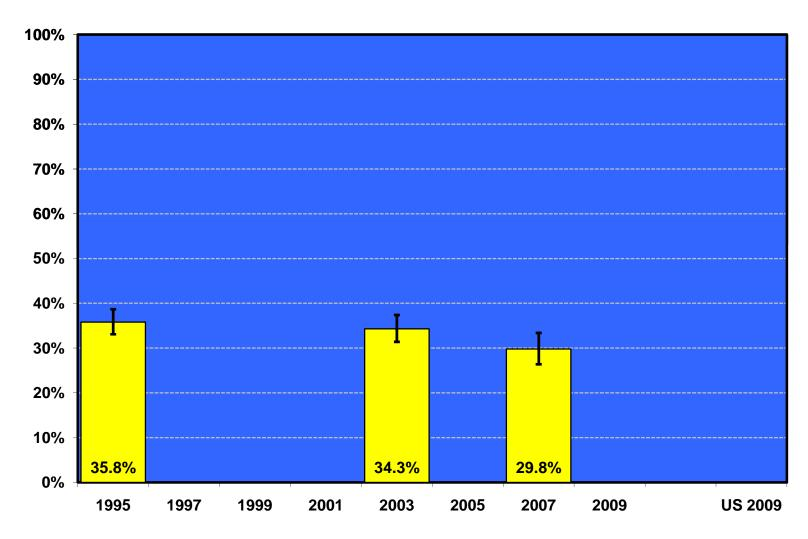


Question: 17 Not Sig. @ 0.05



Alaska Statewide High School Survey

Percentage of students who had property stolen or damaged during the past 12 months

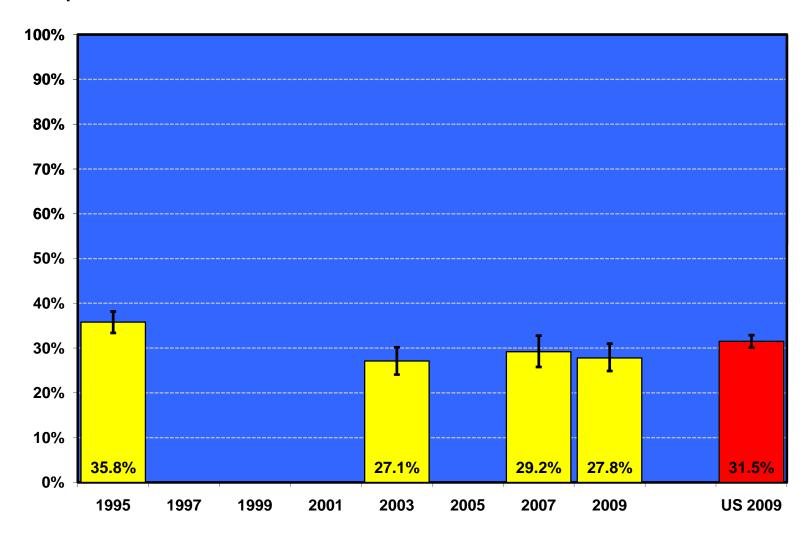


Question: 18 Not Sig. @ 0.05



Alaska Statewide High School Survey

Percentage of students who were in a physical fight one or more times during the past 12 months

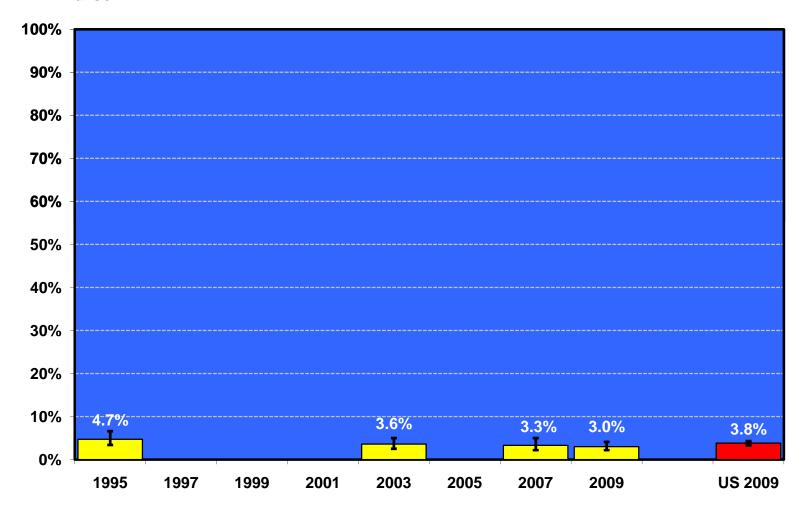


Question: 19 Sig. @ 0.05: 1995>2003, 1995>2007, 2005>2009 Missing bars indicate less than 100 respondents in the subgroup.



Alaska Statewide High School Survey

Percentage of students who were in a physical fight one or more times during the past 12 months in which they were injured and had to be treated by a doctor or nurse

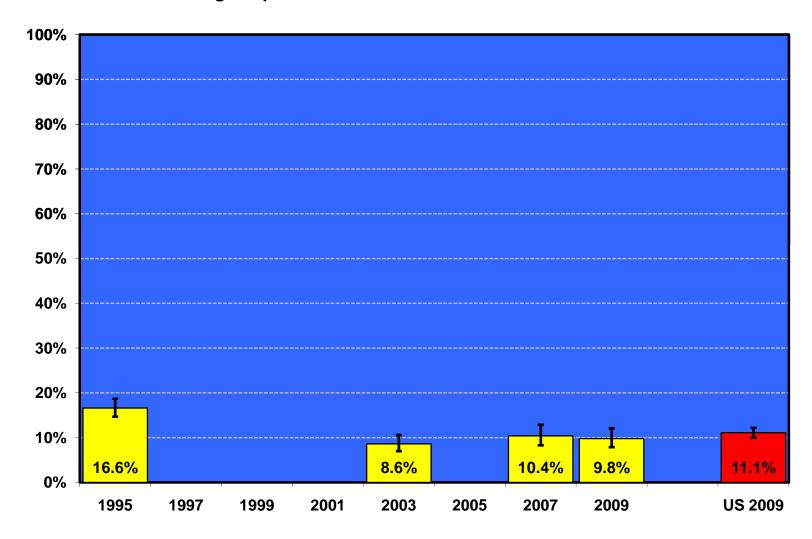


Question: 20 Not Sig. @ 0.05



Alaska Statewide High School Survey

Percentage of students who were in a physical fight on school property one or more times during the past 12 months

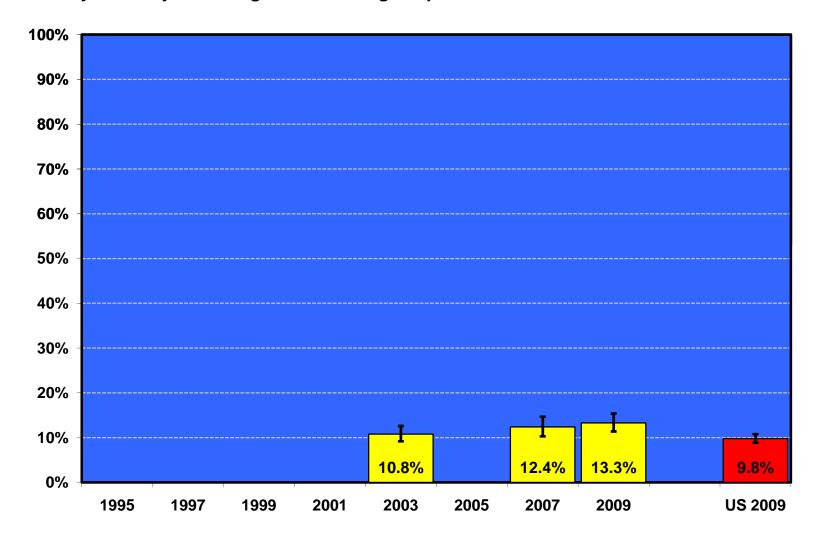


Question: 21 Sig. @ 0.05: 1995>2003, 1995>2007, 1995>2009 Missing bars indicate less than 100 respondents in the subgroup.



Alaska Statewide High School Survey

Percentage of students who were ever hit, slapped, or physically hurt on purpose by their boyfriend or girlfriend during the past 12 months

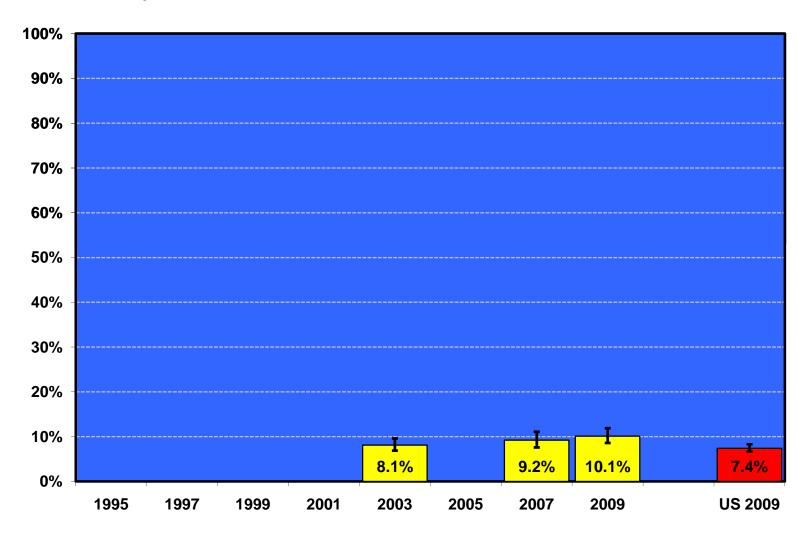


Question: 22 Sig. @ 0.05: AK 2009> US 2009 Missing bars indicate less than 100 respondents in the subgroup.



Alaska Statewide High School Survey

Percentage of students who have ever been forced to have sexual intercourse when they did not want to

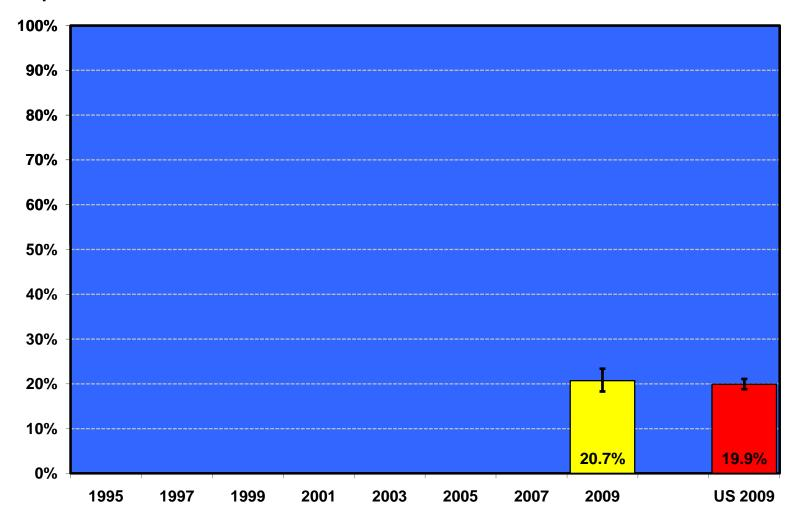


Question: 23 Sig. @ 0.05: AK 2009 > US 2009 Missing bars indicate less than 100 respondents in the subgroup.



Alaska Statewide High School Survey

Percentage of students who had ever been bullied on school property during the past 12 months

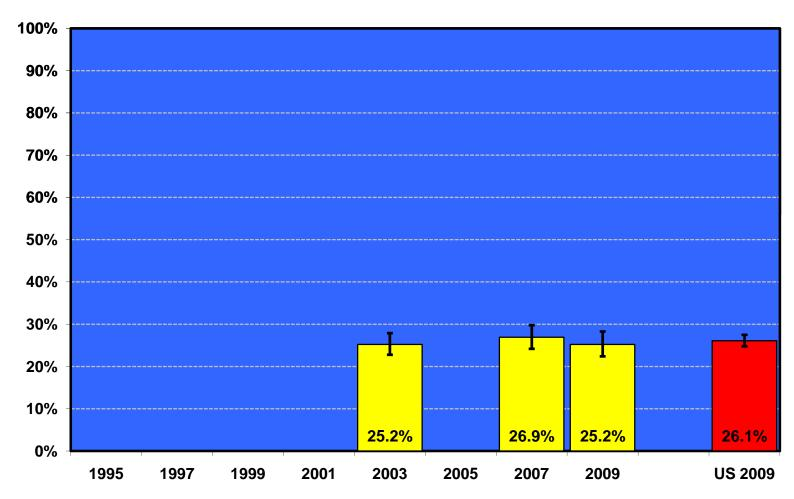


Question:



Alaska Statewide High School Survey

Percentage of students who ever felt so sad or hopeless almost every day for two weeks or more in a row that they stopped doing some usual activities during the past 12 months

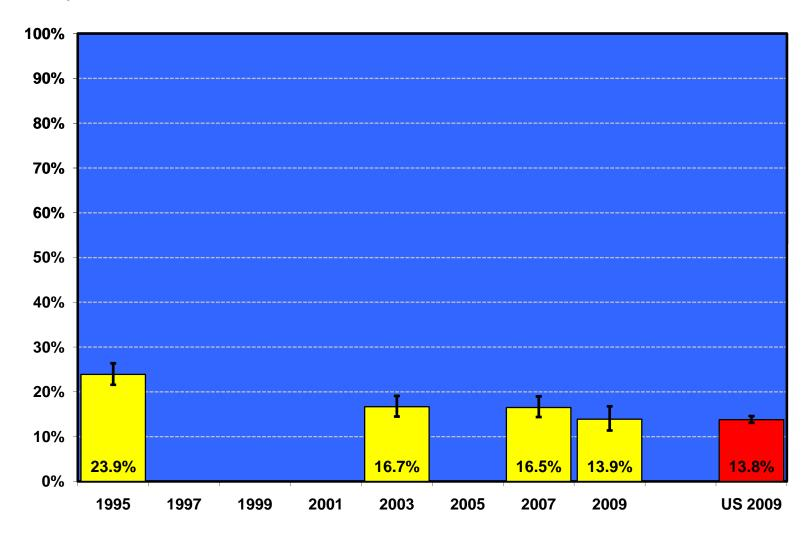


Question: 24 Not Sig. @ 0.05



Alaska Statewide High School Survey

Percentage of students who seriously considered attempting suicide during the past 12 months

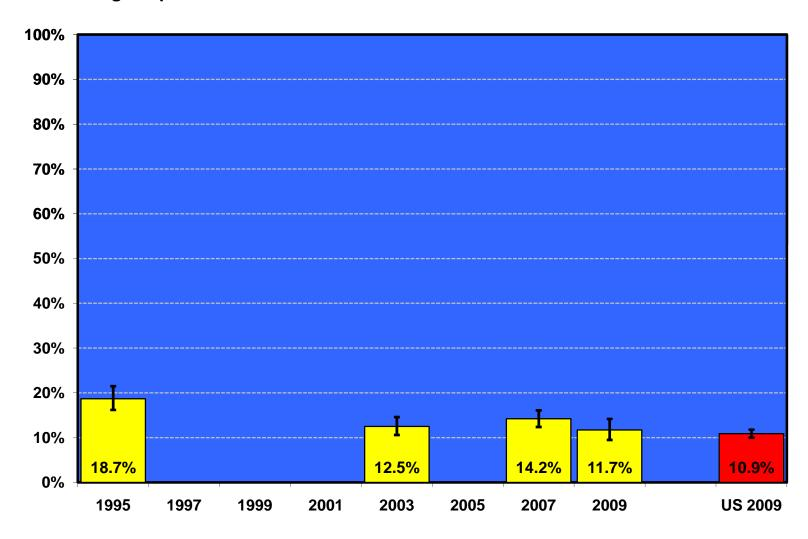


Question: 25 Sig. @ 0.05: 1995>2003, 1995>2007, 1995>2009 Missing bars indicate less than 100 respondents in the subgroup.



Alaska Statewide High School Survey

Percentage of students who made a plan about how they would attempt suicide during the past 12 months

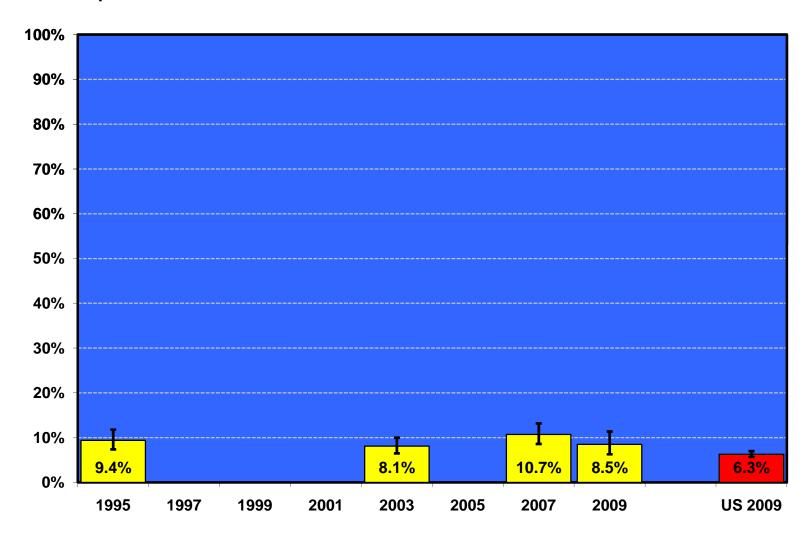


Question: 26 Sig. @ 0.05: 1995>2003, 1995>2007, 1995>2009 Missing bars indicate less than 100 respondents in the subgroup.



Alaska Statewide High School Survey

Percentage of students who actually attempted suicide one or more times during the past 12 months

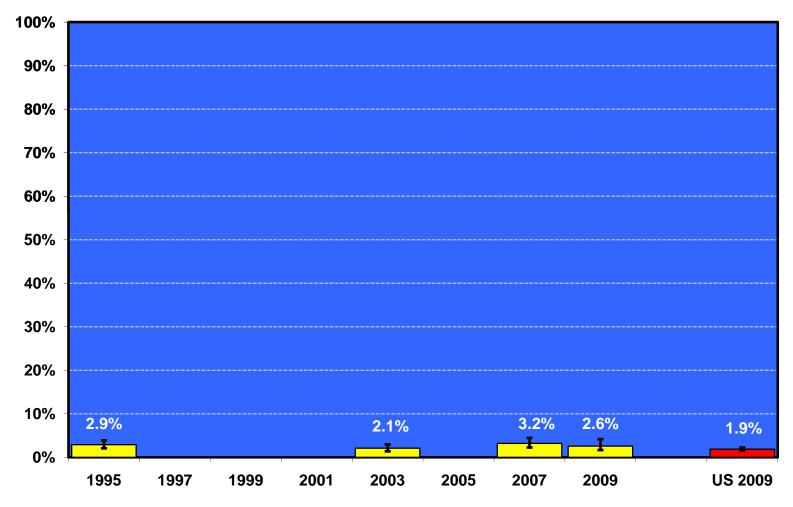


Question: 27 Not Sig. @ 0.05



Alaska Statewide High School Survey

Percentage of students whose attempted suicide during the past 12 months resulted in an injury, poisoning, or overdose that had to be treated by a doctor or nurse

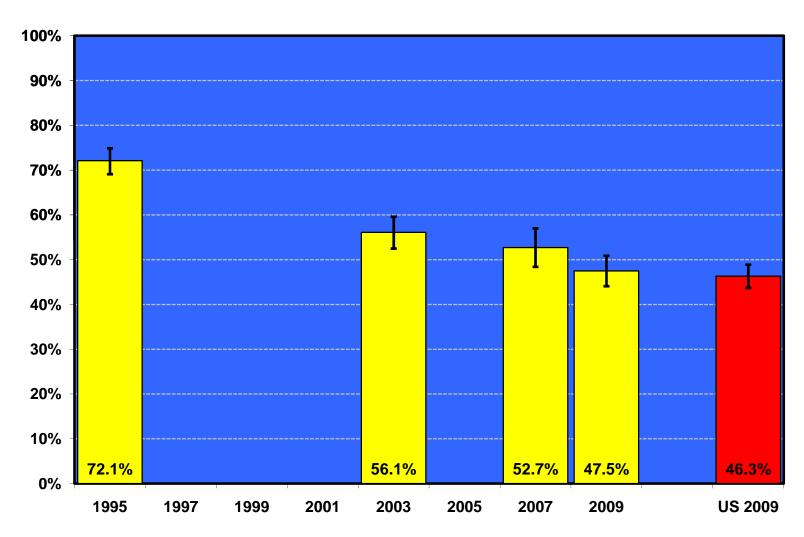


Question: 28 Not Sig. @ 0.05



Alaska Statewide High School Survey

Percentage of students who ever tried cigarette smoking, even one or two puffs

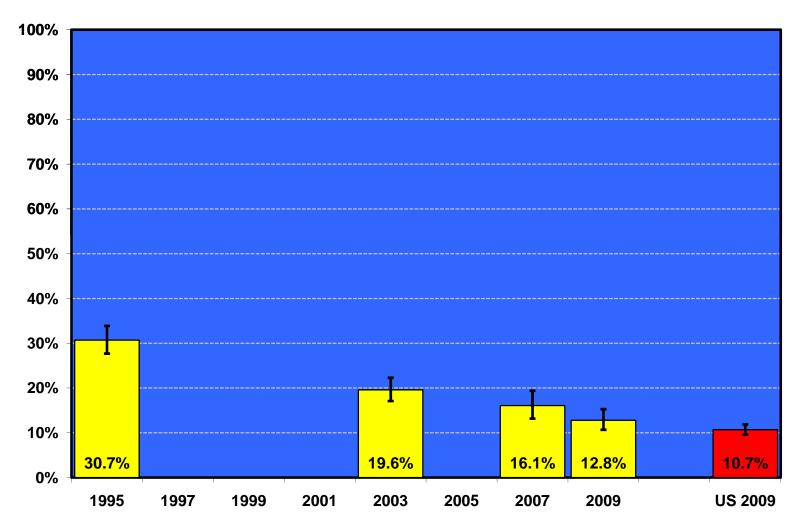


Question: 29 Sig. @ 0.05: 1995>2003, 1995>2007, 1995>2009, 2003>2009 Missing bars indicate less than 100 respondents in the subgroup.



Alaska Statewide High School Survey

Percentage of students who smoked a whole cigarette for the first time before age 13

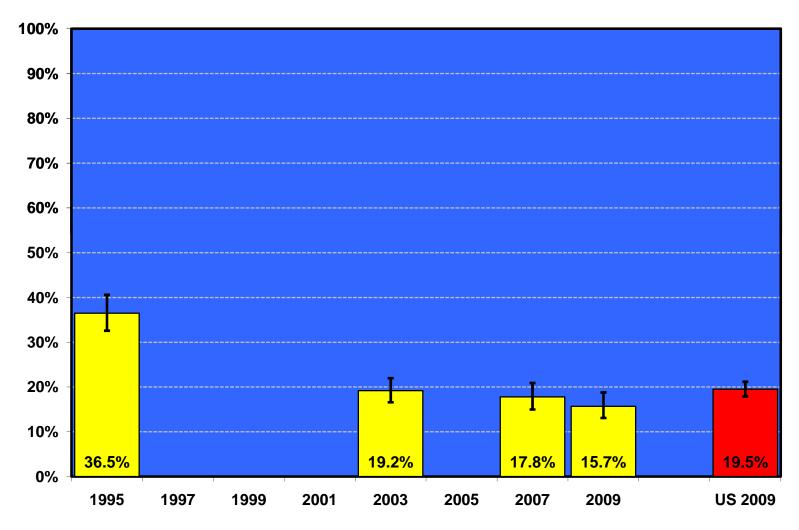


Question: 30 Sig. @ 0.05: 1995>2003, 1995>2007, 1995>2009, 2003>2009 Missing bars indicate less than 100 respondents in the subgroup.



Alaska Statewide High School Survey

Percentage of students who smoked cigarettes on one or more of the past 30 days

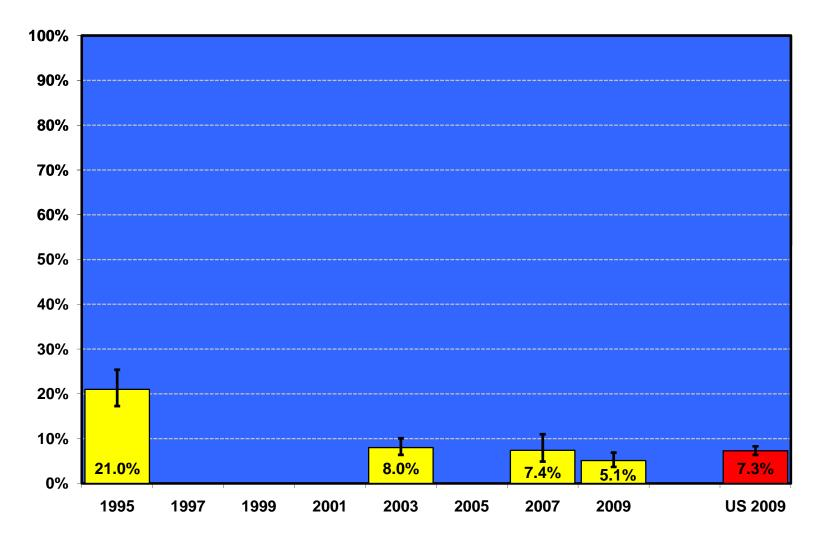


Question: 31 Sig. @ 0.05: 1995>2003, 1995>2007, 1995>2009 Missing bars indicate less than 100 respondents in the subgroup.



Alaska Statewide High School Survey

Percentage of students who smoked cigarettes on 20 or more of the past 30 days

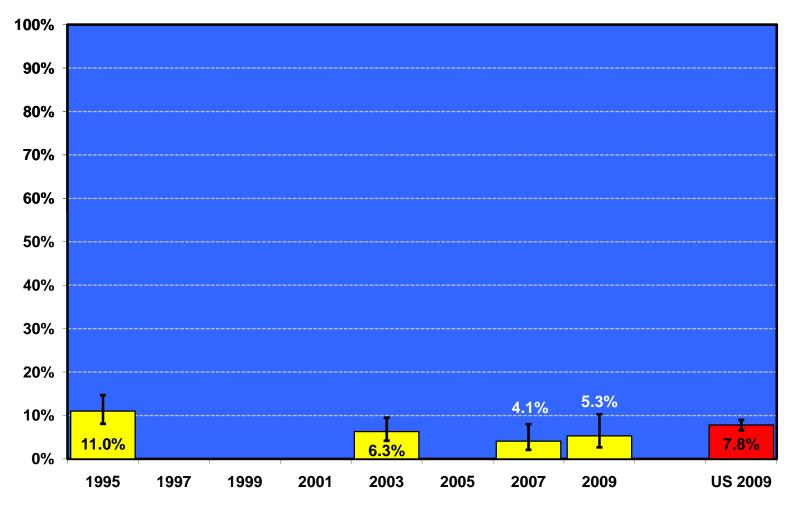


Question: 31 Sig. @ 0.05: 1995>2003, 1995>2007, 1995>2009 Missing bars indicate less than 100 respondents in the subgroup.



Alaska Statewide High School Survey

Among students who reported current cigarette use, the percentage who smoked more than 10 cigarettes per day on the days they smoked during the past 30 days

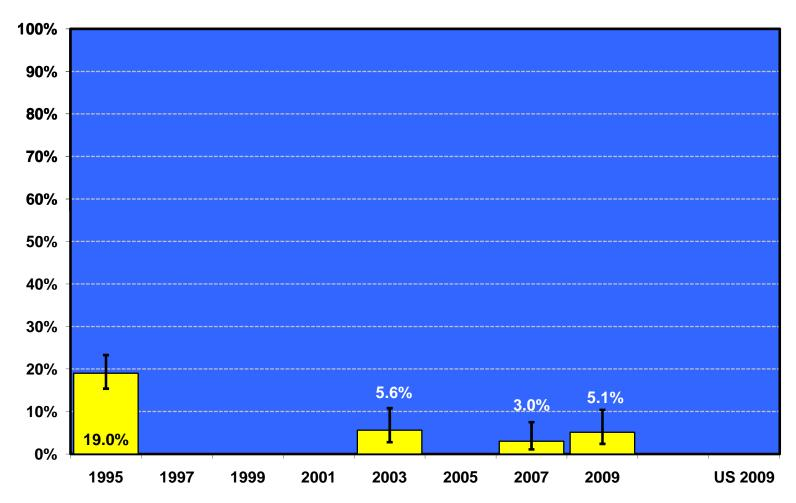


Question: 32 Sig. @ 0.05: 1995>2007



Alaska Statewide High School Survey

Among students who were less than 18 years of age and who reported current cigarette use, the percentage who usually got their own cigarettes by buying them in a store or gas station during the past 30 days

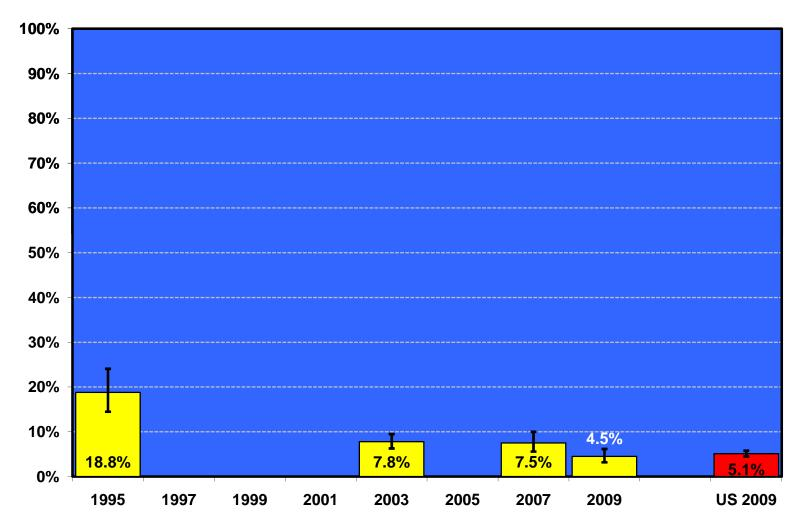


Question: 1 & 31 & 32 Sig. @ 0.05: 1995>2003, 1995>2007, 1995>2009 Missing bars indicate less than 100 respondents in the subgroup.



Alaska Statewide High School Survey

Percentage of students who smoked cigarettes on school property on one or more of the past 30 days

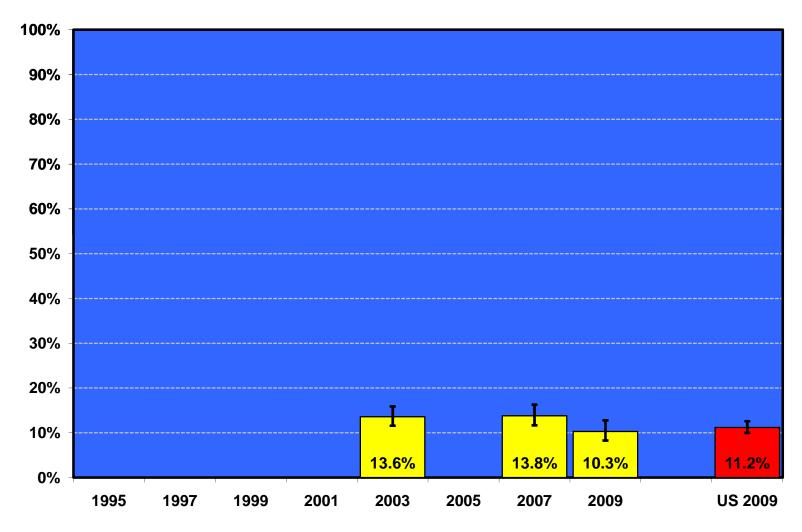


Question: 34 Sig. @ 0.05: 1995>2003, 1995>2007, 1995>2009, 2003>2009 Missing bars indicate less than 100 respondents in the subgroup.



Alaska Statewide High School Survey

Percentage of students who ever smoked cigarettes regularly, that is, at least one cigarette every day for 30 days

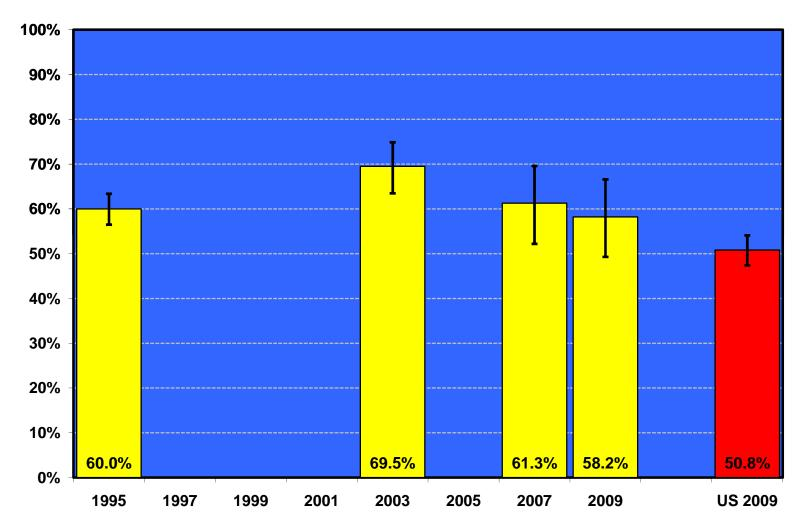


Question: 35 Not Sig. @ 0.05



Alaska Statewide High School Survey

Among students who reported current cigarette use, the percentage who ever tried to quit smoking cigarettes during the past 12 months

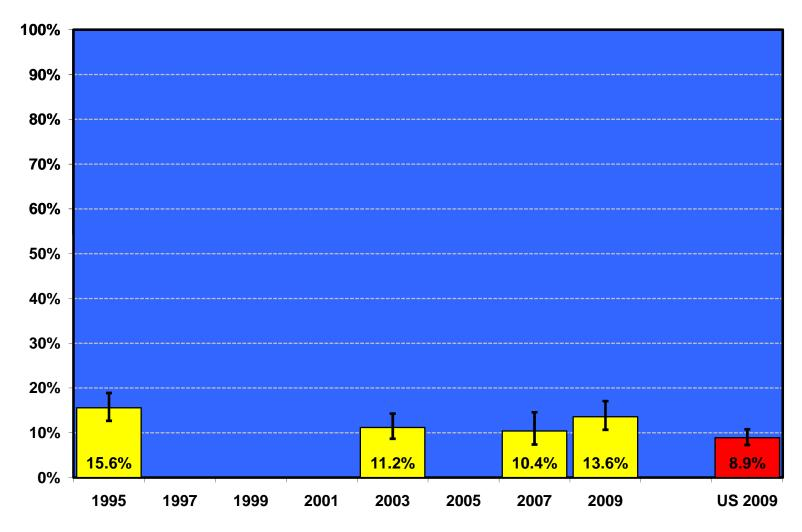


Question: 36 Sig. @ 0.05: 1995<2003



Alaska Statewide High School Survey

Percentage of students who used chewing tobacco or snuff on one or more of the past 30 days

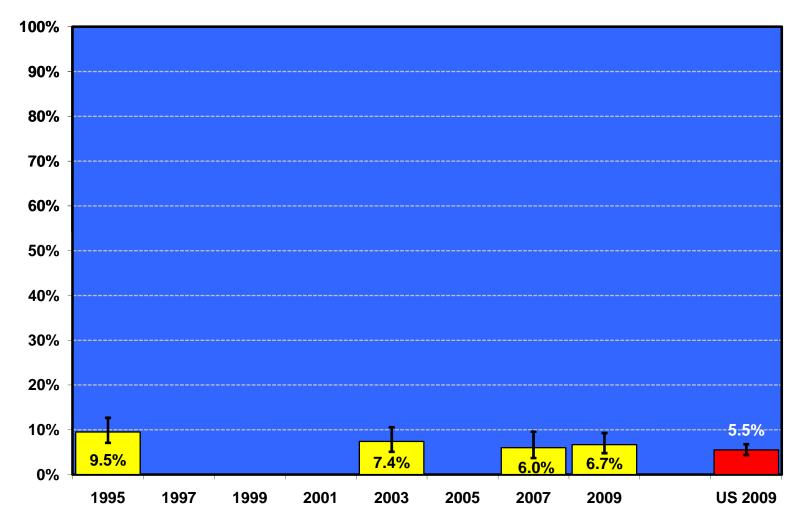


Question: 37 Sig. @ 0.05: AK 2009> US 2009



Alaska Statewide High School Survey

Percentage of students who used chewing tobacco or snuff on school property on one or more of the past 30 days

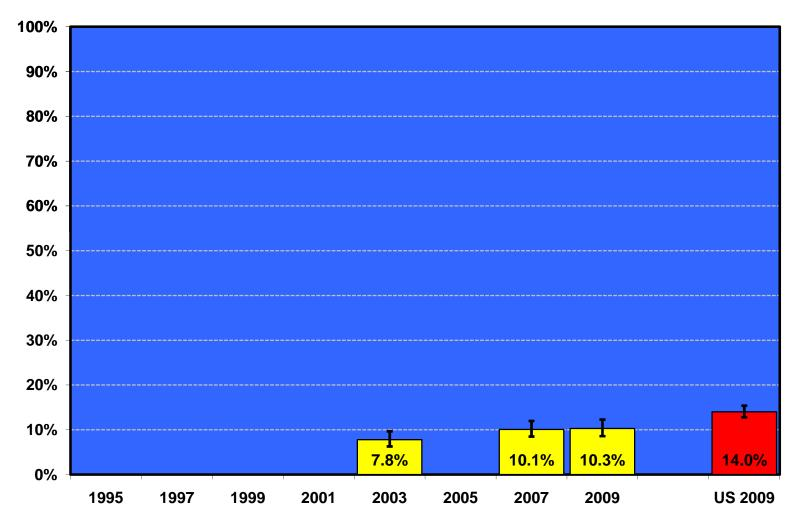


Question: 38 Not Sig. @ 0.05



Alaska Statewide High School Survey

Percentage of students who smoked cigars, cigarillos, or little cigars on one or more of the past 30 days

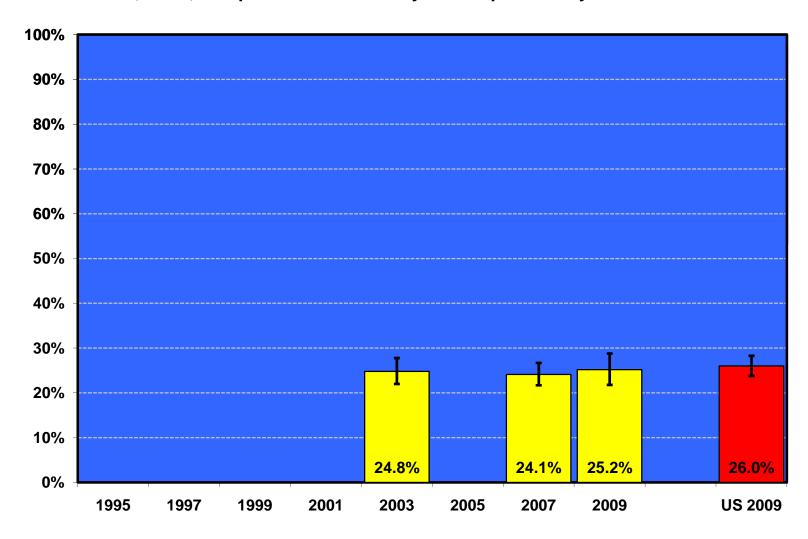


Question: 39 AK 2009 < US 2009



Alaska Statewide High School Survey

Percentage of students who smoked cigarettes or cigars or used chewing tobacco, snuff, or dip on one or more days of the past 30 days

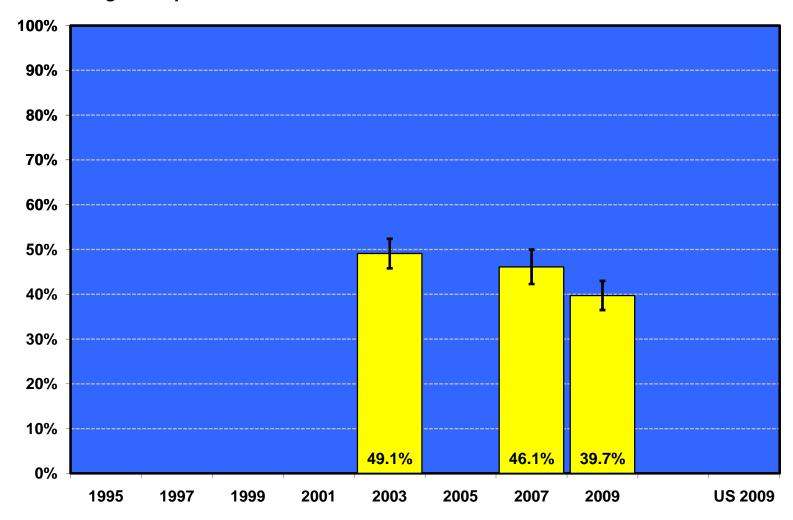


Question: 32 & 37 & 39 Not Sig. @ 0.05



Alaska Statewide High School Survey

Percentage of students who were in the same room with someone who was smoking in the past week

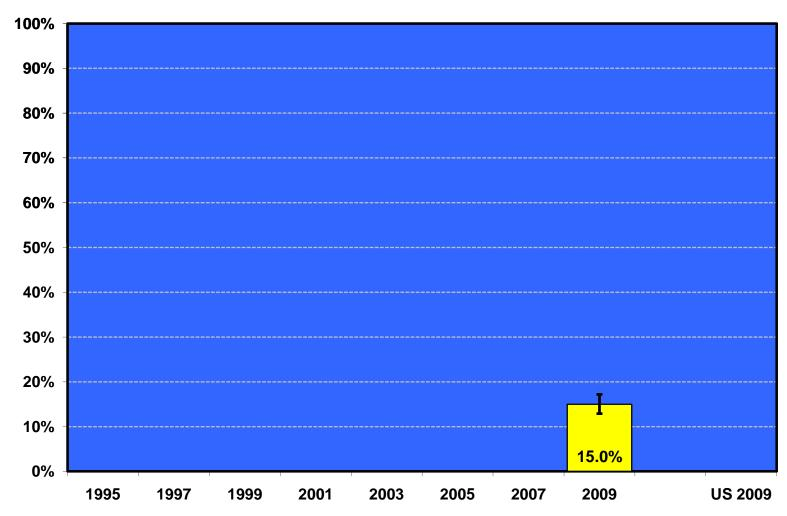


Question: 40 Sig. @ 0.05: 2003>2009



Alaska Statewide High School Survey

Percentage of students who think smoking one or more packs of cigarettes per day is no or slight risk

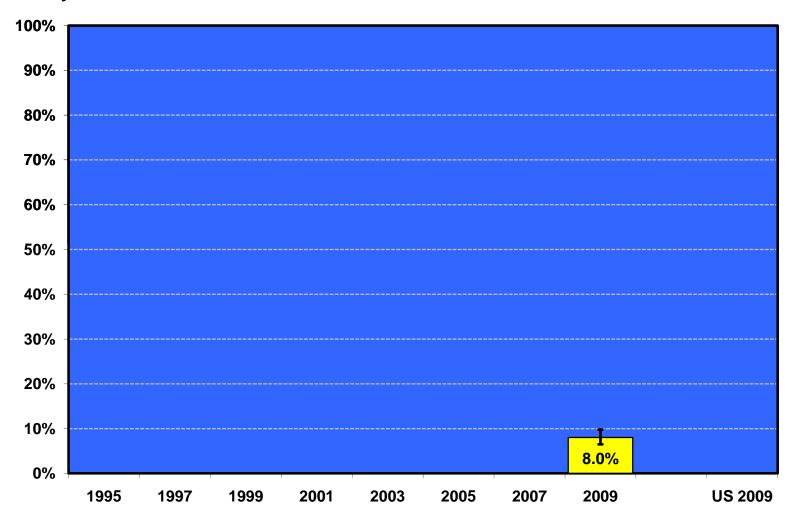


Question:



Alaska Statewide High School Survey

Percentage of students who think smoking one or more packs of cigarettes per day is no risk

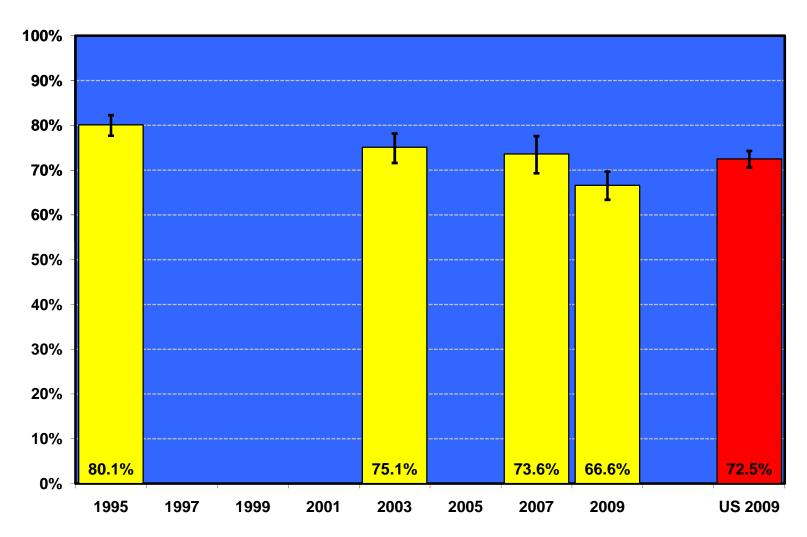


Question:



Alaska Statewide High School Survey

Percentage of students who had at least one drink of alcohol on one or more days during their life

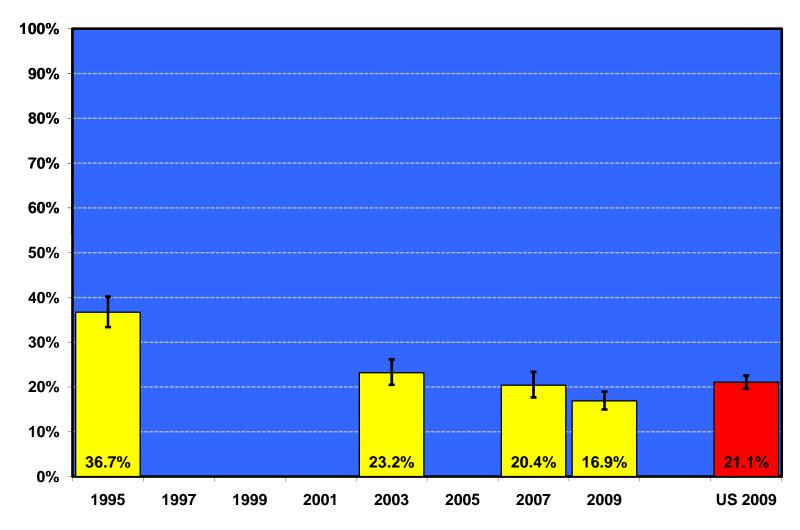


Question: 41 Sig. @ 0.05: 1995>2007, 1995>2009, 2003>2009; AK 2009< US 2007 Missing bars indicate less than 100 respondents in the subgroup.



Alaska Statewide High School Survey

Percentage of students who had their first drink of alcohol other than a few sips before age 13

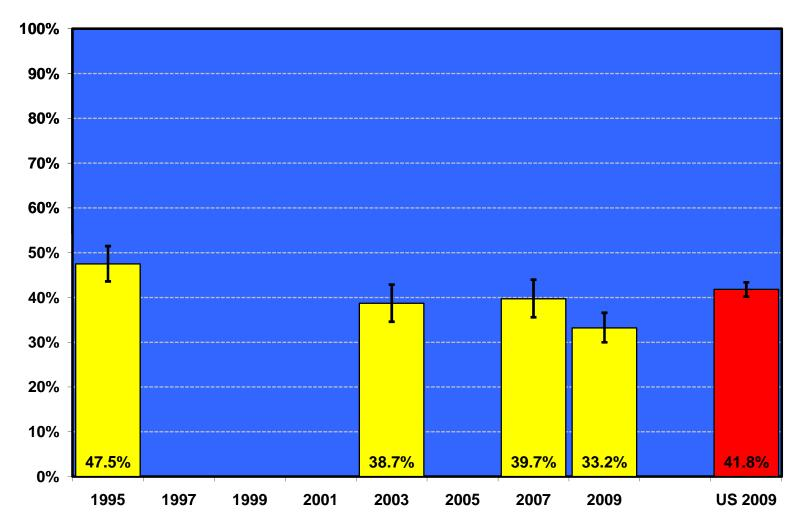


Question: 42 Sig. @ 0.05: 1995>2003, 1995>2007, 1995>2009, 2003>2009; AK 2009< US 2007 Missing bars indicate less than 100 respondents in the subgroup.



Alaska Statewide High School Survey

Percentage of students who had at least one drink of alcohol on one or more of the past 30 days

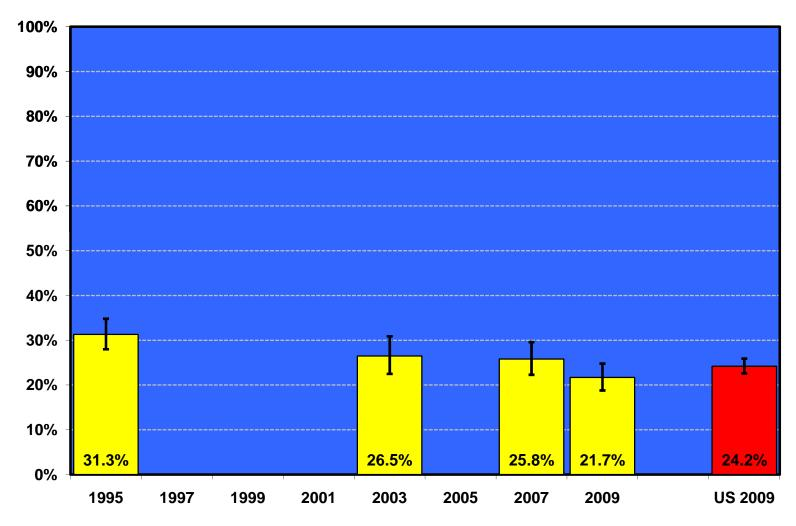


Question: 43 Sig. @ 0.05: 1995>2003, 1995>2009; AK 2009< US 2007 Missing bars indicate less than 100 respondents in the subgroup.



Alaska Statewide High School Survey

Percentage of students who had five or more drinks of alcohol in a row, that is, within a couple of hours, on one or more of the past 30 days

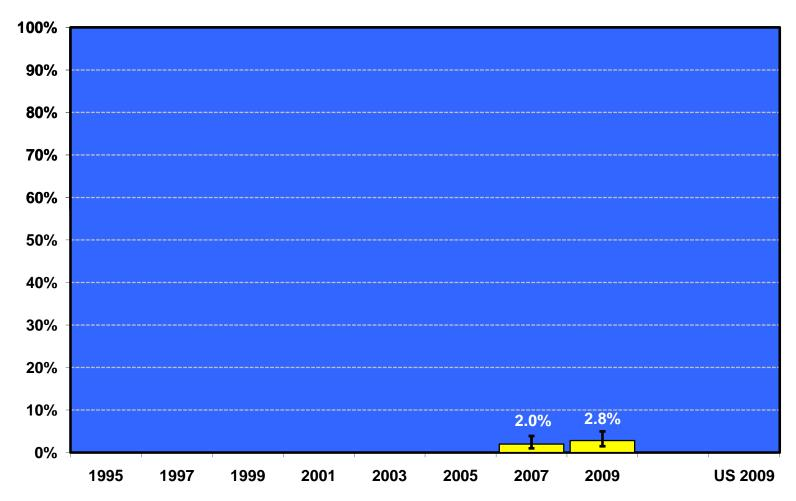


Question: 44 Sig. @ 0.05: 1995>2009



Alaska Statewide High School Survey

Among students who reported current alcohol use, the percentage who usually got the alcohol they drank by buying it in a store during the past 30 days

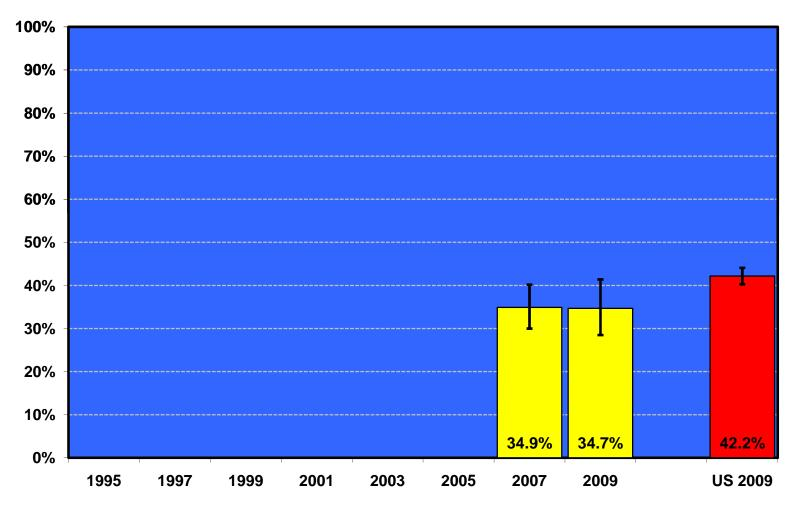


Question: 45 Not Sig. @ 0.05



Alaska Statewide High School Survey

Among students who reported current alcohol use, the percentage who usually got the alcohol they drank from someone who gave it to them in the past 30 days

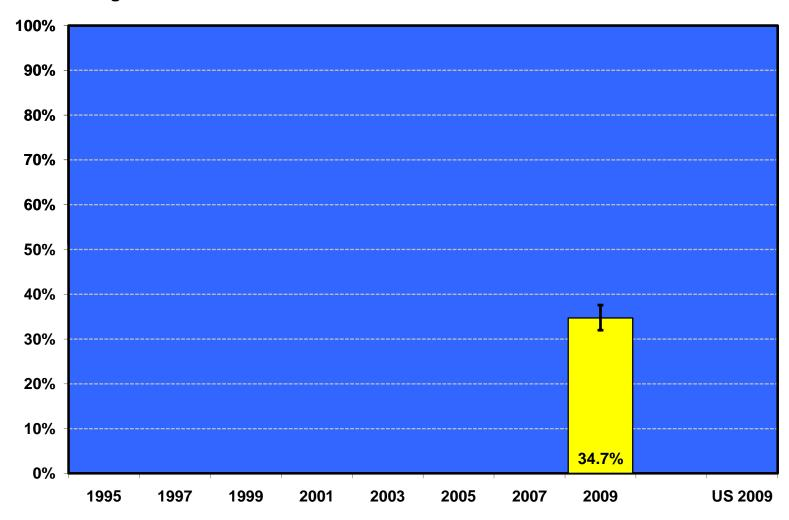


Question: Not Sig. @ 0.05



Alaska Statewide High School Survey

Percentage of students who think one or two drinks of alcohol nearly every day is no or slight risk

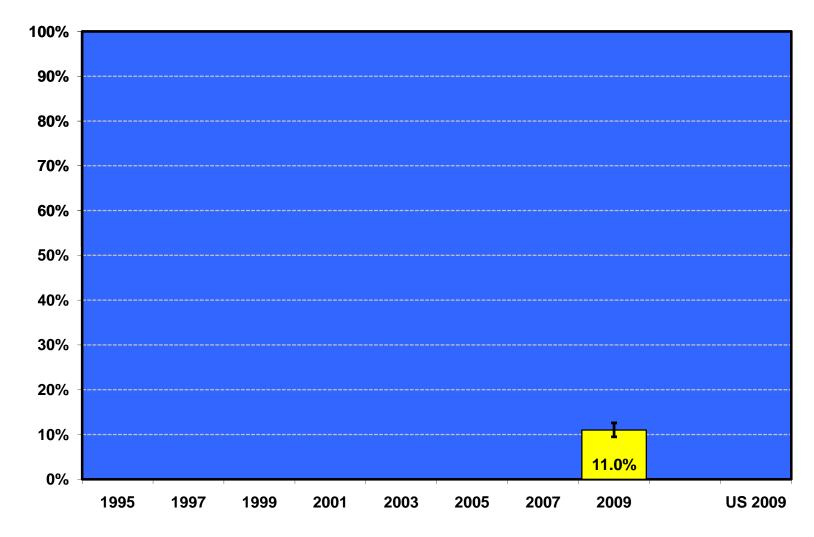


Question:



Alaska Statewide High School Survey

Percentage of students who think one or two drinks of alcohol nearly every day is no risk

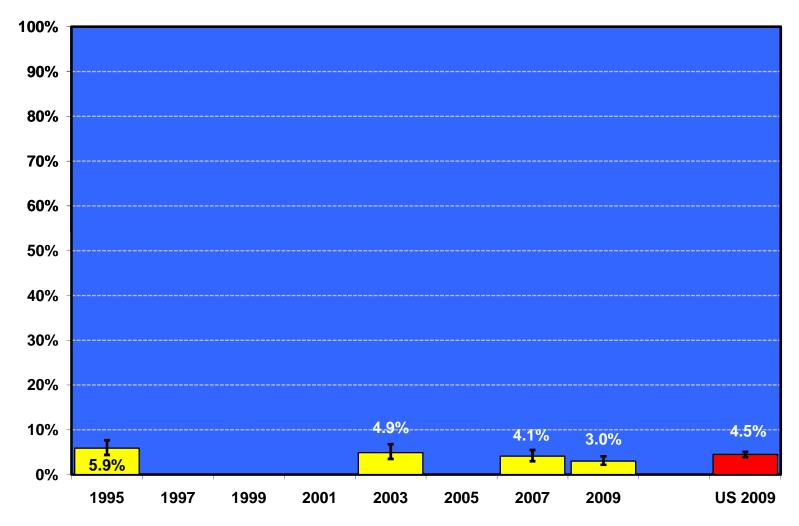


Question:



Alaska Statewide High School Survey

Percentage of students who had at least one drink of alcohol on school property on one or more of the past 30 days

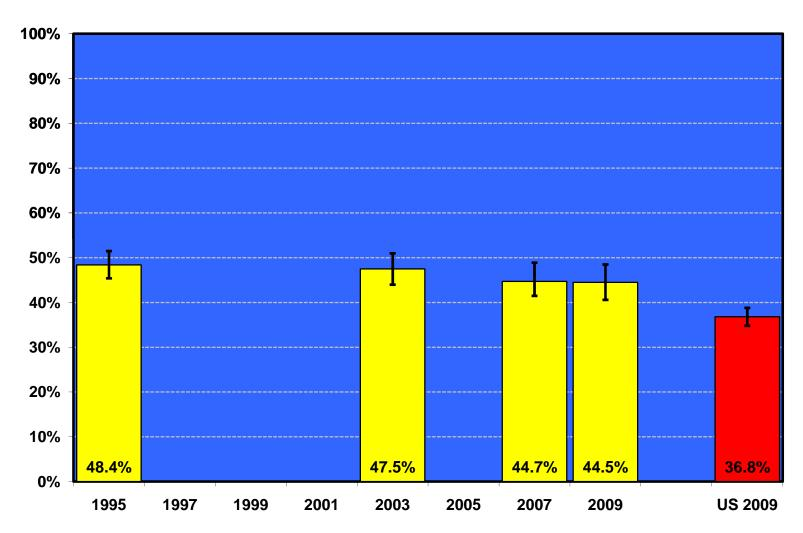


Question: 46 Sig. @ 0.05: 1995>2009



Alaska Statewide High School Survey

Percentage of students who used marijuana one or more times during their life

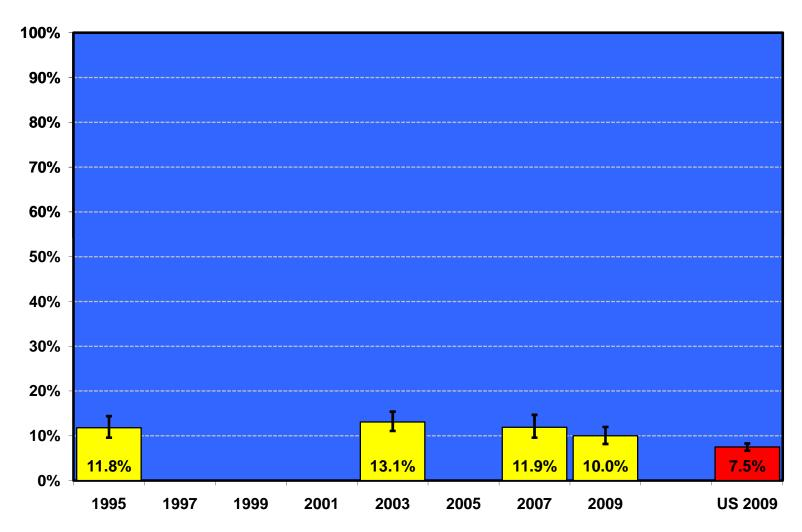


Question: 47 Sig. @ 0.05: AK 2009> US 2009 Missing bars indicate less than 100 respondents in the subgroup.



Alaska Statewide High School Survey

Percentage of students who tried marijuana for the first time before age 13

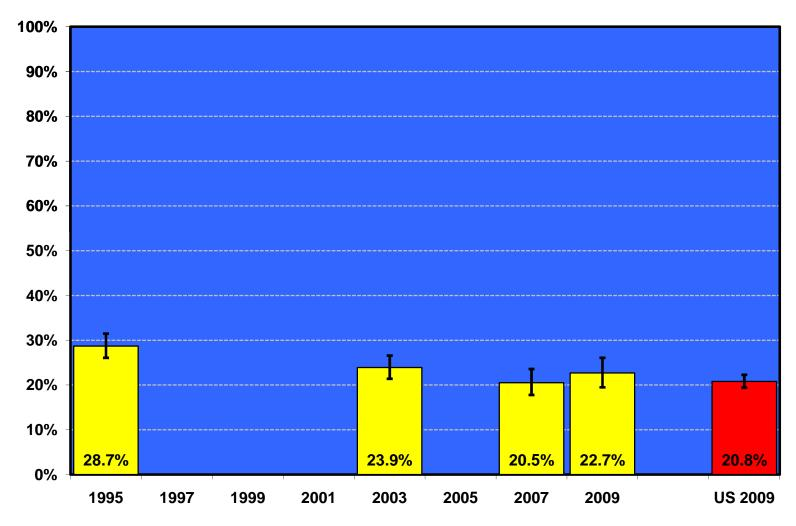


Question: 48 Not Sig. @ 0.05



Alaska Statewide High School Survey

Percentage of students who used marijuana one or more times during the past 30 days

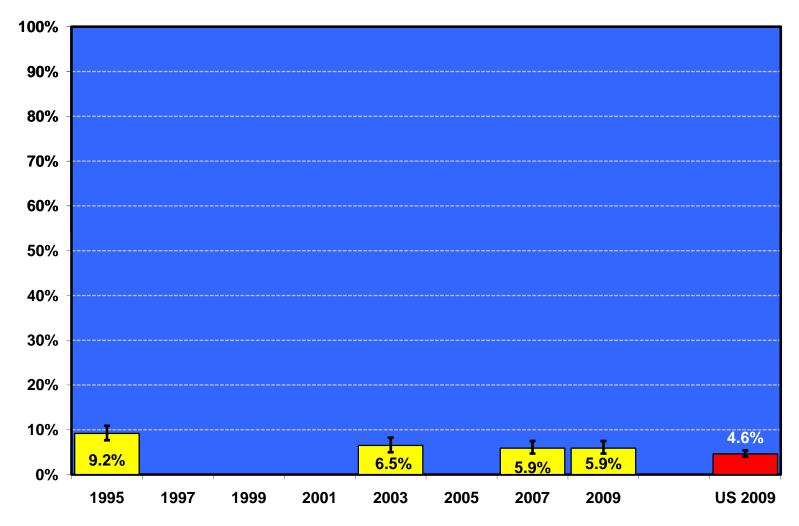


Question: 49 Sig. @ 0.05: 1995>2007



Alaska Statewide High School Survey

Percentage of students who used marijuana on school property one or more times during the past 30 days

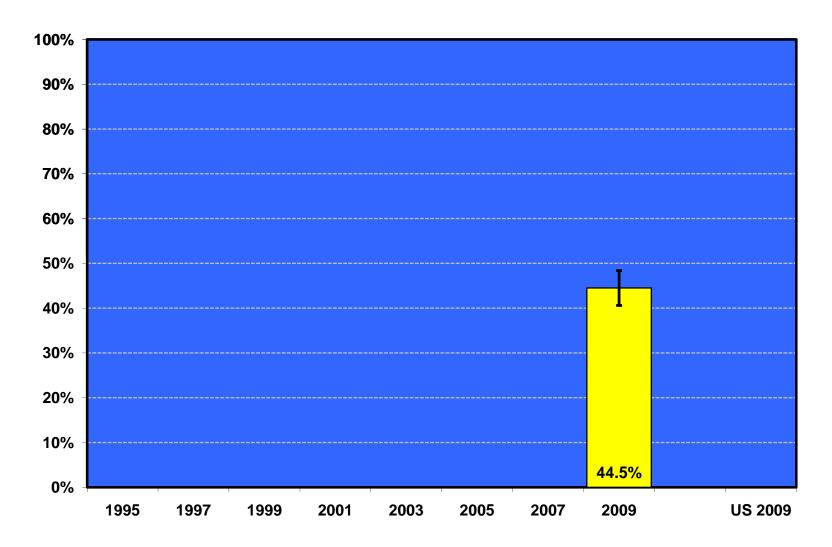


Question: 50 Sig. @ 0.05: 1995>2007, 1995>2009



Alaska Statewide High School Survey

Percentage of students who think smoking marijuana regularly is no or slight risk

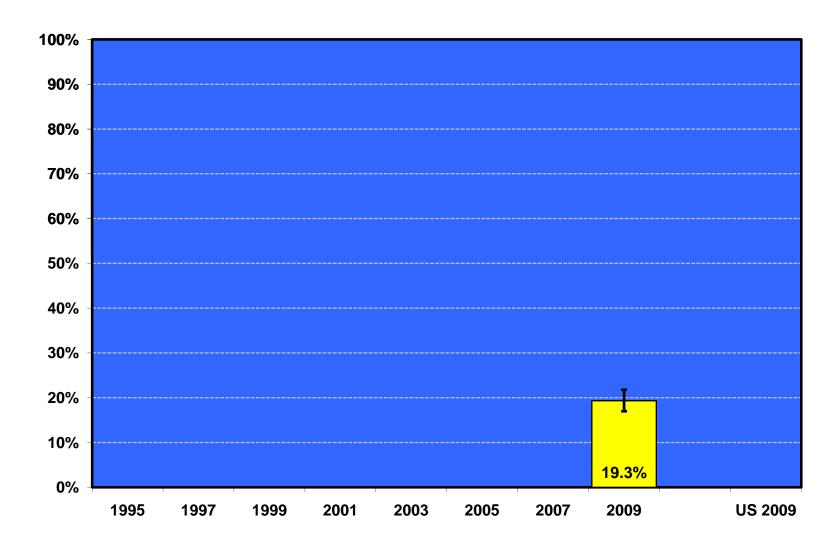


Question:



Alaska Statewide High School Survey

Percentage of students who think smoking marijuana regularly is no risk

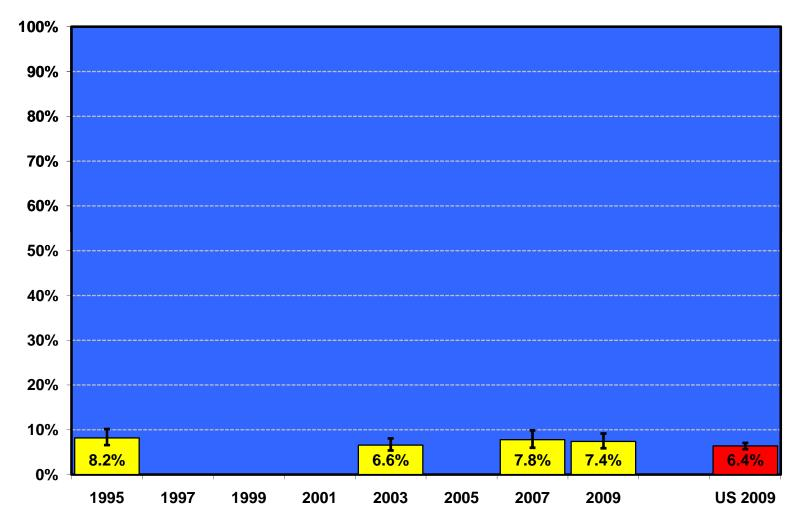


Question:



Alaska Statewide High School Survey

Percentage of students who used any form of cocaine, including powder, crack, or freebase one or more times during their life

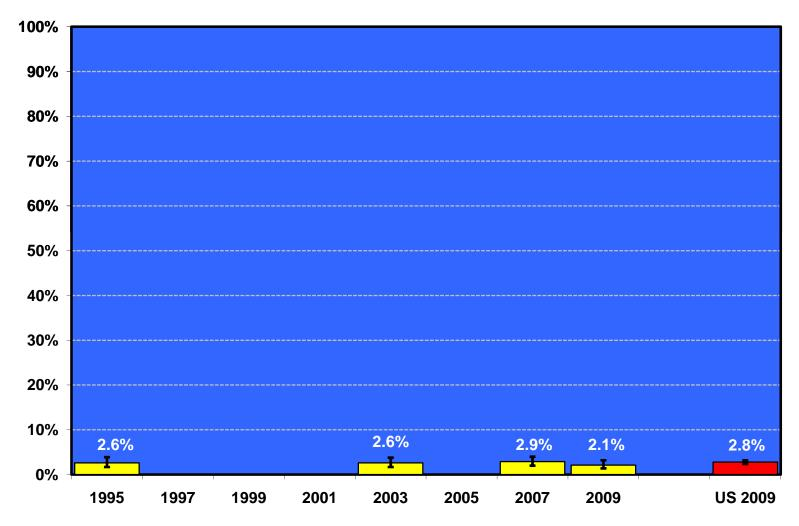


Question: 51 Not Sig. @ 0.05



Alaska Statewide High School Survey

Percentage of students who used any form of cocaine, including powder, crack, or freebase one or more times during the past 30 days

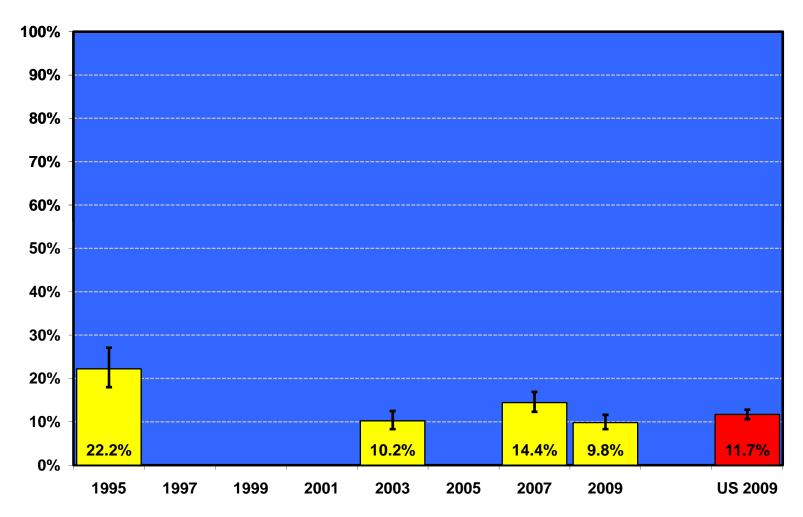


Question: 52 Not Sig. @ 0.05



Alaska Statewide High School Survey

Percentage of students who sniffed glue, breathed the contents of aerosol spray cans, or inhaled any paint or spray to get high one or more times during their life

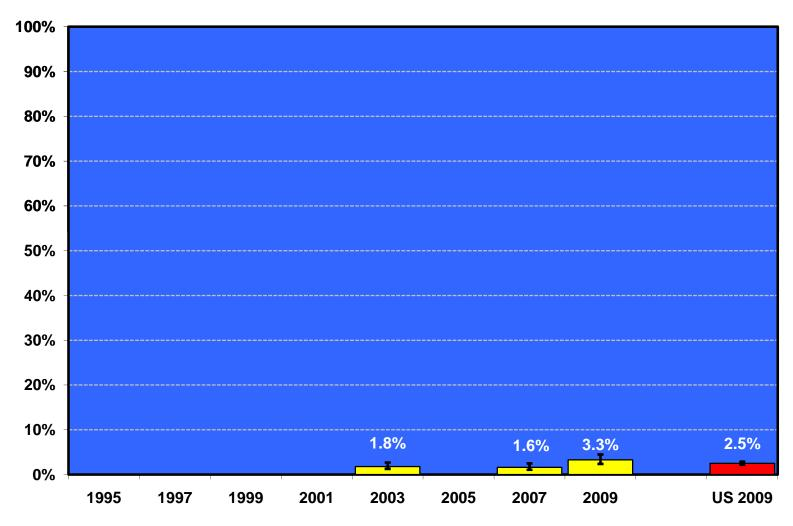


Question: 53 Sig. @ 0.05: 1995>2003, 1995>2007, 1995>2009, 2007>2009 Missing bars indicate less than 100 respondents in the subgroup.



Alaska Statewide High School Survey

Percentage of students who used heroin one or more times during their life

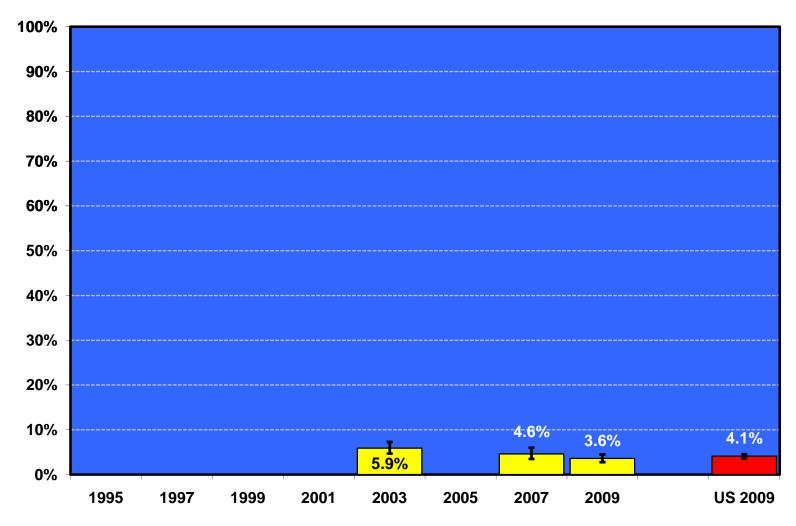


Question: 54 Sig. @ 0.05: 2007<2009



Alaska Statewide High School Survey

Percentage of students who used methamphetamines one or more times during their life

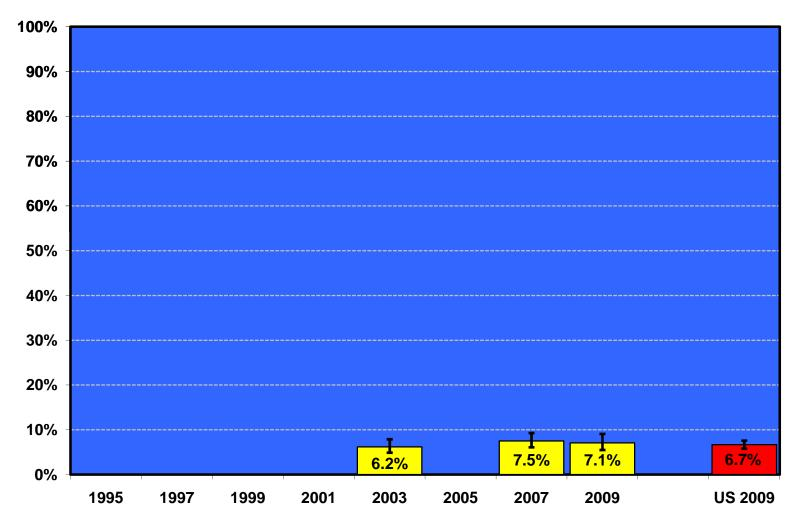


Question: 55 Sig. @ 0.05: 2003>2009



Alaska Statewide High School Survey

Percentage of students who used ecstasy (MDMA) one or more times during their life

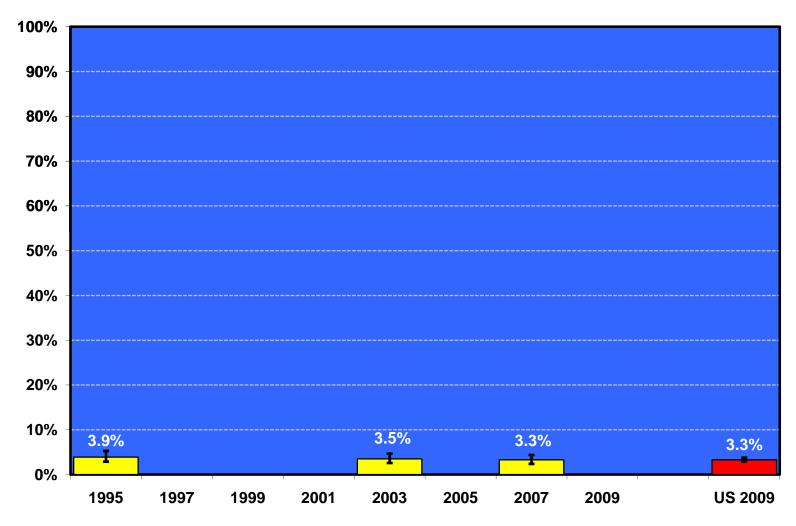


Question: 56 Not Sig. @ 0.05



Alaska Statewide High School Survey

Percentage of students who used steroid pills or shots without a doctor's prescription one or more times during their life

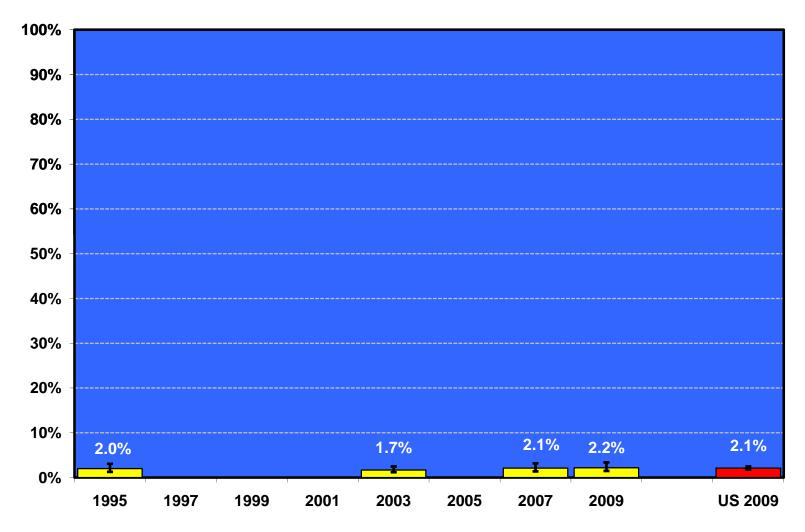


Question: 57 Not Sig. @ 0.05



Alaska Statewide High School Survey

Percentage of students who used a needle to inject any illegal drug into their body one or more times during their life

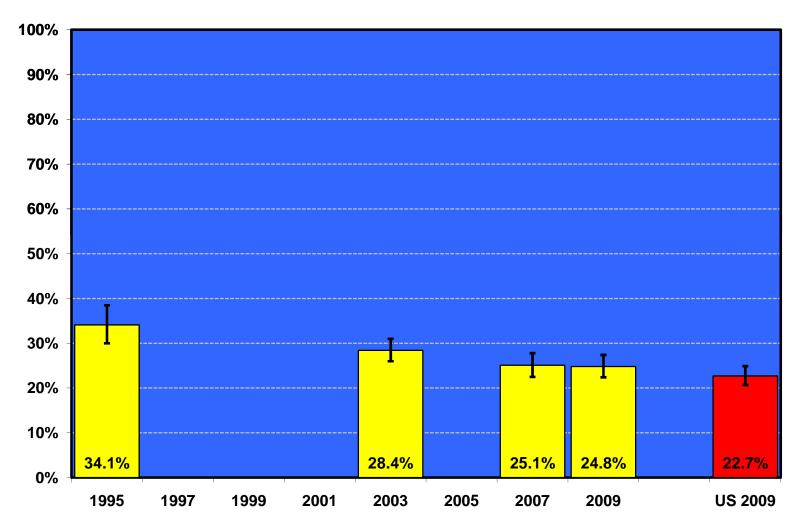


Question: 58 Not Sig. @ 0.05



Alaska Statewide High School Survey

Percentage of students who were offered, sold, or given an illegal drug on school property by someone during the past 12 months

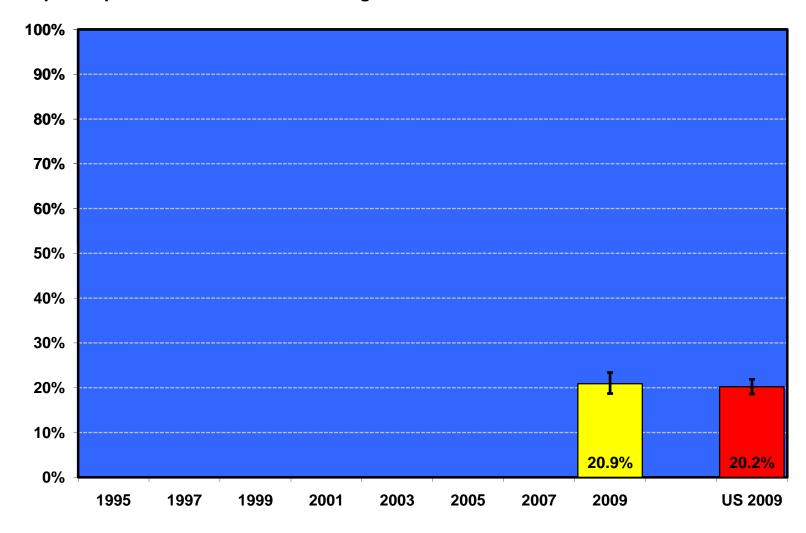


Question: 59 Sig. @ 0.05: 1995>2007, 1995>2009



Alaska Statewide High School Survey

Percentage of students who have taken a prescription drug without a doctor's prescription one or more times during their life

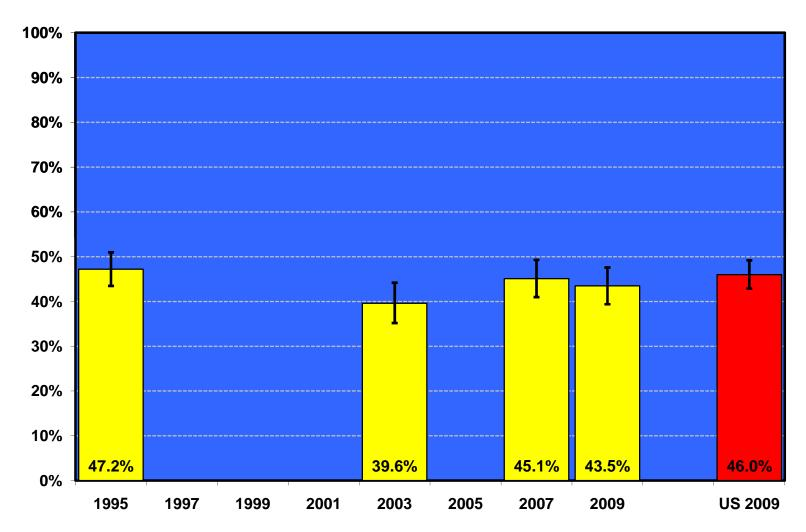


Question:



Alaska Statewide High School Survey

Percentage of students who had sexual intercourse

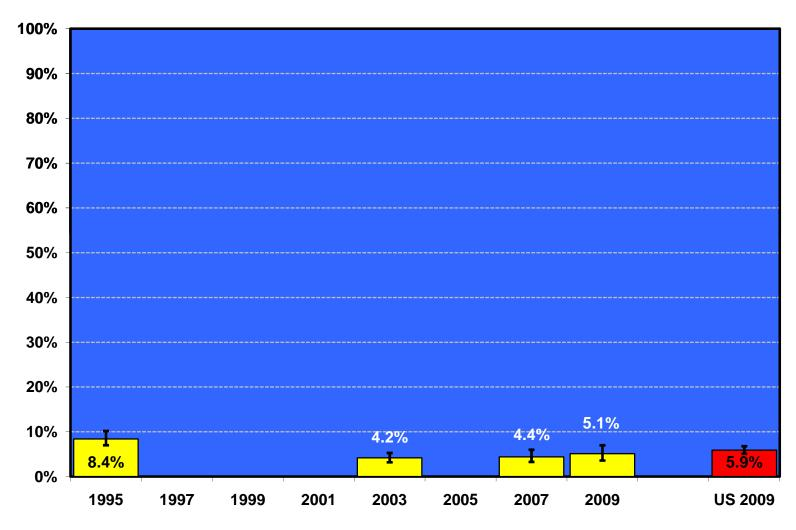


Question: 60 Not Sig. @ 0.05



Alaska Statewide High School Survey

Percentage of students who had sexual intercourse for the first time before age 13

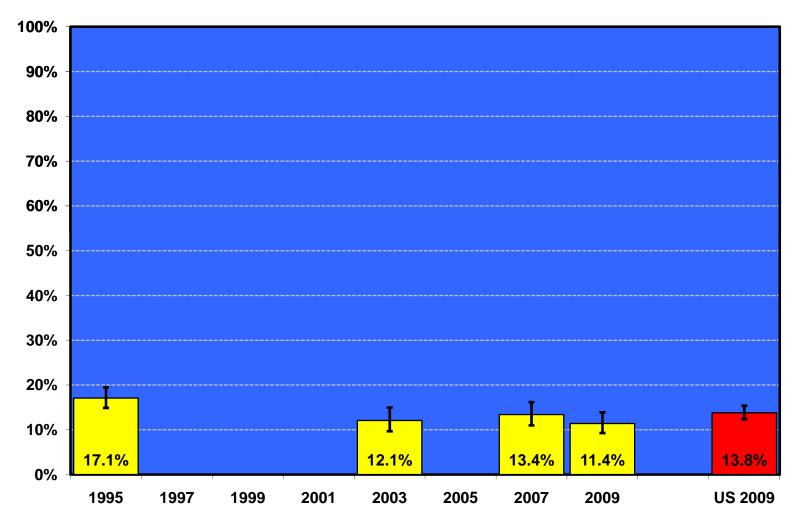


Question: 61 Sig. @ 0.05: 1995>2003, 1995>2007 Missing bars indicate less than 100 respondents in the subgroup.



Alaska Statewide High School Survey

Percentage of students who had sexual intercourse with four or more people during their life

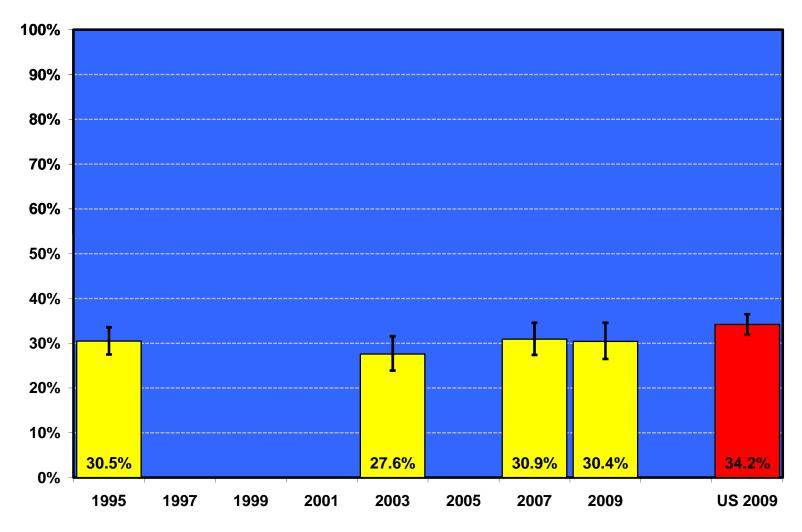


Question: 62 Sig. @ 0.05: 1995>2009



Alaska Statewide High School Survey

Percentage of students who had sexual intercourse with one or more people during the past three months

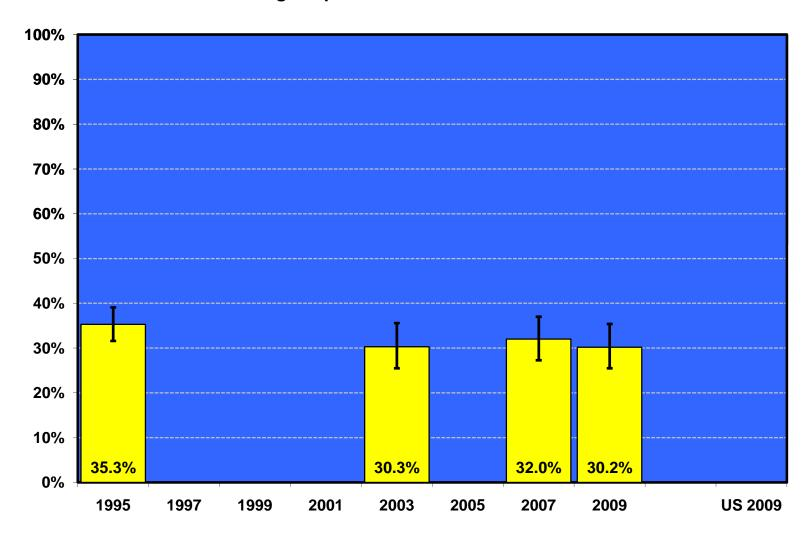


Question: 63 Not Sig. @ 0.05



Alaska Statewide High School Survey

Percentage of students who have ever had sexual intercourse but have not had sexual intercourse during the past three months

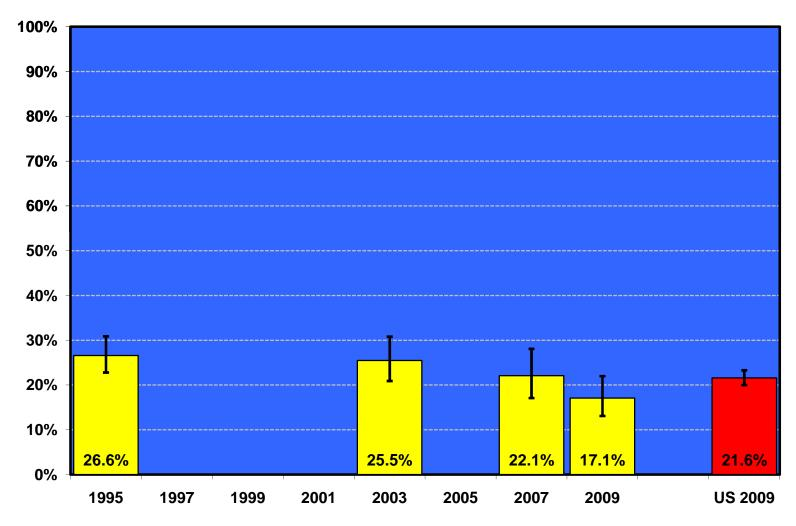


Question: 63 Not Sig. @ 0.05



Alaska Statewide High School Survey

Of students who had sexual intercourse during the past three months, the percentage who drank alcohol or used drugs before last sexual intercourse

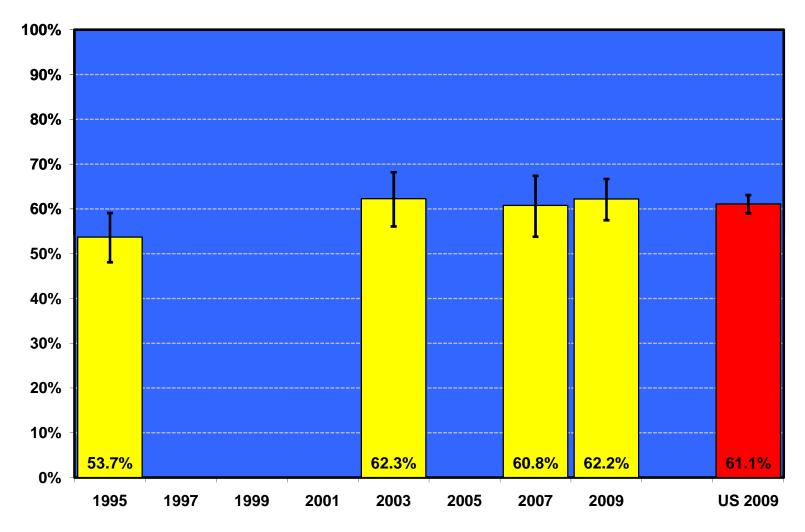


Question: 64 Sig. @ 0.05: 1995>2009



Alaska Statewide High School Survey

Of students who had sexual intercourse during the past three months, the percentage who used a condom during last sexual intercourse

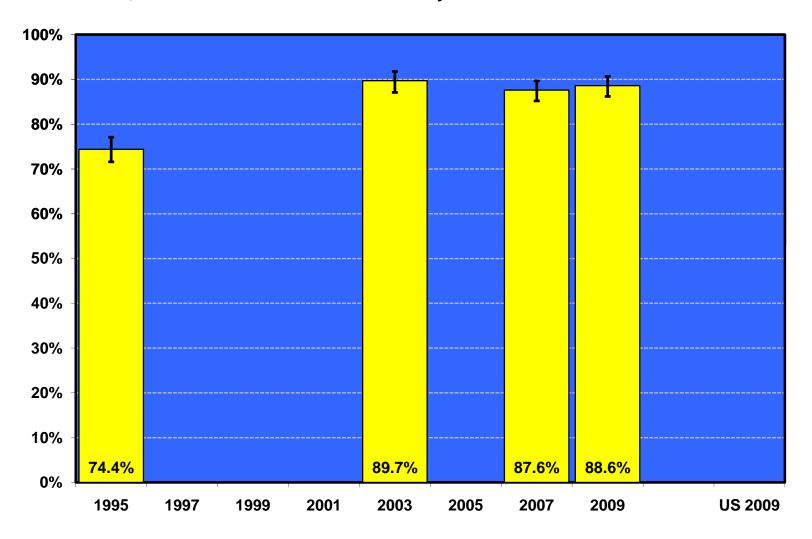


Question: 65 Not Sig. @ 0.05



Alaska Statewide High School Survey

Percentage of students who have never had sex, haven't had sex in the last 3 months, or used a condom the last time they had sex

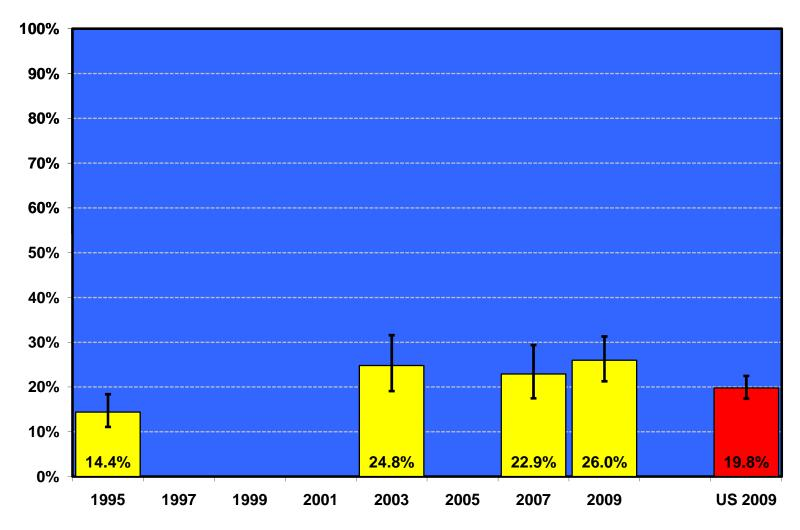


Question: 60 & 63 & 65 Sig. @ 0.05: 1995<2003, 1995<2007, 1995<2009 Missing bars indicate less than 100 respondents in the subgroup.



Alaska Statewide High School Survey

Of students who had sexual intercourse during the past three months, the percentage who used birth control pills during last sexual intercourse

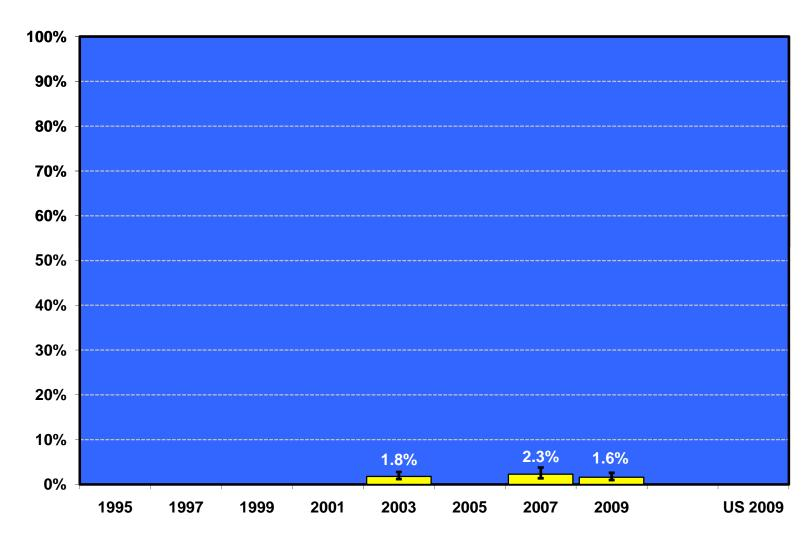


Question: 66 Sig. @ 0.05: 1995<2003, 1995<2009; AK 2009>US 2007 Missing bars indicate less than 100 respondents in the subgroup.



Alaska Statewide High School Survey

Percentage of students who are underweight

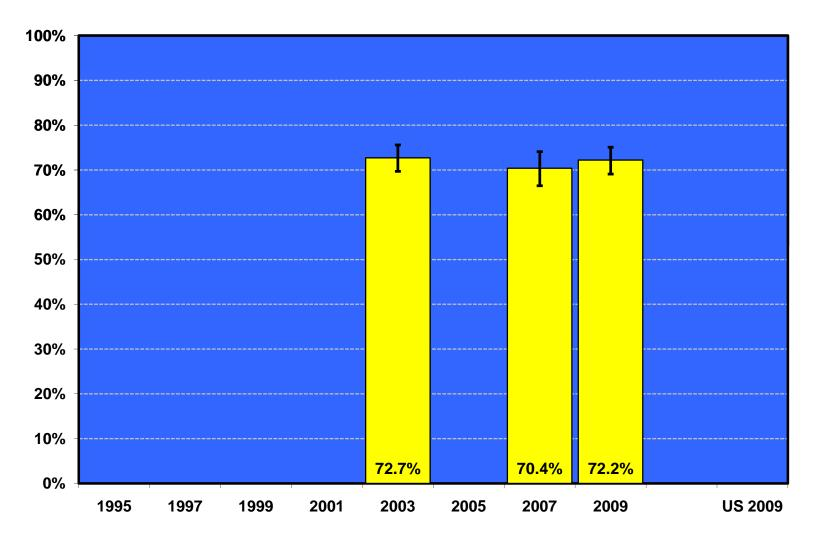


Question: 6 & 7 Not Sig. @ 0.05 Missing bars indicate less than 100 respondents in the subgroup.



Alaska Statewide High School Survey

Percentage of students who are of normal weight

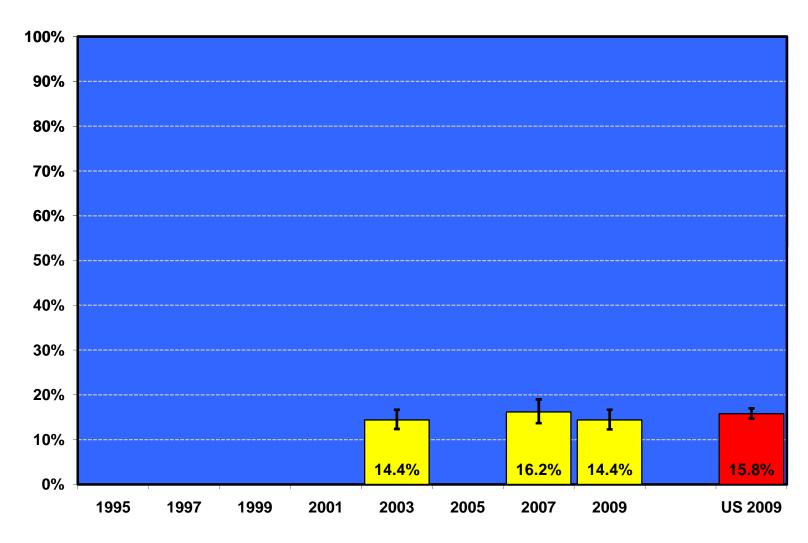


Question: 6 & 7 Not Sig. @ 0.05 Missing bars indicate less than 100 respondents in the subgroup.



Alaska Statewide High School Survey

Percentage of students who are overweight

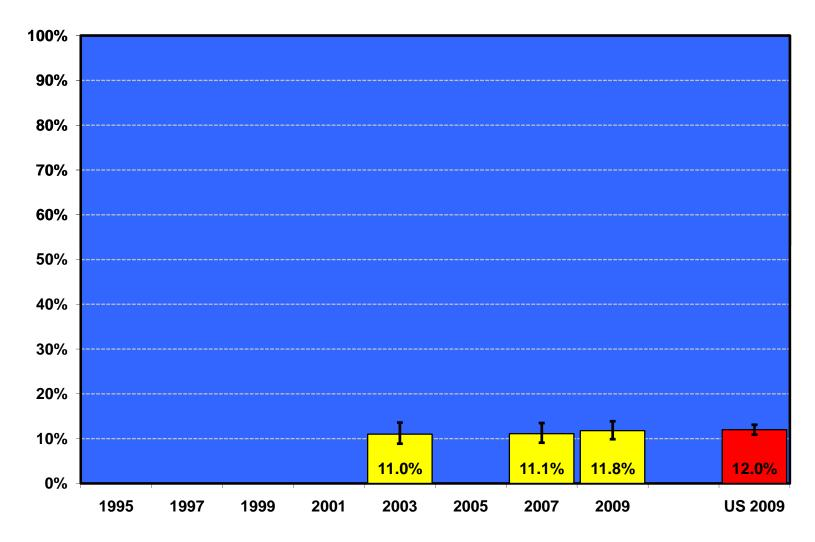


Question: 6 & 7 Not Sig. @ 0.05 Missing bars indicate less than 100 respondents in the subgroup.



Alaska Statewide High School Survey

Percentage of students who are obese

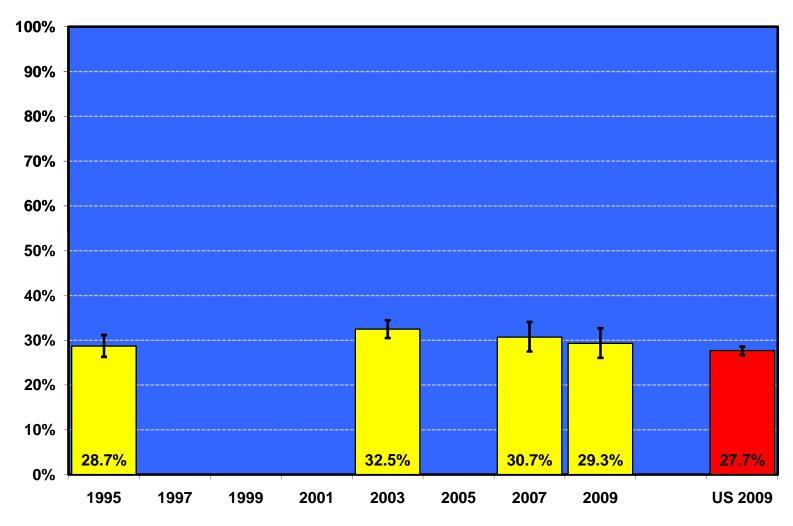


Question: 6 & 7 Not Sig. @ 0.05 Missing bars indicate less than 100 respondents in the subgroup.



Alaska Statewide High School Survey

Percentage of students who described themselves as slightly or very overweight

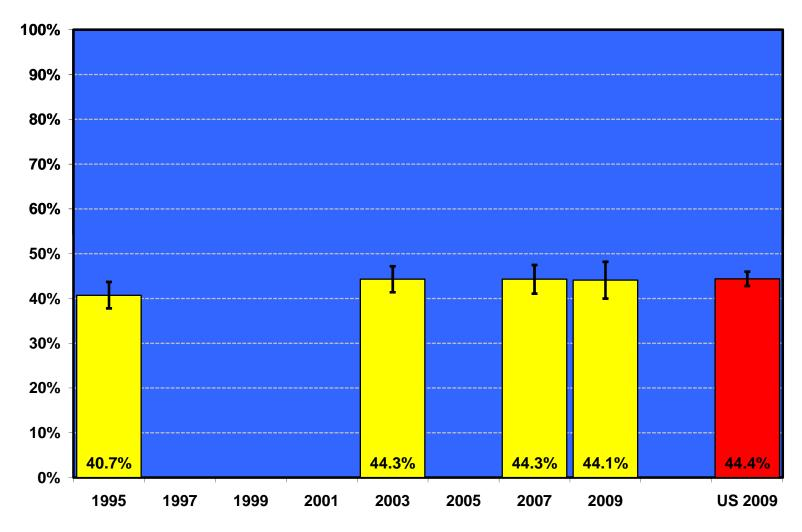


Question: 67 Not Sig. @ 0.05



Alaska Statewide High School Survey

Percentage of students who were trying to lose weight

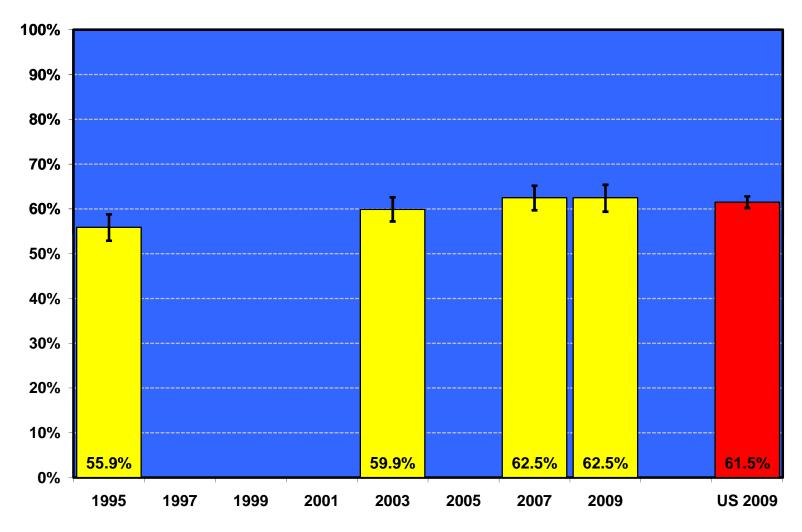


Question: 68 Not Sig. @ 0.05



Alaska Statewide High School Survey

Percentage of students who exercised to lose weight or to keep from gaining weight during the past 30 days

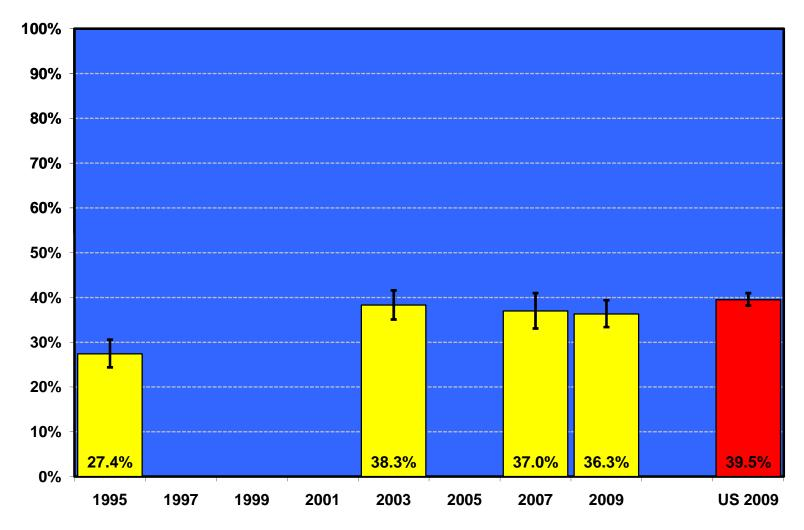


Question: 69 Sig. @ 0.05: 1995<2007, 1995<2009



Alaska Statewide High School Survey

Percentage of students who ate less food, fewer calories, or foods low in fat to lose weight or to keep from gaining weight during the past 30 days

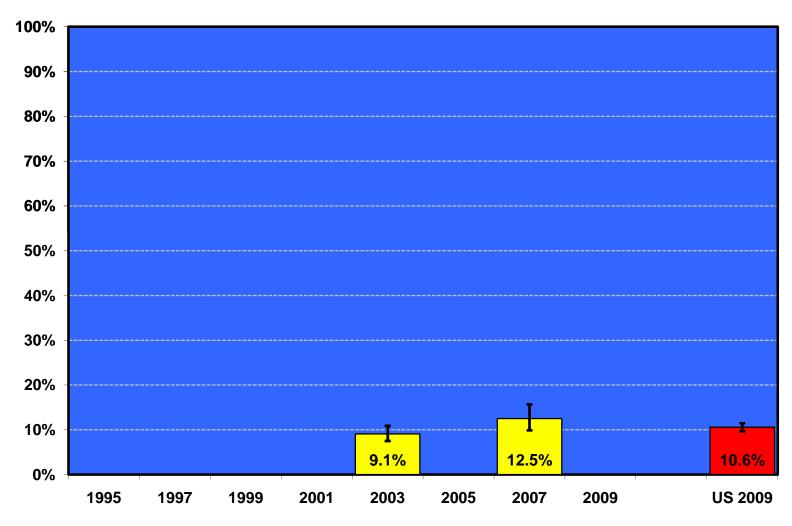


Question: 70 Sig. @ 0.05: 1995<2003, 1995<2007, 1995<2009; AK 2009<US 2007 Missing bars indicate less than 100 respondents in the subgroup.



Alaska Statewide High School Survey

Percentage of students who went without eating for 24 hours or more to lose weight or to keep from gaining weight during the past 30 days

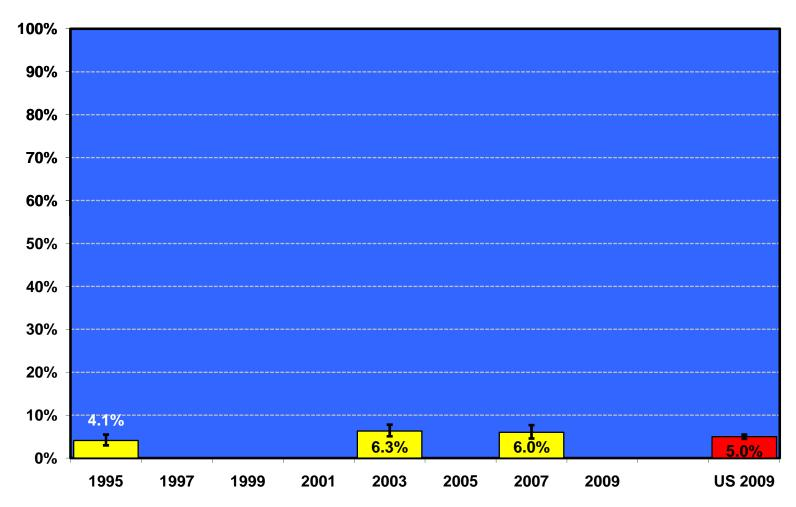


Question: 71 Not Sig. @ 0.05



Alaska Statewide High School Survey

Percentage of students who took diet pills, powders, or liquids without a doctor's advice to lose weight or to keep from gaining weight during the past 30 days

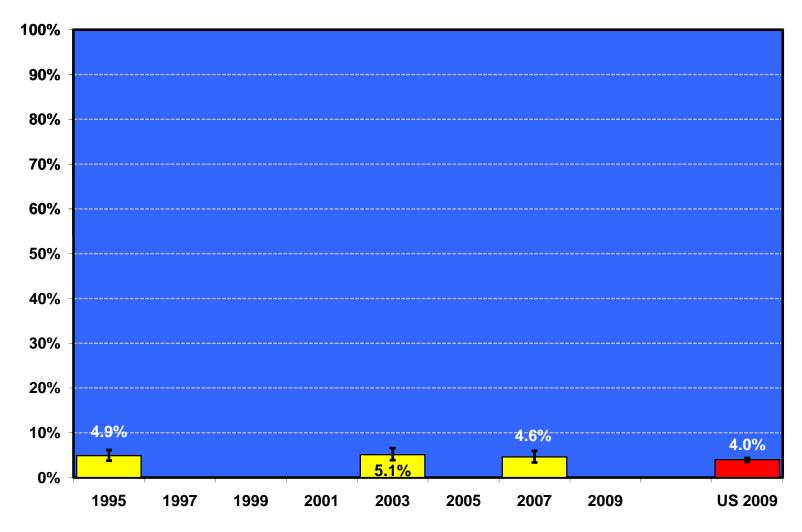


Question: 72 Not Sig. @ 0.05



Alaska Statewide High School Survey

Percentage of students who vomited or took laxatives to lose weight or to keep from gaining weight during the past 30 days

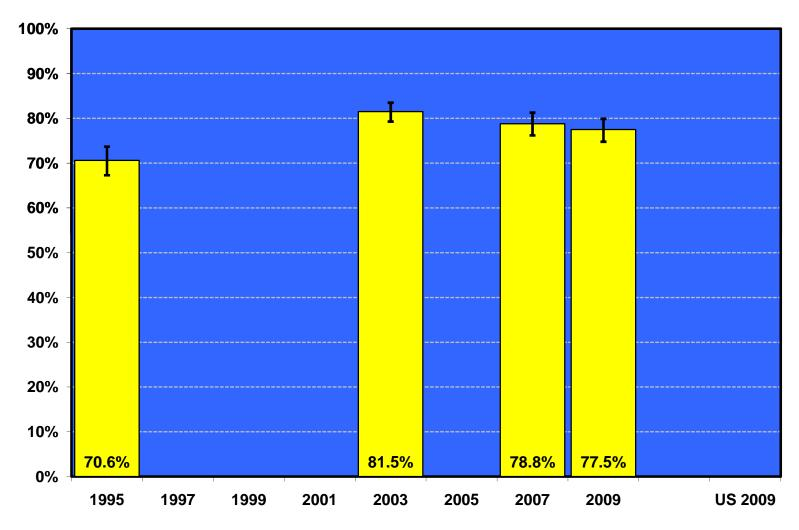


Question: 73 Not Sig. @ 0.05



Alaska Statewide High School Survey

Percentage of students who drank 100% fruit juices one or more times during the past seven days

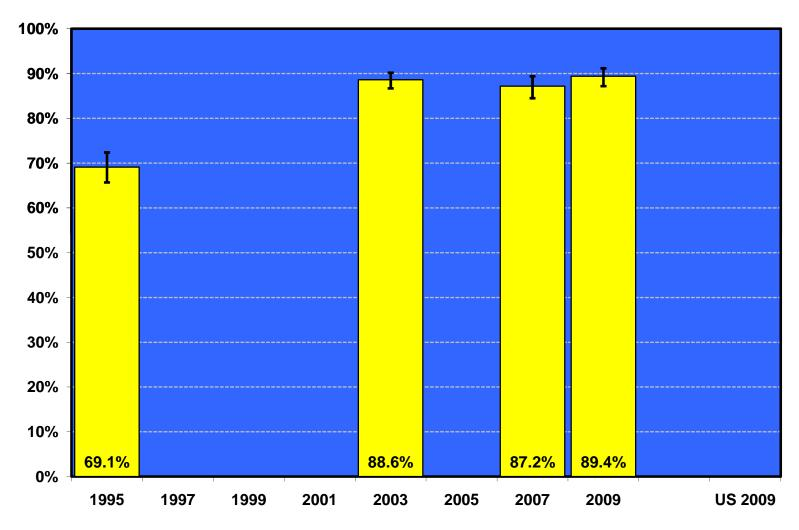


Question: 74 Sig. @ 0.05: 1995<2003, 1995<2007, 1995<2009 Missing bars indicate less than 100 respondents in the subgroup.



Alaska Statewide High School Survey

Percentage of students who ate fruit one or more times during the past seven days

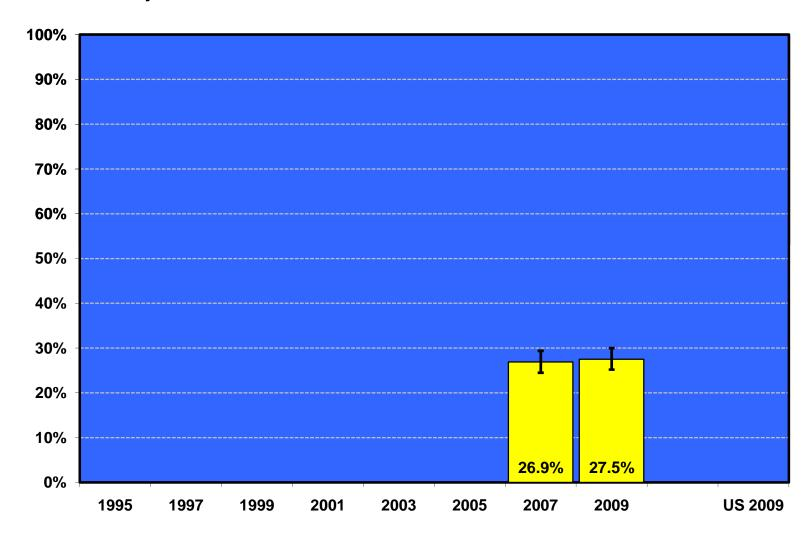


Question: 75 Sig. @ 0.05: 1995<2003, 1995<2007, 1995<2009 Missing bars indicate less than 100 respondents in the subgroup.



Alaska Statewide High School Survey

Percentage of students who ate fruits two or more times per day during the past seven days

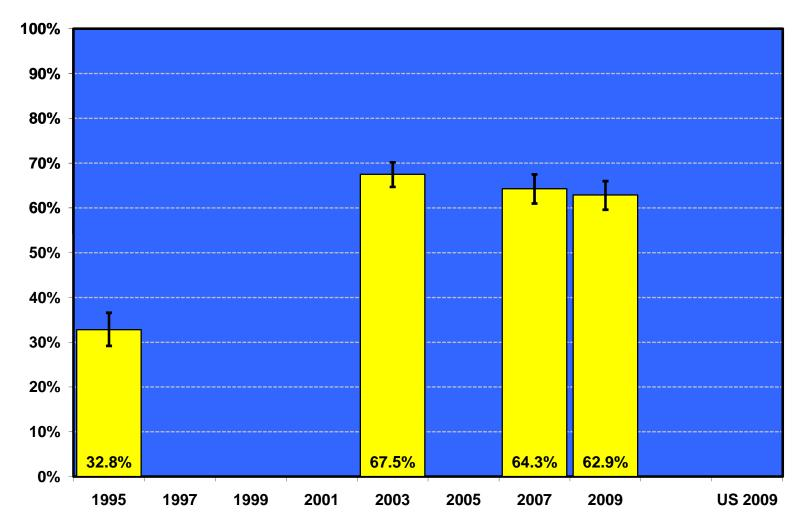


Question: Not Sig. @ 0.05



Alaska Statewide High School Survey

Percentage of students who ate green salad one or more times during the past seven days

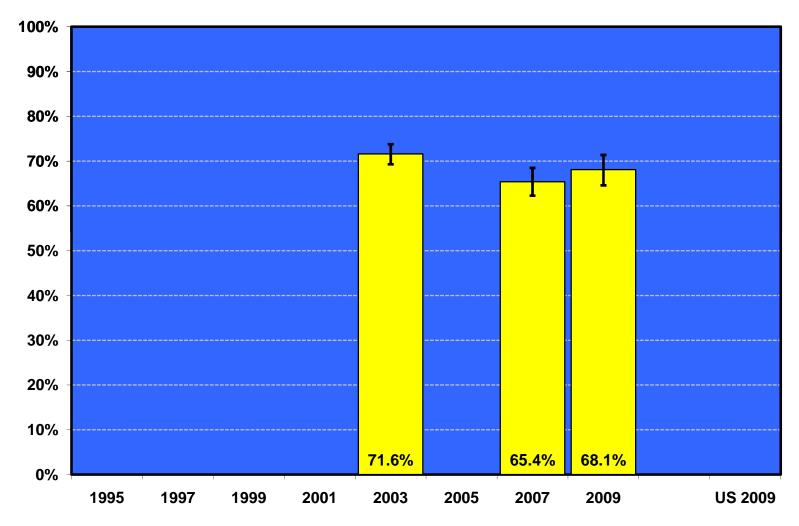


Question: 76 Sig. @ 0.05: 1995<2003, 1995<2007, 1995<2009 Missing bars indicate less than 100 respondents in the subgroup.



Alaska Statewide High School Survey

Percentage of students who ate potatoes one or more times during the past seven days

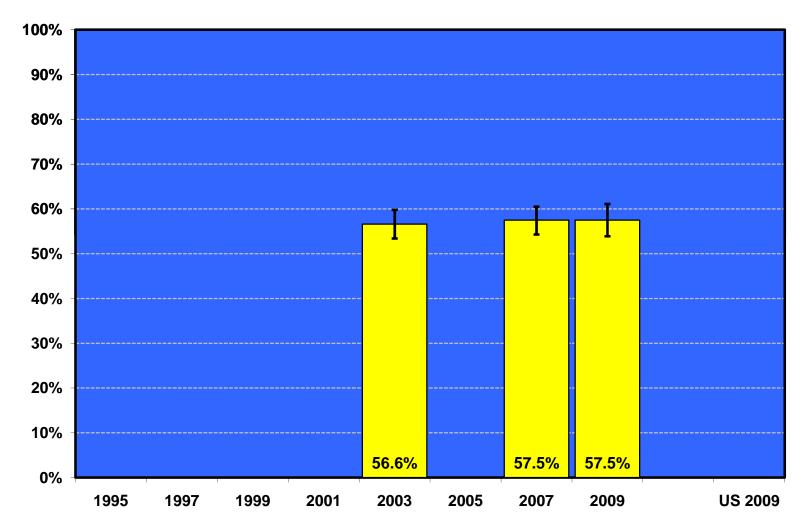


Question: 77 Sig. @ 0.05: 2003>2007



Alaska Statewide High School Survey

Percentage of students who ate carrots one or more times during the past seven days

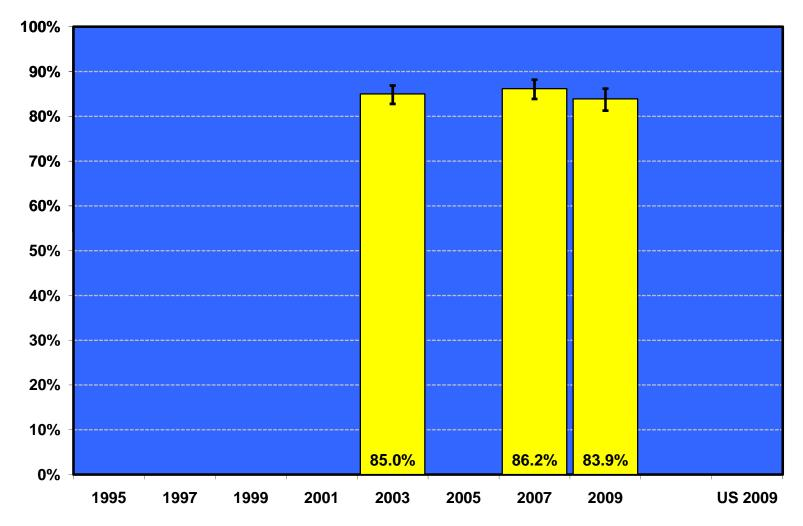


Question: 78 Not Sig. @ 0.05



Alaska Statewide High School Survey

Percentage of students who ate other vegetables one or more times during the past seven days

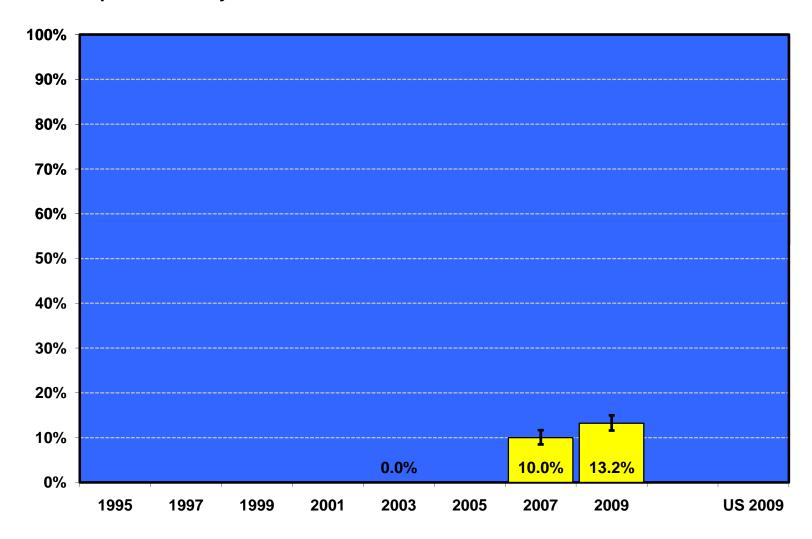


Question: 79 Not Sig. @ 0.05



Alaska Statewide High School Survey

Percentage of students who ate vegetables three or more times per day during the past seven days

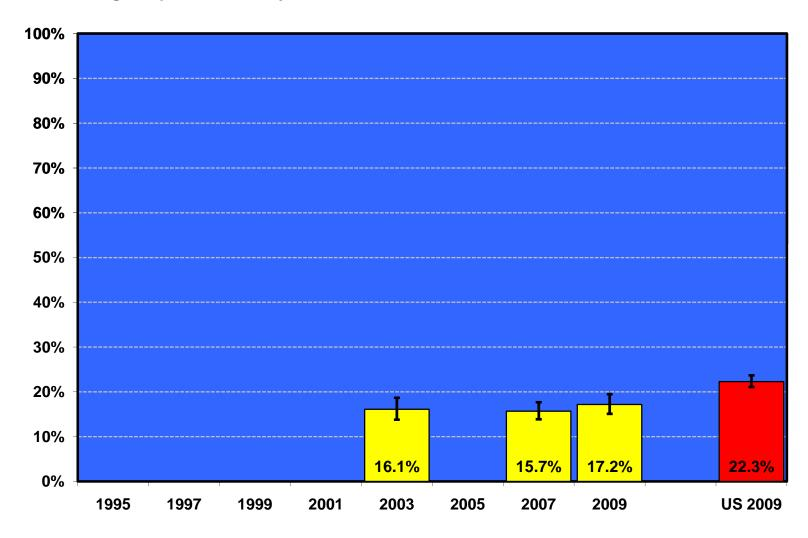


Question: Sig. @ 0.05: 2007<2009



Alaska Statewide High School Survey

Percentage of students who ate fruits and vegetables five or more times per day during the past seven days

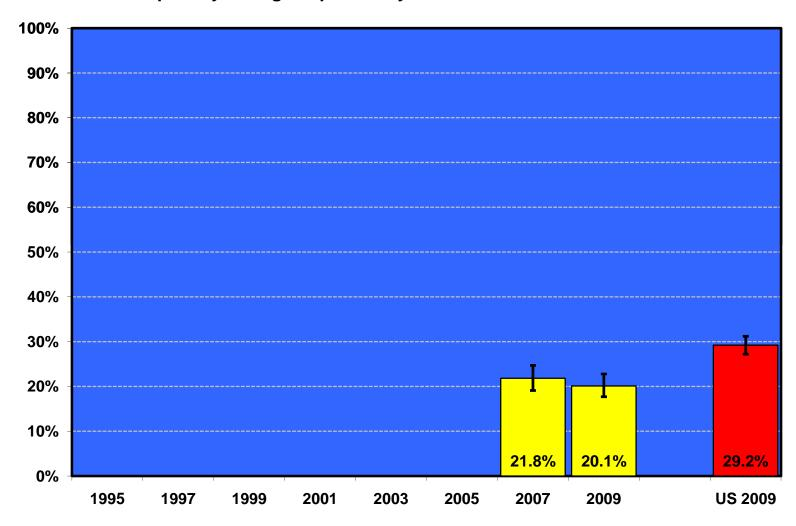


Question: 74 thru 79 Sig. @ 0.05: AK 2009< US 2009



Alaska Statewide High School Survey

Percentage of students who drank a can, bottle, or glass of soda or pop one or more times per day during the past 7 days

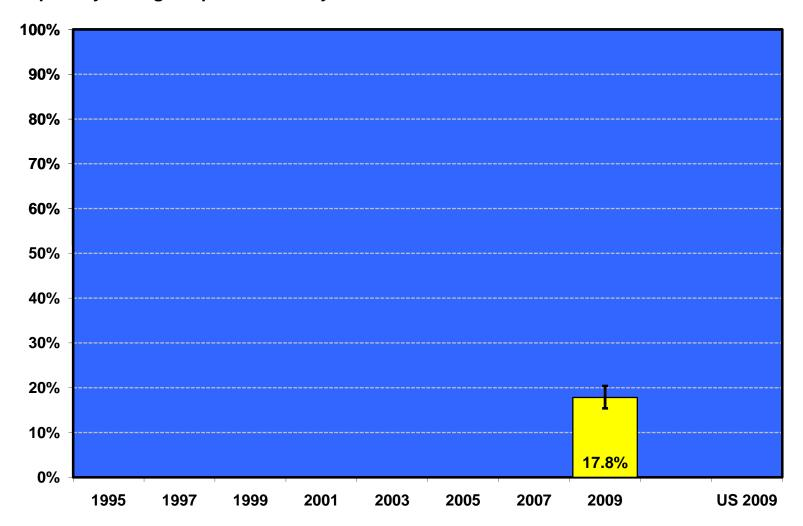


Question: 80 Sig. @ 0.05: AK 2009< US 2009



Alaska Statewide High School Survey

Percentage of students who drank a sugar-sweetened drink one or more times per day during the past seven days

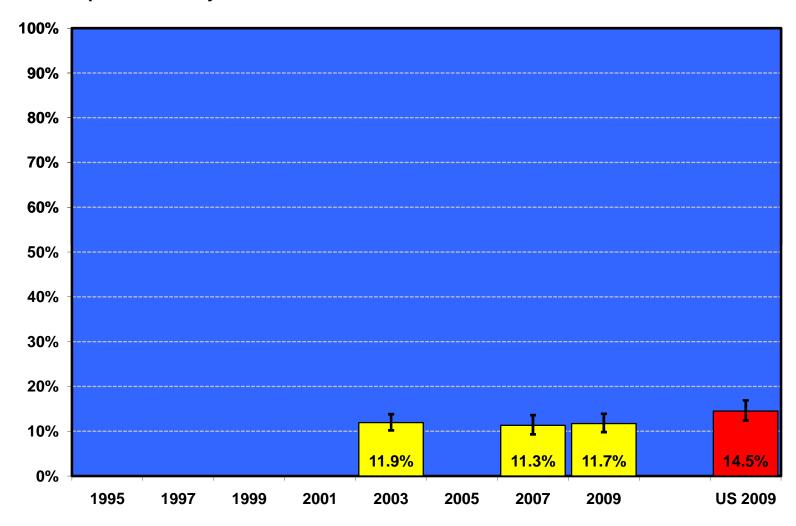


Question:



Alaska Statewide High School Survey

Percentage of students who drank three or more glasses of milk per day during the past seven days

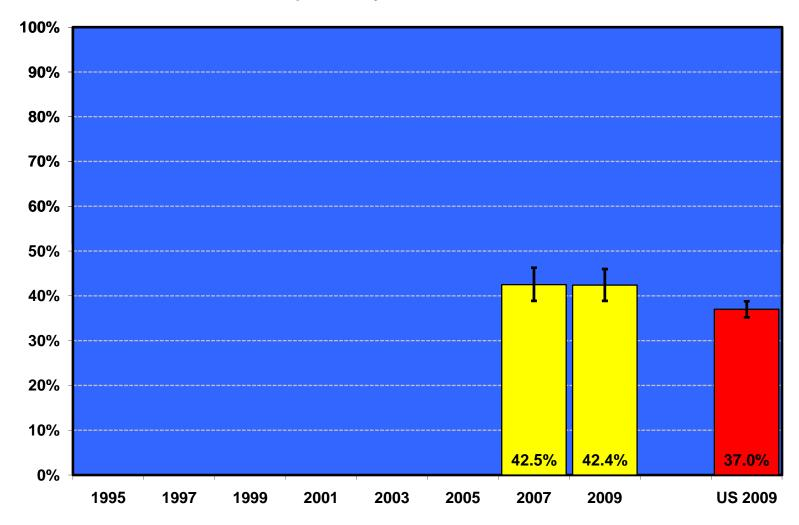


Question: 81 Not Sig. @ 0.05



Alaska Statewide High School Survey

Percentage of students who were physically active for a total of 60 minutes or more on five or more of the past 7 days

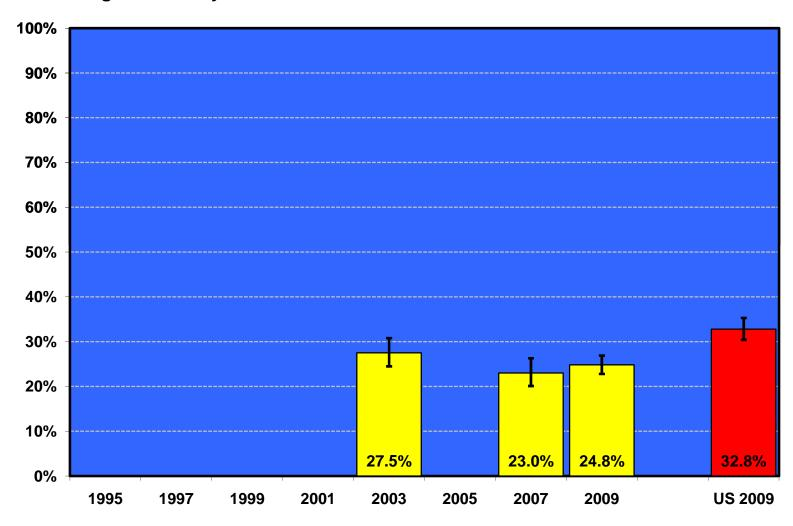


Question: 82 Sig. @ 0.05: AK 2009> US 2009



Alaska Statewide High School Survey

Percentage of students who watched 3 or more hours per day of TV on an average school day

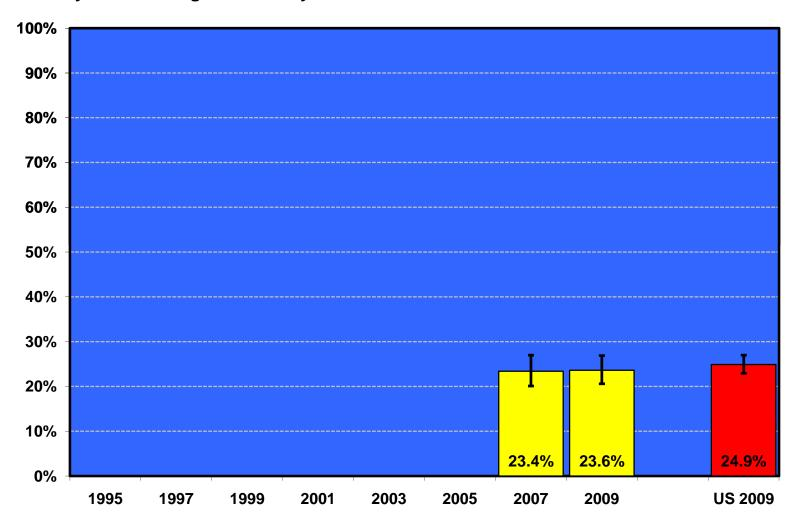


Question: 83 Sig. @ 0.05: AK 2009< US 2009



Alaska Statewide High School Survey

Percentage of students who played video or computer games 3 or more hours per day on an average school day

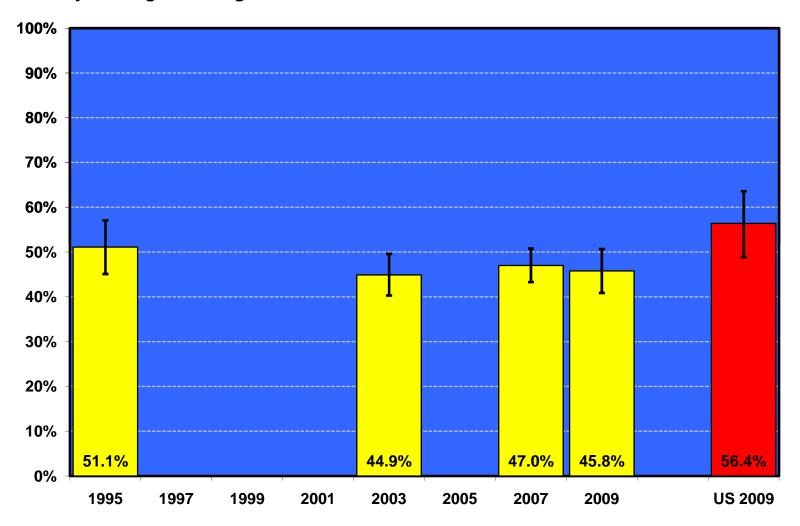


Question: 84 Not Sig. @ 0.05



Alaska Statewide High School Survey

Percentage of students who attended physical education (PE) class one or more days during an average school week

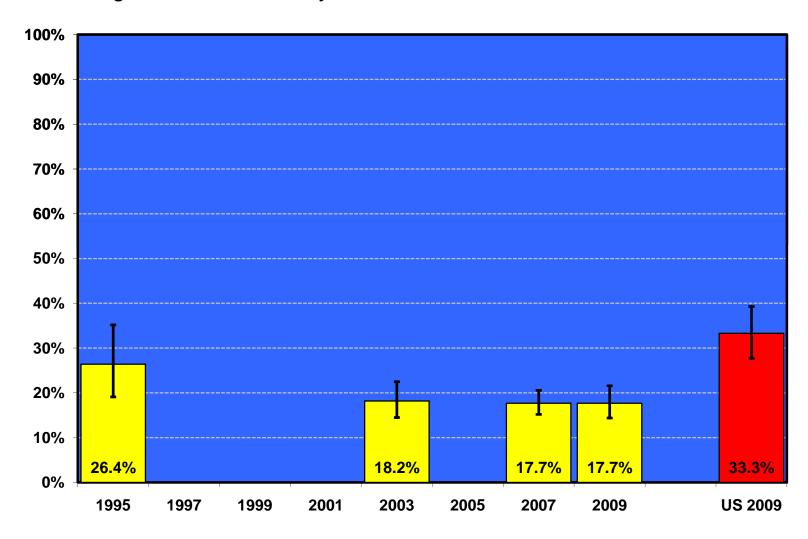


Question: 85 Not Sig. @ 0.05



Alaska Statewide High School Survey

Percentage of students who attended physical education classes daily in an average week when when they were in school

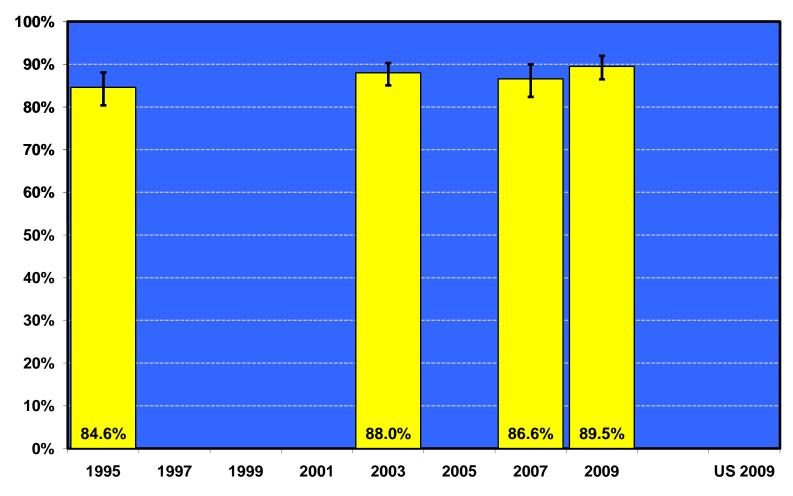


Question: 85 Sig. @ 0.05: AK 2009< US 2009



Alaska Statewide High School Survey

Of students enrolled in physical education (PE) class, the percentage who exercised or played sports more than 20 minutes during an average physical education class

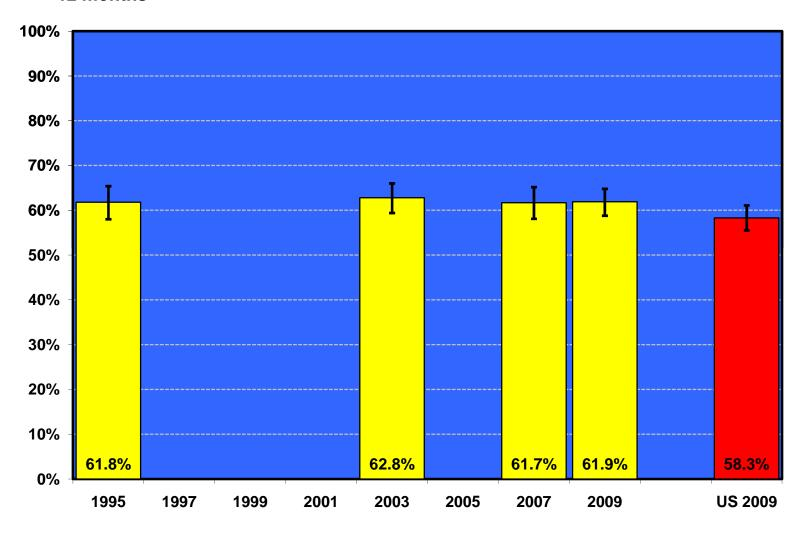


Question: 86 Sig. @ 0.05: AK 2009< US 2009



Alaska Statewide High School Survey

Percentage of students who played on one or more sports teams during the past 12 months

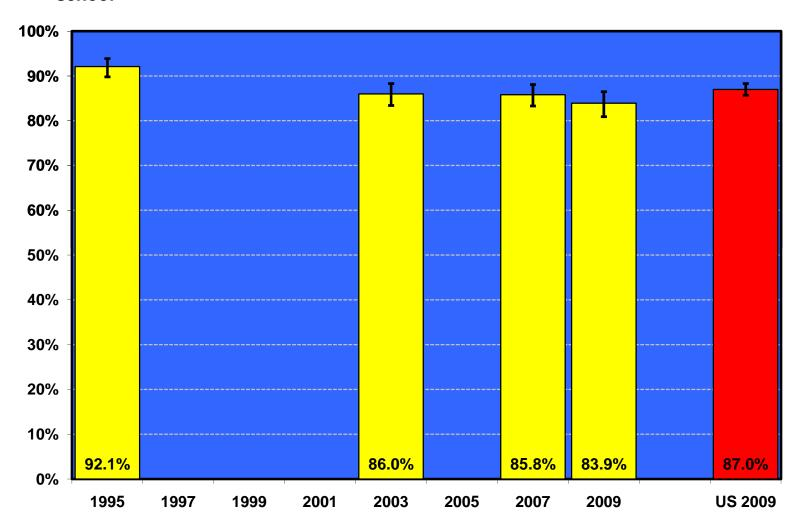


Question: 87 Not Sig. @ 0.05



Alaska Statewide High School Survey

Percentage of students who had ever been taught about AIDS or HIV infection in school

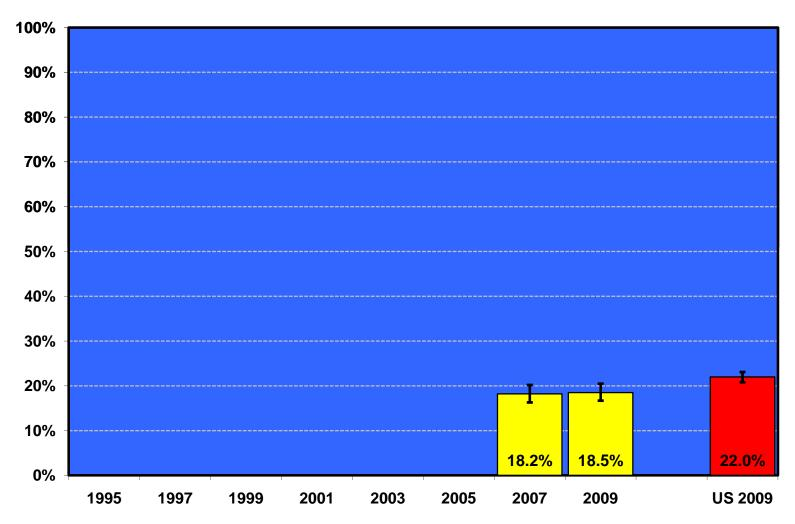


Question: 88 Sig. @ 0.05: 1995>2003, 1995>2007, 1995>2009; AK 2009< US 2007 Missing bars indicate less than 100 respondents in the subgroup.



Alaska Statewide High School Survey

Percentage of students who had ever been told by a doctor or nurse that they had asthma

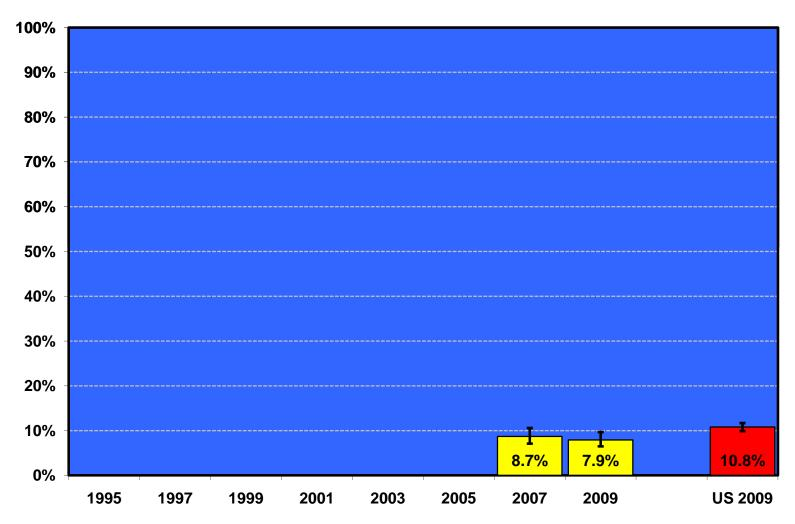


Question: 89 Not Sig. @ 0.05



Alaska Statewide High School Survey

Percentage of students who had been told by a doctor or nurse that they had asthma and still have asthma

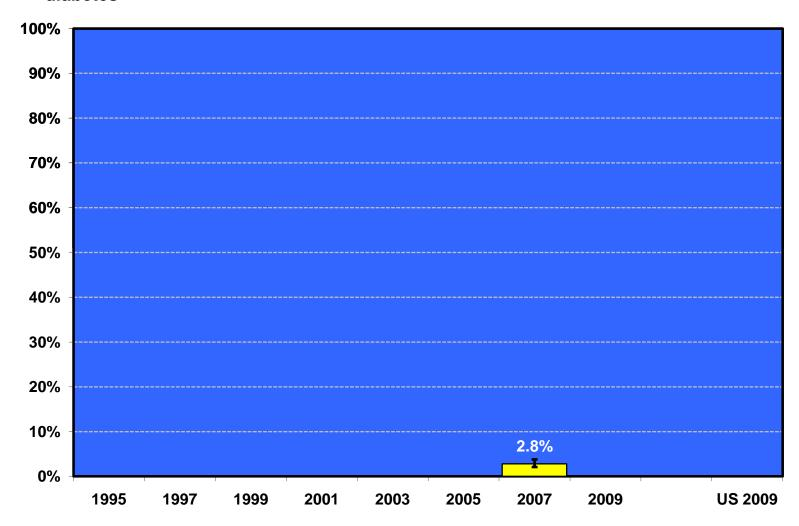


Question: 90 Sig. @ 0.05: AK 2009< US 2009



Alaska Statewide High School Survey

Percentage of students who had ever been told by a doctor or nurse that they had diabetes

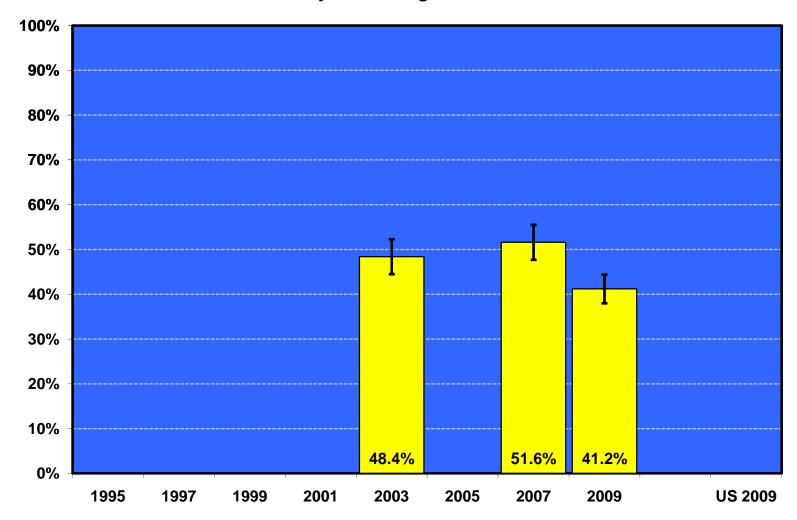


Question: 91 Not Sig. @ 0.05



Alaska Statewide High School Survey

Percentage of students who responded that about every day one of their parents talked with them about what they were doing in school

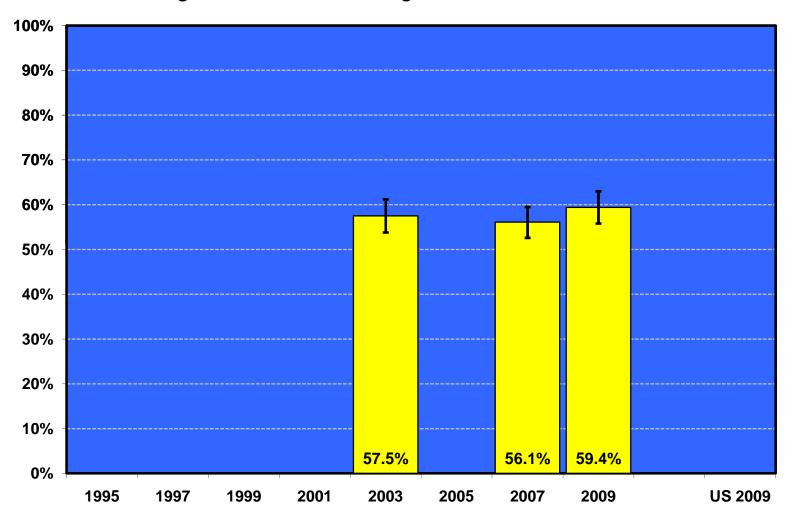


Question: 92 Sig. @ 0.05: 2003>2009, 2007>2009



Alaska Statewide High School Survey

Percentage of students who agree or strongly agree that their teachers really care about them and give them a lot of encouragement

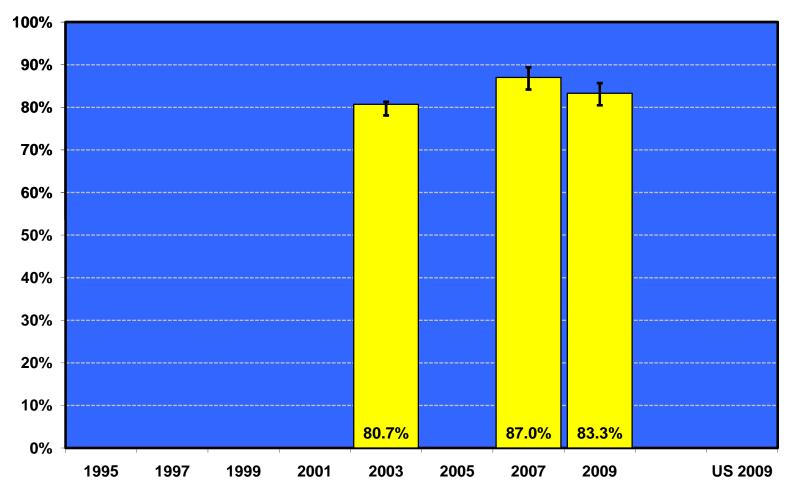


Question: 93 Not Sig. @ 0.05



Alaska Statewide High School Survey

Percentage of students who would feel comfortable seeking help from one or more adults besides their parents if they had an important question affecting their life

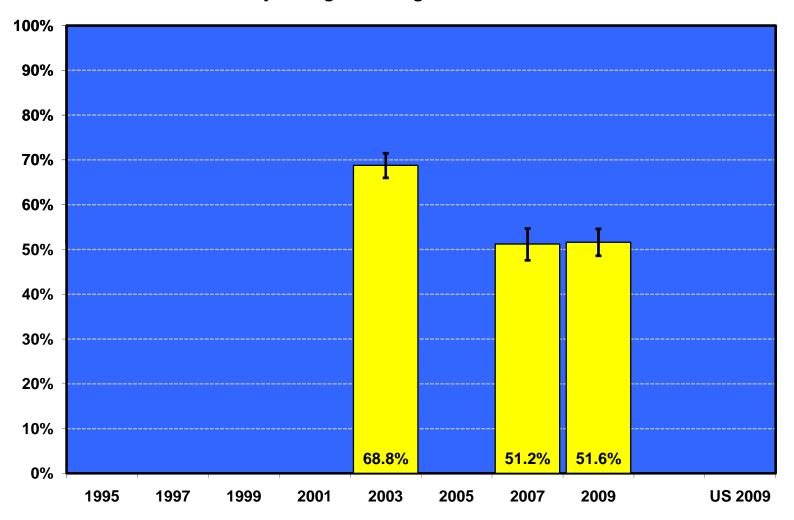


Question: 94 Sig. @ 0.05: 2003<2007



Alaska Statewide High School Survey

Percentage of students who spend one or more hours helping or volunteering at school or in the community during an average week

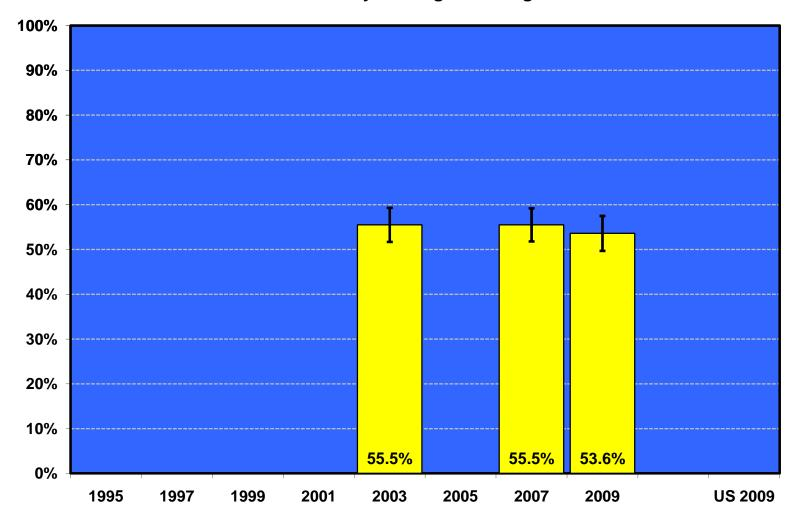


Question: 95 Sig. @ 0.05: 2003>2007, 2003>2009 Missing bars indicate less than 100 respondents in the subgroup.



Alaska Statewide High School Survey

Percentage of students who take part in organized after school, evening, or weekend activities on one or more days during an average week

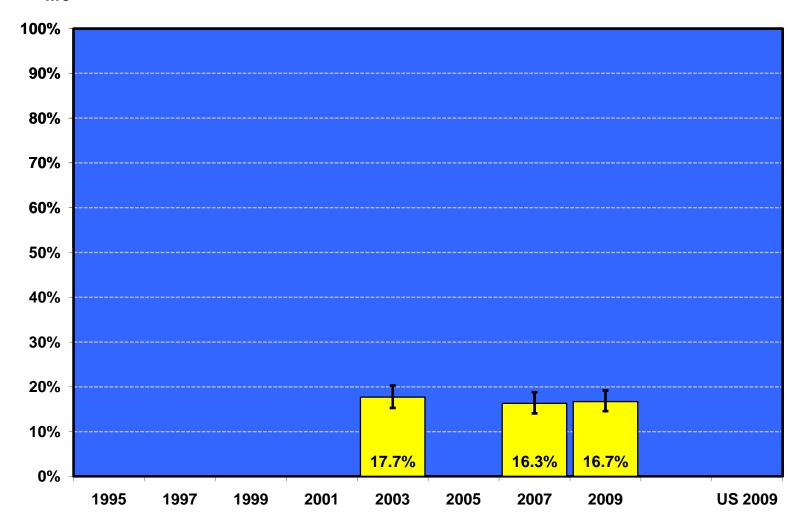


Question: 96 Not Sig. @ 0.05



Alaska Statewide High School Survey

Percentage of students who agree or strongly agree that they feel alone in their life

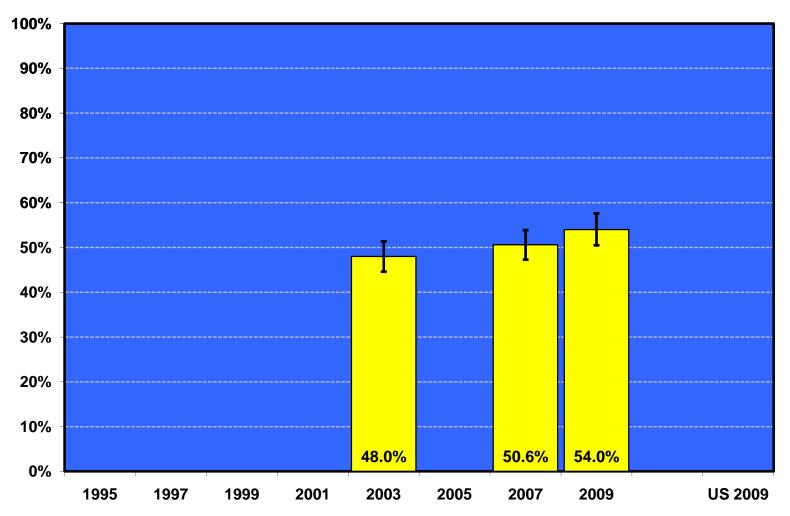


Question: 97 Not Sig. @ 0.05



Alaska Statewide High School Survey

Percentage of students who agree or strongly agree that in their community they feel like they matter to people

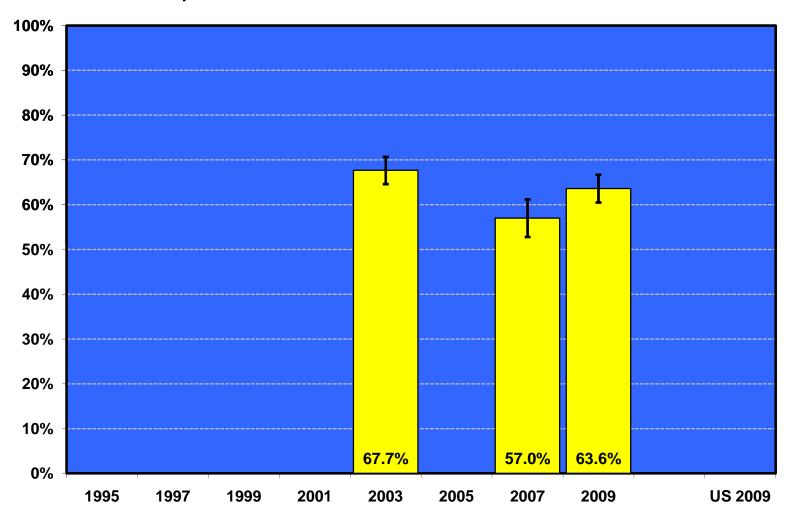


Question: 98 Not Sig. @ 0.05



Alaska Statewide High School Survey

Percentage of students who agree or strongly agree that their school has clear rules and consequences for behavior



Question: 99 Sig. @ 0.05: 2003>2007