March 2025

Total

\$5,452,820,964

table labeled "MX CLMS

amounts for paid Medicald

9/1/2015 to 03/31/2025.

TOTA represents the summed reimbursement

71,211

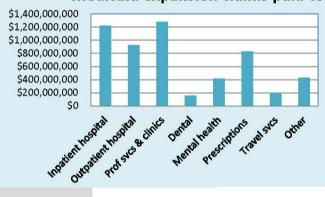
Lives covered by Medicaid expansion

Demographics of Medicaid expansion enrollees

	19-34	35-44	45-54	55-64
Enrollee count	26,735	17,069	12,838	14,569

Male 40,218 Female 30.993 Medicaid expansion began on Sept. 1, 2015 in Alaska.

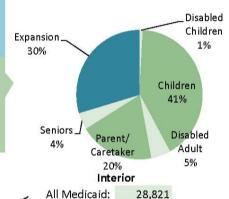




100% federally funded through CY16 and will transition to 90% in 2020 and beyond.

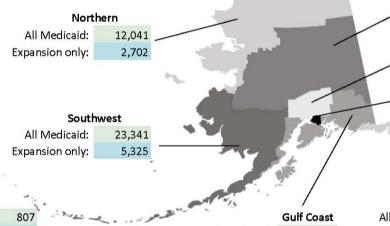
Medicaid provides health benefits to many Alaskans.

All Medicaid enrollees by category



Medicaid enrollees by region

Alaskans across the state benefit from Medicaid.



Expansion only: 8.826 Mat-Su All Medicaid: 38,134 Expansion only: 10.388

Anchorage 86,977 All Medicaid: Expansion only: 27,486

Out of state*

All Medicaid: 268 Expansion only:

*Temporarily absent or in an out of state medical institution.

All Medicaid: 28,893 Expansion only: 8,758

Southeast 21,858 All Medicaid: 7,458 Expansion only:

240,871

Lives covered by all Medicaid

Demographics of all Medicaid enrollees

	18 or less	19-34	35-44	45-54	55-64	65+
Enrollee count	93,987	57,980	34,426	21,344	20,605	12,529
			Male	119.667	Female	121.204

Medicaid in Alaska Dashboard March 2025 Report Month

71,211 Lives covered by Medicaid expansion

Demographics of Medicaid expansion enrollees

Medicaid expansion began on Sept. 1, 2015 in Alaska.

Enrollee count:

Age 19-34: 26,735
Age 35-44: 17,069
Age 45-54: 12,838
Age 55-64: 14,569
Male: 40,218
Female: 30,993

\$5,452,820,964 Medicaid expansion claims paid to date

100% federally funded through CY16 and will transition to 90% in 2020 and beyond

Inpatient hospital: \$1,220,772,171.45
Outpatient hospital: \$925,506,128.66
Prof svcs & clinics: \$1,279,828,531.50

Dental: \$154,292,184.18

Mental Health: \$414,620,258.44
Prescriptions: \$827,189,955.35
Travel svcs: \$202,613,577.75

Other: \$427,998,156.55Total: \$5,452,820,963.88

All Medicaid enrollees by category

Medicaid provides health benefits to many Alaskans.

• Expansion: 30%

• Disabled Children: 1%

Seniors: 4%Children: 41%Adults: 19%

Disabled Adult: 5%

^{*} Note The claims payment table labeled "MX CLMS TOTs" represents the summed reimbursement amounts for paid Medicaid expansion claims from 9/9/2015 to 03/31/2025

Medicaid enrollees by region

Alaskans across the state benefit from Medicaid.

Northern

All Medicaid: 12,041Expansion only: 2,702

Southwest

All Medicaid: 23,341Expansion only: 5,325

Interior

All Medicaid: 28,821Expansion only: 8,826

Mat-Su

All Medicaid: 38,134Expansion only: 10,388

Anchorage

All Medicaid: 86,977Expansion only: 27,486

Gulf Coast

All Medicaid: 28,893Expansion only: 8,758

Southeast

All Medicaid: 21,858Expansion only: 7,458

Out of state *

All Medicaid: 807Expansion only: 268

^{*}Temporarily absent or in an out of state medical institution

240,871 Lives covered by all Medicaid

Demographics of all Medicaid enrollees

Enrollee count:

18 or less: 93,987
Age 19-34: 57,980
Age 35-44: 34,426
Age 45-54: 21,344
Age 55-64: 20,605

65+: 12,529Male: 119,667Female: 121,204