

MEDICAID IN ALASKA

Medicaid enrollees by region

May 2025

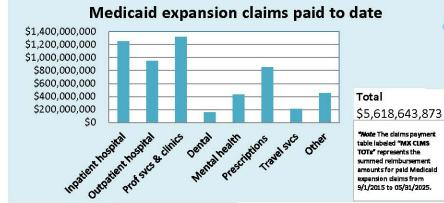
68,114

Lives covered by Medicaid expansion

Demographics of Medicaid expansion enrollees

19-34 35-44 45-54 55-64 Enrollee count 25,111 12,241 14,185 16,577 Male 38,334 Female 29,780

Medicaid expansion began on Sept. 1, 2015 in Alaska.



100% federally funded through CY16 and will transition to 90% in 2020 and beyond.

Medicaid

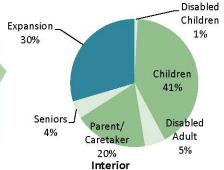
benefits to

provides health

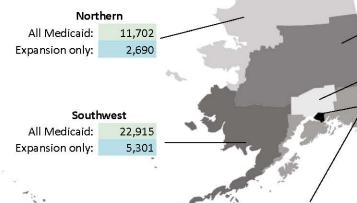
many Alaskans.

*Note The claims payment table labeled "MX CLMS
TOTs" represents the summed reimburseme amounts for paid Medicald expansion daims from 9/1/2015 to 05/31/2025.

All Medicaid enrollees by category



Alaskans across the state benefit from Medicaid.



All Medicaid: 27,445 Expansion only: 8,427 Mat-Su

36,394 All Medicaid: Expansion only: 9,899 **Anchorage** All Medicaid: 83,099

Expansion only: 26,137

Out of state*

All Medicaid: 797 Expansion only: 284

*Temporarily absent or in an out of state medical institution.

Gulf Coast All Medicaid: 27,411 Expansion only: 8,326

Southeast All Medicaid: 20,687 Expansion only: 7,050

230,450

Lives covered by all Medicaid

Demographics of all Medicaid enrollees

	18 or less	19-34	35-44	45-54	55-64	65+
Enrollee count	90,397	53,881	32,933	20,365	20,017	12,857
			Male	114,489	Female	115,961

Medicaid in Alaska Dashboard May 2025 Report Month

68,114 Lives covered by Medicaid expansion

Demographics of Medicaid expansion enrollees

Medicaid expansion began on Sept. 1, 2015 in Alaska.

Enrollee count:

Age 19-34: 25,111
Age 35-44: 16,577
Age 45-54: 12,241
Age 55-64: 14,185
Male: 38,334
Female: 29,780

\$5,618,643,873 Medicaid expansion claims paid to date

100% federally funded through CY16 and will transition to 90% in 2020 and beyond

Inpatient hospital: \$1,253,560,998.41
Outpatient hospital: \$948,138,213.38
Prof svcs & clinics: \$1,320,349,440.20

Dental: \$157,660,820.50

Mental Health: \$429,773,408.00
Prescriptions: \$850,404,393.47
Travel svcs: \$208,143,063.12
Other: \$450,613,535.98

• Total: \$5,618,643,873.06

All Medicaid enrollees by category

Medicaid provides health benefits to many Alaskans.

• Expansion: 30%

• Disabled Children: 1%

Seniors: 4%Children: 41%Adults: 20%

Disabled Adult: 5%

^{*} Note The claims payment table labeled "MX CLMS TOTs" represents the summed reimbursement amounts for paid Medicaid expansion claims from 9/9/2015 to 05/31/2025

Medicaid enrollees by region

Alaskans across the state benefit from Medicaid.

Northern

All Medicaid: 11,702Expansion only: 2,690

Southwest

All Medicaid: 22,915Expansion only: 5,301

Interior

All Medicaid: 27.445Expansion only: 8,427

Mat-Su

All Medicaid: 36,394Expansion only: 9,899

Anchorage

All Medicaid: 83,099Expansion only: 26,137

Gulf Coast

All Medicaid: 27,411Expansion only: 8,326

Southeast

All Medicaid: 20,687Expansion only: 7,050

Out of state *

All Medicaid: 797Expansion only: 284

^{*}Temporarily absent or in an out of state medical institution

230,450 Lives covered by all Medicaid

Demographics of all Medicaid enrollees

Enrollee count:

18 or less: 90,397
Age 19-34: 53,881
Age 35-44: 32,933
Age 45-54: 20,365
Age 55-64: 20,017

65+: 12,857Male: 114,489Female: 115,961